### Design Review & Historic Preservation Board Agenda June 24, 2021

### HISTORIC PRESERVATION DISCUSSION

### **RESIDENTIAL APPLICATION FOR REVIEW**

### • 22 San Rafael Drive

The Applicant is requesting design review for the addition of a solarium. The addition will be 491 square feet and located on the east side of the home.

### • 33 Split Rock Road

The Applicant is requesting design review for the second story addition. The approximately 550 square foot addition will be located above the existing garage and will be utilized as a studio.

### **RESIDENTIAL APPLICATION FOR REVIEW - NEW**

### • 9 Black Wood Circle

The Applicant is requesting design review for the construction of a one story single family home. The home will be approximately 2013 square feet and will be located in the Wilshire Hills Subdivision.

### • 33 Escena Rise

The Applicant is requesting design review for the construction of a one story single family home. The home will be approximately 2327 square feet and located in the Wilshire Hills Subdivision.

### • 19 & 21 Skylight Trail

The Applicant is requesting design review for the proposed construction of a new town home dwelling. The proposed building will consist of 2 attached single family dwellings sharing a common wall. Lot 42 (19 Skylight Trail) will be approximately 1852 sq. ft. and Lot 41 (21 Skylight Trail) will be 2000 sq. ft. The town homes will be located in the new Alpine Ridge Subdivision.

### • 27 & 29 Skylight Trail

The Applicant is requesting design review for the proposed construction of a new town home dwelling. The proposed building will consist of 2 attached single family dwellings sharing a common wall. Lot 38 (27 Skylight Trail) will be approximately 1987 sq. ft. and Lot 37 (29 Skylight Trail) will be 2000 sq. ft. The town homes will be located in the new Alpine Ridge Subdivision.

### • 519 Allens Creek Road

The Applicant is requesting design review for the addition to Allendale Columbia School. The addition will be approximately 2080 square feet and will be utilized as a class room and childcare room.

### COMMERCIAL APPLICATION FOR REVIEW

### • 806 Linden Avenue

The Applicant has requested design review for the addition of two business identification signs. The building sign will be approximately 99 square feet and the sign at the road will be 8 square feet. Both signs meet zoning and will identify the business "John Betlem Heating & Cooling Inc."

DRHPB Meeting Agenda June 24, 2021 Page 2 of 2

How to view the meeting:

1. Zoom

In your web browser go to: https://townofpittsford.zoom.us/j/83889157910?pwd=WEZCTDV6NFd6QjZmbjcrWm12RjhOZz09

You will be connected to the meeting.

- 2. Telephone
  - You can access the meeting by phone. Use any of the phone numbers below, then enter the meeting ID when prompted. The Meeting ID is **838 8915 7910**.
  - No password is necessary.

(929) 205-6099	(312) 626-6799
(253) 215-8782	(301) 715-8592
(346) 248-7799	(669) 900-6833

We are pleased to offer Zoom Automated Transcription captions for our Town Board and volunteer board meetings held via Zoom. Because this service automatically creates machine generated transcriptions, users should be aware that wording inaccuracies may occur.

### Design Review and Historic Preservation Board Minutes June 10, 2021

### PRESENT

Dirk Schneider, Dave Wigg, Paul Whitbeck, John Mitchell, Kathleen Cristman, Bonnie Salem

### ALSO PRESENT

Kevin Beckford, Town Board liaison; Robert Koegel, Town Attorney; Allen Reitz, Assistant Building Inspector; Susan Donnelly, Secretary to the Board

### ABSENT

John Mitchell, Leticia Fornataro

Proceedings of a regular meeting of the Pittsford Design Review and Historic Preservation Board were held on Thursday, June 10 at 6:00 P.M. local time. The meeting took place with Board members and applicants participating remotely using Zoom.

Dirk Schneider, Chairman opened the meeting at 6:00 pm.

### HISTORIC PRESERVATION DISCUSSION

It was reported that the banners are now up in the historic district. The Board discussed that a mention in the Town E-News is appropriate to announce their installation. Dirk and Bonnie will put together an email to send to Spencer Bernard, Chief of Staff, to arrange this.

Kevin Beckford announced that the Town Board gave approval for the funding for a historic marker for the East Street Burying Ground. Bonnie Salem will look into ordering.

### **RESIDENTIAL APPLICATION FOR REVIEW - RETURNING**

### • 14 Laureldale Drive

The Applicant is returning to request design review for the addition of a porch. The porch will be approximately 232 square feet and will be located on the front of the home. The project will also include changing the garage doors to one door and the addition of a new window.

Steve LaFrance was present to discuss the application with the Board.

He discussed the changes that have been made to the previous design. The bay window has been changed to a rectangular window with brackets underneath covered with a shed roof. The style of garage door has been chosen to represent two separate doors. The whole house will be resided. The shutters will be removed and wider trim will be installed around all windows. Stone returns and arts and crafts mullion style on the windows were discussed.

Kathleen Cristman moved to accept the application as submitted with the recommendation that the mullions pattern have no grills in the lower pane of the windows and the condition that a stone return from the front elevation be added.

Dave Wigg seconded.

All Ayes.

### **RESIDENTIAL APPLICATION FOR REVIEW**

#### • 7 Settlers Green

The Applicant is requesting design review for the addition. The addition will be approximately 156 square feet and will be located to the rear of the home.

There was no representative present

The Board reviewed the application in the absence of the Applicant.

David Wigg moved to accept the application as submitted with the condition that all eave and gable details match those on the existing on the home.

Kathleen Cristman seconded.

All Ayes.

### • 10 Split Rock Road

The Applicant is requesting design review for the addition of a screened porch. The porch will be approximately 320 square feet and will be located to the rear of the home.

The homeowners, Matt and Kerry Manning, were present. The contractor, Larry Lazzarro, was available by phone.

The Board had several questions about the project. They did not feel that the drawings provided enough information to make a decision. It was recommended the applicant return with more detailed information on the railings, dimensions, venting and how it would sit on the property.

The decision was made to hold this application open.

### • 111 Overbrook Road

The Applicant is requesting design review for two additions. There will be an addition to the front of the home to expand the dining room and kitchen. The will also be an addition to the rear of the home for an owners suite, mudroom and laundry room. The Applicant has received a variance from the Zoning Board for the side setback.

Roger Langer of Greater Living Architecture was present.

The Board discussed their concerns regarding the many different styles of design on the front elevation. They felt there was a clash of textures between the bonnet style front door porch, the high bay window design and the lines on the garage door. It was noted that the west elevation is in needed of some fenestration for architectural interest.

The decision was made to hold this application open to allow the architect to consult with his client.

### • 145 Long Meadow Circle

The Applicant is requesting design review for the construction of a shed. The shed will be approximately 352 square feet. The applicant was approved by the Zoning Board for an oversized accessory structure, over allowed height and forward of the rear wall of the home.

The homeowner, Michael Fliss, was present.

Mr. Fliss discussed the accessory structure. A color has not yet been chosen but it will be black or white. A standing seam metal roof will match the house and garage. The gable will face the street.

The Board expressed that the cupola was not a necessary element because there is already one on the garage. In addition, the recommendation was made that the accessory structure should be the same color as the garage to make the new structure more subservient to the former.

Dirk Schneider moved to accept the application as submitted with the recommendation that the color of the structure match the garage and that the cupola be removed from the design of the accessory structure.

Paul Whitbeck seconded.

Schneider, Whitbeck, Wigg – Aye Cristman, Salem – Nay

The motion failed to pass.

Bonnie Salem moved to approve the application as submitted with the condition that the cupola be removed and the recommendation that the color of the accessory structure match the garage.

Kathleen Cristman seconded.

All Ayes.

### **RESIDENTIAL APPLICATION FOR REVIEW - NEW**

#### • 48 Nature View

The Applicant is requesting design review for the construction of a two story single family home. The home will have approximately 1440 square feet on the first floor and approximately 1354 square feet on the second floor. This home will be located in the Country Pointe Subdivision.

The homeowners Anam and Fahad Ashfaque and John Graziose from Gerber Homes were present.

The Board discussed their concern about the lack of stone returns from the front elevation. Corner stone fenestration was discussed as an option. It was also recommended that that some shutters on the front elevation are unnecessary.

David Wigg moved to accept the application as submitted with the suggestion that the shutters below the center gable be optional and the condition that cornerstone detailing be included on five corners returned to the corner or full height.

Bonnie Salem seconded.

All Ayes.

• 37 Coventry Ridge

The Applicant is requesting design review for the construction of a two story single family home. The home will be approximately 2810 square feet of living space. The home will be located in the Coventry Ridge Subdivision.

Steve Maynard of Spall Homes was present.

The design of vertical board and batten accents with horizontal clapboard siding and black window trim with standing seam porch roof was discussed. The front door will be five glass panels.

The Board commented on the use of several textures and the lack of fenestration on the left side elevation.

Bonnie Salem moved to accept the application as submitted with the condition that a window be added to the garage on the left side elevation.

Kathleen Cristman seconded.

All Ayes.

### COMMERCIAL APPLICATION FOR REVIEW

#### 3280 Monroe Avenue

The Applicant is returning to request design review for the exterior alteration and renovation to the existing McDonald's Restaurant. The project consists of alterations to the facade, the roof and the color of the building.

Andrew Gartley and Randy Bebout were present to present this application to the Board. They discussed the effort to update the current McDonalds restaurant exterior maintaining current branding while respecting the municipalities standards for design.

This approval is for the exterior only not signage.

Paul Whitbeck moved to accept the application as submitted.

David Wigg seconded.

All Ayes.

### CERTIFICATE OF APPROPRIATENESS

#### • 117 East Street

The Applicant is requesting a Certificate of Appropriateness, pursuant to Code Section 185-196, for a porch addition. This property is zoned (AG) Agricultural and is designated historic.

The applicant was not present. This hearing remains open.

### • 18 Golf Avenue

The Applicant is requesting a Certificate of Appropriateness, pursuant to Code Section 185-196, for the construction of an oversized accessory structure on the property of a designated historic home.

Chairman Dirk Schneider opened the public hearing for 18 Golf Avenue.

The homeowner, John Flannery, was present.

Mr. Flannery described his vision of the accessory structure as Colonial style with post and beam flavor to provide additional storage and dance studio space for his family. He indicated he has consulted with Bob Corby on the design. Mr. Flannery stated that Mr. Corby felt this type of design is appropriate.

The Board discussed their questions on the height, scale and massing of the structure. They indicated that architectural drawings with elevations and a grading plan of the property would be helpful. They discussed concerns of height in relation to the main structure and felt that more details are needed relating to the quality of the design and materials of the structure.

Dirk Schneider called for public comment.

Susan Donnelly, Secretary to the Board, read letters of concern received by the Town into the record from Fran and Herb Kramer of 17 Golf Avenue and Rita Pernaselli of 13 Golf Avenue.

There was no further public comment.

The Board then held further discussion on the application. It was determined that at this time there is not enough information to make recommendations to the Zoning Board of Appeals for any required variances.

A decision was made to hold the public hearing open.

### • 810 Allens Creek Road

The Applicant is requesting a Certificate of Appropriateness, pursuant to Code Section 185-196, for an addition and exterior changes to a designated historic home as well as the construction of an oversized accessory structure on the property of said home.

Dirk Schneider opened the public hearing.

The applicant Kim Bailey and Trip Pierson were present.

The Board reviewed the design. They indicated they appreciated the applicant's effort to decrease the massing of the garage with the step back of the garage man door.

The Board questioned the different size dormers on the garage and reiterated that the addition of dormers to the original structure are not appropriate. Trip Pierson agreed with the comments on the garage dormers.

The Board indicated they would need further information on the detailing and the materials in order to make an approval and recommendations on height and size to the Zoning Board of Appeals.

There was no public comment.

This public hearing remains open.

### OTHER – REVIEW OF 5/27/2021 MINUTES

Kathleen Cristman moved to accept the minutes of May 27, 2021 as written.

Bonnie Salem seconded.

All Ayes.


### ADJOURNMENT

Dirk Schneider moved to close the meeting at 10:05 pm.

All Ayes.

Respectfully submitted,

Susan Donnelly Secretary to the Design Review and Historic Preservation Board



# **Town of Pittsford**

Department of Public Works 11 South Main Street Pittsford, New York 14534

Permit # B21-000127

Phone: 585-248-6250 FAX: 585-248-6262

# DESIGN REVIEW AND HISTORIC PRESERVATION BOARD REFERRAL OF APPLICATION

Property Address: 22 San Rafael Drive ROCHESTER, NY 14618 Tax ID Number: 151.06-1-25 Zoning District: RN Residential Neighborhood Owner: Eichel, Louis Applicant: Hamilton Stern

### **Application Type:**

- Residential Design Review §185-205 (B)
- Commercial Design Review
- §185-205 (B) Signage
- §185-205 (C)
- Certificate of Áppropriateness §185-197
- Landmark Designation
- §185-195 (2)
- Informal Review

- Build to Line Adjustment §185-17 (B) (2)
- Building Height Above 30 Feet §185-17 (M)
- Corner Lot Orientation
- §185-17 (K) (3)
- Flag Lot Building Line Location §185-17 (L) (1) (c)
- Undeveloped Flag Lot Requirements
- §185-17 (L) (2)


**Project Description:** Applicant is requesting design review for the addition of a solarium. The addition will be 491 square feet and located on the east side of the home.

Meeting Date: June 24, 2021




# **RN** Residential Neighborhood Zoning





Town of Pittsford GIS

The information depicted on this map is representational and should be used for general reference purposes only. No warranties, expressed or implied, are provided for the data or its use or interpretation.



# **GENERAL NOTES:**

- 1. THESE PLANS HAVE BEEN PREPARED TO THE BEST OF THE ARCHITECT'S KNOWLEDGE, BELIEF, AND PROFESSIONAL JUDGMENT IN ACCORDANCE WITH THE INTERNATIONAL RESIDENTIAL CODE (2020 IRC) AND ENERGY CONSERVATION CODE REQUIREMENTS. THE CONTRACTOR SHALL BE RESPONSIBLE FOR ADAPTING THESE PLANS, IF REQUIRED, TO SUIT THE NEEDS OF THE BUILDING ON THE SITE. PROVIDED THAT THE ALTERATIONS DO NOT VIOLATE THE CODE OR ALTER THE STRUCTURAL INTEGRITY OF THE BUILDING.
- 2. THE CONTRACTOR SHALL BE RESPONSIBLE FOR COMPLIANCE WITH ALL APPLICABLE BUILDING/ELECTRICAL/MECHANICAL/SANITARY AND ENERGY CODES; STATE OR LOCAL. THE CONTRACTOR SHALL BE RESPONSIBLE FOR COMPLIANCE WITH THE ENERGY CONSERVATION CODE FOR ALL HVAC EQUIPMENT, HVAC CONTROLS, WATER HEATING EQUIPMENT, PIPE AND DUCT INSULATION, AND FLUORESCENT LAMPS AND BALLASTS.
- 3. THE CONTRACTOR SHALL BE RESPONSIBLE SO THAT BRANDS OF WINDOWS AND DOORS INSTALLED MEET THE NEW YORK STATE ENERGY CONSERVATION CODE REQUIREMENTS. WINDOWS AND / OR DOORS SHOWN ARE INDICATED FOR SIZING ONLY.
- 4. ALL FOOTINGS SHALL REST ON UNDISTURBED VIRGIN SOIL. THE FOOTING/FOUNDATION DESIGN ASSUMES MINIMUM SOIL BEARING PRESSURE TO BE 2000 PSF. CONTRACTOR SHALL BE RESPONSIBLE FOR ALL SUBGRADE CONDITIONS. IF REQUIRED, THE OWNER AND / OR CONTRACTOR SHALL BE RESPONSIBLE FOR HIRING A SOILS ENGINEER TO VERIFY SUBGRADE CONDITIONS AND SUBSTANTIATE ACTUAL BEARING CAPACITY.
- 5. BACKFILL MATERIALS SHALL BE NATIVE SOIL. FOR FILL UNDER THE GARAGE FLOOR OR BASEMENT FLOOR, PROVIDE SAND/ GRAVEL FILL FOR COMPACTION AS NEEDED
- 6. MINIMUM CONCRETE COMPRESSIVE STRENGTH: 2500 PSI FOOTINGS 2500 PSI FLOOR SLABS 3500 PSI PORCH 3500 PSI GARAGE

EXTERIOR DECKS

- 7. CONCRETE BLOCK SHALL CONFORM TO ASTM C90 N-1, WALL REINFORCING ASTM A82. ALL MORTAR SHALL CONFORM TO ASTM C270, TYPE S - I PART PORTLAND CEMENT, I/4 PART LIME, 3 PARTS SAND.
- 8. STRUCTURAL STEEL SHALL CONFORM TO ASTM A36. SHOP-PRIME PAINT TT-P-20, TT-P-3IC, TT-P-8G. FABRICATION AND INSTALLATION PER THE LATEST EDITION OF THE AISC MANUAL AND SPECIFICATIONS.
- 9. MINIMUM FIBER STRESS IN BENDING (FB) FOR ALL FRAMING LUMBER TO BE 1150 PSI #2 HEM-FIR OR BETTER. PROVIDE DOUBLE FRAMING MEMBERS UNDER PARTITIONS RUNNING IN SAME DIRECTION.
- 10. CONTRACTOR SHALL PAY STRICT ADHERENCE TO MICROLAM MANUFACTURER'S WRITTEN DIRECTIONS FOR CUTTING, DRILLING, NOTCHING, JOINING AND GENERAL INSTALLATION OF THEIR PRODUCTS.
- II. WOOD TRUSSES SHALL BE DESIGNED BY MANUFACTURER. SUPPLIER SHALL BE RESPONSIBLE FOR INSTALLATION DETAILS AND REQUIRED BRIDGING/BRACING.
- 12. PLYMOOD SHALL CONFORM TO U.S. PRODUCT STANDARD PS I, THICKNESS AS SHOWN, APA RATED SHEATHING EXP-I. NAILING AND SPACING PER APA RECOMMENDATIONS FOR LOCATIONS INTENDED.
- 3. ALL WOOD IN CONTACT WITH CONCRETE OR MASONRY SHALL BE FULLY WOOD PRESERVATIVE-TREATED WITH OSMOSALTS OR WOLMAN SALTS.
- 14. ALL OPENINGS IN THE BUILDING ENVELOPE (DOORS, WINDOWS, UTILITIES) SHALL BE CAULKED, WEATHER-STRIPPED, OR OTHERWISE SEALED. CORROSION RESISTIVE FLASHING SHALL BE PROVIDED AT THE LOCATIONS ON THE EXTERIOR WALL ENVELOPE PER R 703.8 OF THE
- RESIDENTIAL CODE OF NEW YORK (2020)
- 15. CONTRACTOR SHALL VERIFY ALL NOTES AND DIMENSIONS PRIOR TO CONSTRUCTION. THESE DRAWINGS ARE NOT TO BE SCALED - USE DIMENSIONS GIVEN.
- 16. CONTRACTOR SHALL BE RESPONSIBLE FOR ALL CONSTRUCTION MEANS, METHODS, TECHNIQUES, SEQUENCES AND SAFETY PRECAUTIONS IN CONNECTION WITH THE WORK
- 17. THESE DRAWINGS HAVE BEEN PREPARED FOR STRUCTURAL INTENT ONLY. ELECTRICAL, MECHANICAL AND OTHER BUILDING SYSTEMS, AS REQUIRED ARE TO BE DESIGNED BY OTHERS.
- THE FOLLOWING DESIGN LOADS HAVE BEEN USED IN THE STRUCTURES DESIGN IN ACCORDANCE WITH THE PRINTED SPAN TABLES IN THE RESIDENTIAL CODE OF NEW YORK STATE (2020).
   FLOOR LOADS (LIVING AREAS-IST FLOOR) SLEEPING AREAS (2ND FLOOR)
   40 PSF 30 PSF
- 9. ALL WORK, MATERIALS, METHODS, EQUIPMENT, ETC. SHALL BE IN STRICT ACCORDANCE WITH THE CONTRACT DOCUMENTS. ALL MATERIALS SHALL BE NEW, UNLESS NOTED OTHERWISE.

40 PSF

- 20. WORK SEQUENCE AND SCHEDULE SHALL BE MUTUALLY AGREED UPON BY BOTH THE OWNER AND THE CONTRACTOR.
- 21. IT IS ASSUMED THAT THE SUBSURFACE CONDITIONS WILL BE EARTH OR SOIL. IF BEDROCK IS
- 21. ENCOUNTERED, REMOVAL WILL BE CONSIDERED AN ADDITION TO CONTRACT.
  22. ANY DEMOLITION WORK SHALL BE DONE CAREFULLY. ALL DISTURBED SURFACES TO BE REPAIRED APPROPRIATELY. ALL SALVAGEABLE ITEMS SHALL BE TURNED OVER TO THE OWNER.
- 23. EXAMINATION OF THE SITE SHOULD BE MADE BY ALL CONTRACTORS CONCERNED TO FULLY CONSIDER ALL SITE CONDITIONS WHICH MAY HAVE A BEARING ON THE WORK OF THE ENTIRE PROJECT. SUBMISSION OF A BID IS PRESUMPTIVE EVIDENCE THAT THE BIDDER IS CONVERSANT WITH LOCAL JURISDICTIONS AND HAS MADE DUE ALLOWANCES IN HIS BID FOR ALL CONTINGENCIES. THE OWNER RESERVES THE RIGHT TO REJECT ANY OR ALL BIDS.
- 24. IT IS THE RESPONSIBILITY OF THE CONTRACTOR TO NOTIFY THE ARCHITECT IN CASE OF ANY OR ALL DEVIATIONS FROM THESE DRAWINGS. THE ARCHITECT SHALL BE HELD HARMLESS AS A RESULT OF ANY UNAUTHORIZED CHANGES TO THESE PLANS. ADDITIONAL FEES MAY OCCUR FOR "AS BUILT" DOCUMENTATION DUE TO CIRCUMSTANCES BEYOND THE ARCHITECT'S CONTROL, OR OWNER / CONTRACTOR CHANGES TO THESE DRAWINGS
- 25. THE CONTRACTOR SHALL OBTAIN AND PAY FOR ALL PERMITS AND APPROVALS REQUIRED BY THE LOCAL ZONING AND BUILDING DEPARTMENTS AND ANY OTHER GOVERNMENTAL AGENCY HAVING JURISDICTION OVER THE WORK. ALL APPLICABLE REGULATIONS SHALL BE ADHERED TO AND CARRIED OUT BY ALL INDIVIDUALS UNDER THIS CONTRACT.
- 26. THE CONTRACTOR SHALL FURNISH A CERTIFICATE OF INSURANCE INDICATING THE TYPE AND AMOUNTS OF COVERAGE AS REQUIRED BY NEW YORK STATE AND THE LOCAL MUNICIPALITY.
- 27. THE CONTRACTOR SHALL REMOVE ALL RUBBISH AND LEAVE THE COMPLETED PROJECT IN A CLEAN STATE, SATISFACTORY TO THE OWNER.
- 28. THE CONTRACTOR SHALL GUARANTEE HIS WORK AND HIS SUBCONTRACTOR'S WORK AGAINST FAULTY MATERIALS AND WORKMANSHIP IN ACCORDANCE WITH NEW YORK STATE GENERAL BUSINESS LAW.
- 29. ONLY COPIES FROM THE ORIGINALS OF THESE DRAWINGS MARKED WITH AN ORIGINAL OF THE ARCHITECT'S EMBOSSED SEAL SHALL BE CONSIDERED TO BE VALID TRUE COPIES.
- 30. BUILDING IS CLASSIFIED AS A ONE FAMILY DWELLING
- 31. SMOKE-DETECTING ALARM DEVICES SHALL BE INSTALLED IN COMPLIANCE WITH SECTION R313.1 OF THE RESIDENTIAL CODE OF NEW YORK STATE (2020) CARBON MONOXIDE ALARM DEVICES SHALL BE INSTALLED IN COMPLIANCE WITH SECTION R313.4 OF THE RESIDENTIAL CODE OF NEW YORK STATE (2020)
- 32. PROVIDE A MIN. 3/4 HR. FIRE SEPARATION PER SECTION R309.2 OF THE RESIDENTIAL CODE OF NEW YORK STATE (2020) ALL WALLS AND FLOORS DEMISING RESIDENCE FROM AN ATTACHED GARAGE
- 33. ALL MATERIALS USED IN THIS PROJECT SHALL BE NON-ASBESTOS AND NON-LEAD CONTAINING.

# **ADDITION TO EICHEL RESIDENCE**

# 22 SAN RAFAEL DRIVE

HAMILTON/ STERN, BUILDER

# **DRAWING INDEX**

1	TITLE PAGE
2	F/L ELEVATIONS - EXISTING
3	<b>R/R ELEVATIONS - EXISTING</b>
4	<b>1ST FLR PLAN - EXISTING</b>
5	<b>F/L ELEVATIONS - PROPOSED</b>
6	<b>REAR ELEVATION - PROPOSED</b>
7	<b>BSMT/FOUND PLAN - PROPOSED</b>
8	<b>1ST FLOOR PLAN - PROPOSED</b>
9	<b>ROOF PLAN - PROPOSED</b>
10	<b>BUILDING SECTIONS</b>
11	WALL SECTION

# **ENERGY COMPLIANCE DETAILS & PATH**

MEETS OR EXCEEDS PRESCRIPTIVE REQUIREMENTS PER INTERNATIONAL RESIDENTIAL CODE (2020 IRC) CLIMATE ZONE - 5

COMPONENT	REQUIRED	PROVIDED	
I. FENESTRATION U-FACTOR	.32	.30	
2. CEILING R-FACTOR	49	49	
3. IST & 2ND FLOOR WOOD FRAMED WALL R-VALUE	20 OR 13+5	HIGH DENSITY 21 21/BAND JSTS	
4. BASEMENT CONCRETE WALL R-VALUE	15 CONTINUOUS OR 19 CAVITY FULL HEIGHT	R-15 CONTINUOUS FULL HEIGHT	
5. FLOOR R-VALUE	30	N/A	
6. SLAB R-VALUE & DEPTH	R-10 @ 24" DEEP	N/A	

# 2020 INTERNATIONAL ENERGY CONSERVATION CODE (IECC) COMPLIANCE PATH

- I. A MINIMUM OF 75% OF THE LAMPS IN PERMANENTLY INSTALLED LIGHTING FIXTURES SHALL BE HIGH-EFFICIENCY LAMPS PER SECTION 1104.1
- 2. RECESSED LUMINARIES INSTALLED IN THE BUILDING THERMAL ENVELOPE SHALL BE SEALED WITH A GASKET OR CAULK BETWEEN THE HOUSING AND THE INTERIOR WALL OR CEILING COVERING TO LIMIT AIR LEAKAGE BETWEEN CONDITIONED AND UNCONDITIONED SPACES. PER SECTION 1102.4.5
- 3. CONTRACTOR TO PROVIDE A PROGRAMMABLE THERMOSTAT TO CONTROL THE HVAC SYSTEM PER SECTION 1103.1.1
- 4. ALL CIRCULATING SERVICE HOT WATER PIPING SHALL BE INSULATED TO AT LEAST R-2. CIRCULATION HOT WATER SYSTEMS SHALL INCULDE AN AUTOMATIC OR READILY ACCESSIBLE MANUAL SWITCH THAT CAN TURN OFF THE HOT WATER CIRCULATING PUMP WHEN THE SYSTEM IS NOT IN USE. PER SECTION 1103.3.4
- 5. AIR LEAKAGE TEST TO BE CONDUCTED & PERFORMED BY A THIRD PARTY IN COMPLIANCE WITH 1102.4.1.2. AIR LEAKAGE RATE MAY NOT EXCEED 3 ACH (CLIMATE ZONE 5)
- 6. ATTIC ACCESS SHALL BE INSULATED WITH THE SAME R-VALUE AS THE ATTIC, WEATHER STRIPPED AND LATCHED PER SECTION 1102.2.3
- 7. DUCTWORK ON EXTERIOR WALLS IF REQUIRED SHALL BE INSULATED TO A MINUMUM OF R-6 PER 1103.2.1
- MECHANICAL VENTILATION PER SECTION NIIO3.6 TO BE MET WITH CONTINUOUS USE EXHAUST FANS AND MAKE-UP AIR CONTROLS, PER SECTION MI507.3.3 REQUIREMENT.
- 9. MECHANICAL VENTILATION FAN EFFICACY SHALL MEET MINIMUM REQUIREMENTS PER SECTION NII03.6.1.
- IO. HEATING AND COOLING EQUIPMENT SHALL BE SIZED IN ACCORDANCE WITH SECTION NIIO3.7 REQUIREMENTS.

# **BASIC DESIGN CRITERIA**

- I. GROUND SNOW LOAD 40 PSF R301.2 (5)
- 2. WIND SPEED 115 MPH, EXPOSURE B R301.2.1
- 3. SEISMIC DESIGN CATEGORY A R301.2 (2)
  4. WEATHERING SEVERE
- 5. FROST LINE DEPTH 48"
- 6. TERMITE DAMAGE NONE TO SLIGHT
- DECAY DAMAGE NONE TO SLIGHT
   WINTER DESIGN TEMPERATURE 1
- 9. ICE SHIELD UNDERLAYMENT REQUIRED YES
- 10. FLOOD HAZARD FIRM 1992
- II. ROOF TIE DOWN REQUIREMENTS R&02.II.I



121 Sully's Trail Pittsford, NY 14534

(585) 264-1330 (585) 264-1333 Fax

www.MorabitoArchitects.com

# NOTICE:

IT IS A VIOLATION OF LAW FOR ANY PERSON, UNLESS ACTING UNDER THE SUPERVISION OF A LICENSED ARCHITECT TO ALTER ANY ITEM ON THIS DOCUMENT IN ANY WAY.

ANY LICENSEE WHO ALTERS THIS DOCUMENT IS REQUIRED BY LAW TO FIX HIS OR HER SEAL AND THE NOTATION "ALTERED BY" FOLLOWED BY HIS OR HER SIGNATURE AND A SPECIFIC DESCRIPTION OF THE ALTERATIONS.

THESE DRAWINGS ARE COPYRIGHTED AND ARE SUBJECT TO COPYRIGHT PROTECTION AS AN "ARCHITECTURAL WORK" UNDER SEC. 102 OF THE COPYRIGHT ACT, 17 U.S.O. AS AMENDED DECEMBER 1990 AND KNOWN AS ARCHITECTURAL WORKS COPYRIGHT PROTECTION ACT OF 1990 THE PROTECTION INCLUDES

ACT OF 1990. THE PROTECTION INCLUDES THE ARRANGEMENT AND COMPOSITION OF SPACES AND ELEMENTS OF THE DESIGN.

UNDER SUCH PROTECTION, UNAUTHORIZED USE OF THESE DRAWINGS OR WORK REPRESENTED HEREIN, CAN LEGALLY RESULT IN THE CESSATION OF CONSTRUCTION OR BUILDINGS BEING SEIZED AND/OR MONETARY COMPENSATION TO PATRICK J. MORABITO, A.I.A. ARCHITECT P.C.

NO FURTHER USE OR DISTRIBUTION IS ALLOWED WITHOUT THE WRITTEN PERMISSION AND CONSENT O PATRICK J. MORABITO, A.I.A. ARCHITECT P.C. COPYRIGHT 2005/2021

PATRICK J. MORABITO, A.I.A. ARCHITECT P.C

REVISED 5/29/21 PJMAIA

This plan is not valid for building permit without original signature and stamp ("wet seal") in red in space above.

# PROJECT:

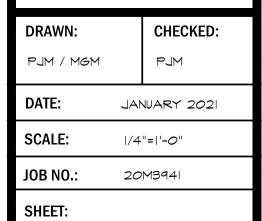
ADDITION AND RENOVATION DR. AND MRS LOUIS EICHEL 22 SAN RAPHAEL DR TOWN OF PITTSFORD NY

CLIENT:

HAMILTON STERN BUILDER

# DRAWING:


TITLE PAGE



OF **11** SHEETS

VIIII







**MORABITO** PATRICK J. MORABITO, A.I.A. ARCHITECT, P.C. LICENSED IN CO, MA, NE, NY, PA, SC 121 Sully's Trail

Pittsford, NY 14534 (585) 264-1330 (585) 264-1333 Fax

www.MorabitoArchitects.com

# NOTICE:

IT IS A VIOLATION OF LAW FOR ANY PERSON, UNLESS ACTING UNDER THE SUPERVISION OF A LICENSED ARCHITECT TO ALTER ANY ITEM ON THIS DOCUMENT IN ANY WAY.

ANY LICENSEE WHO ALTERS THIS DOCUMENT IS AND THE OLDER MINO PIX HIS OR HER SEAL AND THE NOTATION "ALTERED BY" FOLLOWED BY HIS OR HER SIGNATURE AND A SPECIFIC DESCRIPTION OF THE ALTERATIONS.

THESE DRAWINGS ARE COPYRIGHTED AND ARE SUBJECT TO COPYRIGHT PROTECTION AS AN "ARCHITECTURAL WORK" UNDER SEC. 102 OF THE COPYRIGHT ACT, 17 U.S.O. AS AMENDED DECEMBER 1990 AND KNOWN AS ARCHITECTURAL WORKS COPYRIGHT PROTECTION ACT OF 1990. THE PROTECTION INCLUDES BUT IS NOT LIMITED TO THE OVERALL FORM

AS WELL AS THE ARRANGEMENT AND COMPOSITION OF SPACES AND ELEMENTS OF THE DESIGN. UNDER SUCH PROTECTION, UNAUTHORIZED USE OF THESE DRAWINGS OR WORK REPRESENTED

HEREIN, CAN LEGALLY RESULT IN THE CESSATION OF CONSTRUCTION OR BUILDINGS BEING SEIZED AND/OR MONETARY COMPENSATION TO PATRICK J. MORABITO, A.I.A. ARCHITECT P.C. NO FURTHER USE OR DISTRIBUTION IS ALLOWED WITHOUT THE WRITTEN PERMISSION AND CONSENT OF

PATRICK J. MORABITO, A.I.A. ARCHITECT P.C. COPYRIGHT 2005/2021 PATRICK J. MORABITO, A.I.A. ARCHITECT P.C

REVISED 5/29/21 PJMAIA

This plan is not valid for building permit without original signature and stamp ("wet seal") in red in space above.

**PROJECT:** 

ADDITION AND RENOVATION DR. AND MRS LOUIS EICHEL 22 SAN RAPHAEL DR TOWN OF PITTSFORD NY

CLIENT:

HAMILTON STERN BUILDER

### DRAWING:

FRONT & LEFT SIDE ELEVATIONS - EXISTING

CHECKED: DRAWN: PJM / MGM MLP DATE: JANUARY 2021 SCALE: |/4"=|'-0" JOB NO.: 20M3941 SHEET:



WITH REMOVALS SHOWN

# ATRICK J. MORABITO, A.I.A. ARCHITECT, P.C. LICENSED IN CO, MA, NE, NY, PA, SC

121 Sully's Trail Pittsford, NY 14534

(585) 264-1330 (585) 264-1333 Fax

www.MorabitoArchitects.com

# NOTICE:

IT IS A VIOLATION OF LAW FOR ANY PERSON, UNLESS ACTING UNDER THE SUPERVISION OF A LICENSED ARCHITECT TO ALTER ANY ITEM ON THIS DOCUMENT IN ANY WAY.

ANY LICENSEE WHO ALTERS THIS DOCUMENT IS REQUIRED BY LAW TO FIX HIS OR HER SEAL AND THE NOTATION "ALTERED BY" FOLLOWED BY HIS OR HER SIGNATURE AND A SPECIFIC DESCRIPTION OF THE ALTERATIONS.

THESE DRAWINGS ARE COPYRIGHTED AND ARE SUBJECT TO COPYRIGHT PROTECTION AS AN "ARCHITECTURAL WORK" UNDER SEC. 102 OF THE COPYRIGHT ACT, 17 U.S.O. AS AMENDED DECEMBER 1990 AND KNOWN AS ARCHITECTURAL WORKS COPYRIGHT PROTECTION ACT OF 1990. THE PROTECTION INCLUDES BUT IS NOT LIMITED TO THE OVERALL FORM

AS WELL AS THE ARRANGEMENT AND COMPOSITION OF SPACES AND ELEMENTS OF THE DESIGN. UNDER SUCH PROTECTION, UNAUTHORIZED USE OF THESE DRAWINGS OR WORK REPRESENTED

HEREL DRAWINGS OF WORK REPRESENTED HEREIN, CAN LEGALLY RESULT IN THE CESSATION OF CONSTRUCTION OR BUILDINGS BEING SEIZED AND/OR MONETARY COMPENSATION TO PATRICK J. MORABITO, AI.A. ARCHITECT P.C. NO FURTHER USE OR DISTRIBUTION IS ALLOWED WITHOUT THE WRITTEN PERMISSION AND CONSENT OF

PATRICK J. MORABITO, A.I.A. ARCHITECT P.C. COPYRIGHT 2005/2021 PATRICK J. MORABITO, A.I.A. ARCHITECT P.C.

REVISED 5/29/21 PJMAIA

This plan is not valid for building permit without original signature and stamp ("wet seal") in red in space above.

PROJECT:

ADDITION AND RENOVATION DR. AND MRS LOUIS EICHEL 22 SAN RAPHAEL DR TOWN OF PITTSFORD NY

# CLIENT:

HAMILTON STERN BUILDER

# DRAWING:

REAR & RIGHT SIDE ELEVATIONS - EXISTING

 DRAWN:
 CHECKED:

 PJM / MGM
 PJM

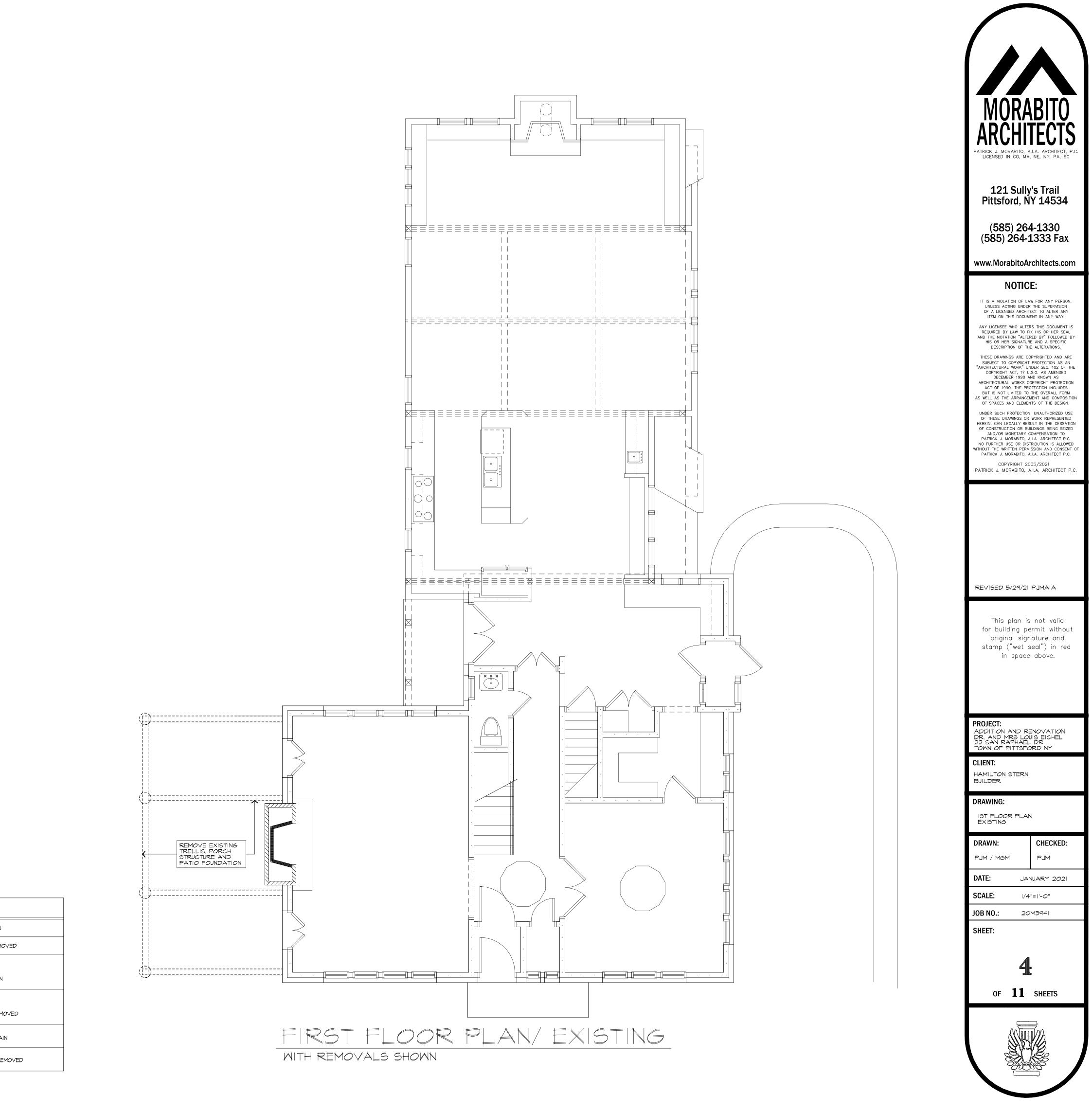
 DATE:
 JANUARY 2021

 SCALE:
 I/4"=1'-0"

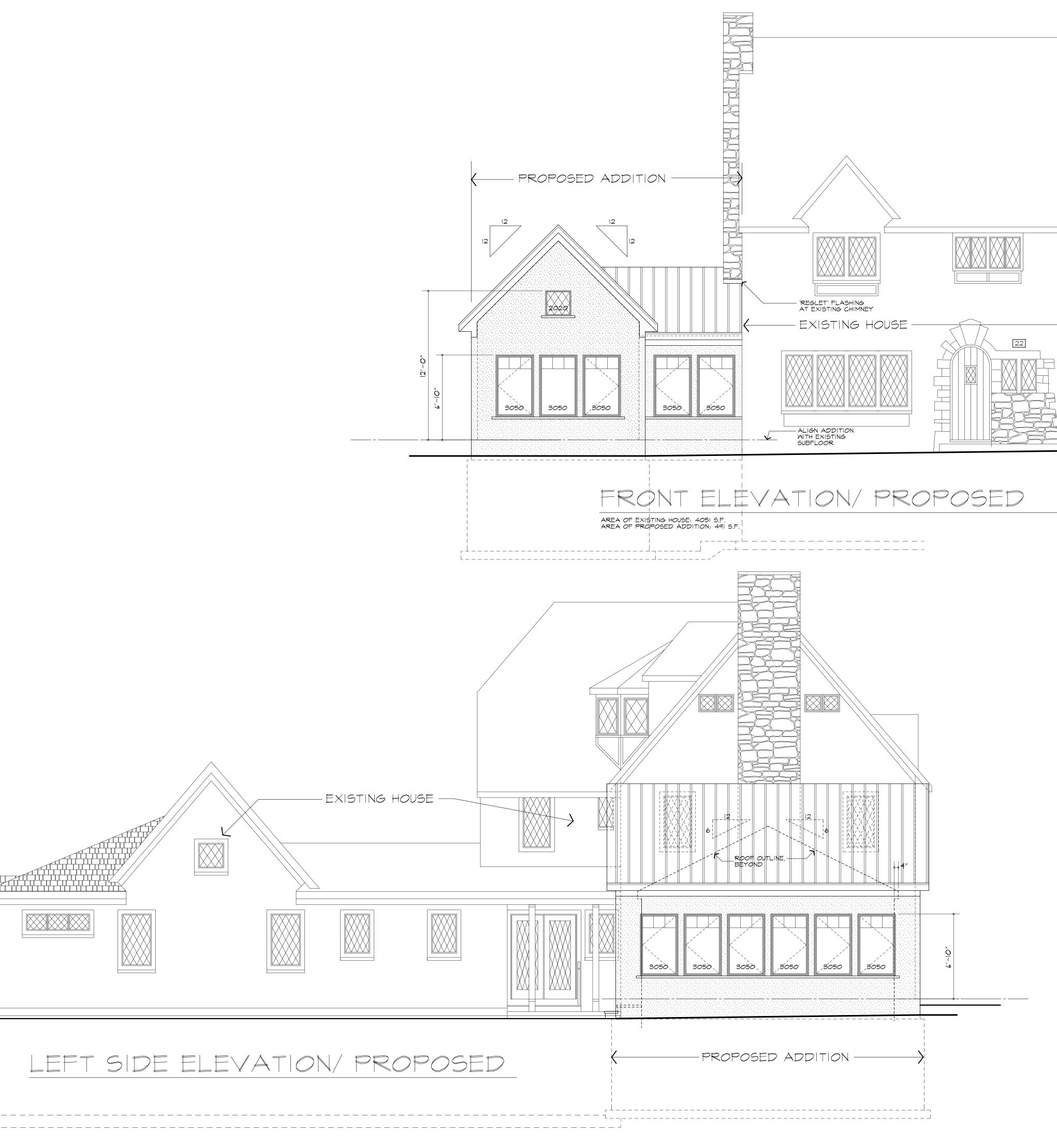
 JOB NO.:
 20M3941

 SHEET:
 33

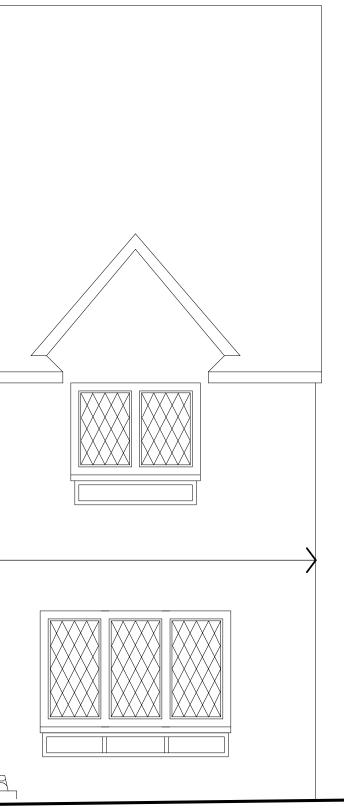
REMOVAL LEGEND		
· · ·	EXISTING WALL TO REMAIN	
	EXISTING WALL TO BE REMOVED	
	EXISTING DOOR TO REMAIN	
	EXISTING DOOR TO BE REMOVED	
·	EXISTING WINDOW TO REMAIN	
<u> </u>	EXISTING WINDOW TO BE REMOVED	











UNLESS	OTHERWISE	NOTED

ROOFING: STANDING SEAM METAL ROOFING		
ROOF VENTING: RIDGE VENTS		
FASCIAS: IX & AZEK OR MATCH EXISTING		
FRIEZEBDS: IX 6 AZEK OR MATCH EXISTING		
CORNERBDS: N/A		
CASINGS: MATCH EXISTING		
SIDING: STUCCO TO MATCH EXISTING		
OVERHANGS: 12"		
RAKE OVERHANGS: 8"		
MIN FTG. DEPTH: 4'-0"		
CLG HT:		
IST FLOOR: REFER TO FLOOR PLAN AND SECTIONS		
2ND FLOOR: N/A		
WINDOW R.O. HT.		
IST FLOOR: 6'-10" (MATCH EXISTING)		
2ND FLOOR: N/A		
WINDOW MFR: AS SELECTED - WINDOW GRILLE PATTERN TO MATCH EXISTING (PROVIDE SAFETY GLAZING PER R.308.4)		



121 Sully's Trail Pittsford, NY 14534

(585) 264-1330 (585) 264-1333 Fax

www.MorabitoArchitects.com

# NOTICE:

IT IS A VIOLATION OF LAW FOR ANY PERSON, UNLESS ACTING UNDER THE SUPERVISION OF A LICENSED ARCHITECT TO ALTER ANY ITEM ON THIS DOCUMENT IN ANY WAY.

ANY LICENSEE WHO ALTERS THIS DOCUMENT IS AND THE DELEMENT AND TO FIX HIS OR HER SEAL AND THE NOTATION "ALTERED BY" FOLLOWED BY HIS OR HER SIGNATURE AND A SPECIFIC DESCRIPTION OF THE ALTERATIONS.

THESE DRAWINGS ARE COPYRIGHTED AND ARE SUBJECT TO COPYRIGHT PROTECTION AS AN "ARCHITECTURAL WORK" UNDER SEC. 102 OF THE COPYRIGHT ACT, 17 U.S.O. AS AMENDED DECEMBER 1990 AND KNOWN AS ARCHITECTURAL WORKS COPYRIGHT PROTECTION ACT OF 1990. THE PROTECTION INCLUDES BUT IS NOT LIMITED TO THE OVERALL FORM

AS WELL AS THE ARRANGEMENT AND COMPOSITION OF SPACES AND ELEMENTS OF THE DESIGN. UNDER SUCH PROTECTION, UNAUTHORIZED USE OF THESE DRAWINGS OR WORK REPRESENTED

HEREIN, CAN LEGALLY RESULT IN THE CESSATION OF CONSTRUCTION OR BUILDINGS BEING SEIZED AND/OR MONETARY COMPENSATION TO PATRICK J. MORABITO, A.I.A. ARCHITECT P.C. NO FURTHER USE OR DISTRIBUTION IS ALLOWED WITHOUT THE WRITTEN PERMISSION AND CONSENT OF

PATRICK J. MORABITO, A.I.A. ARCHITECT P.C. COPYRIGHT 2005/2021 PATRICK J. MORABITO, A.I.A. ARCHITECT P.C.

REVISED 5/29/21 PJMAIA

This plan is not valid for building permit without original signature and stamp ("wet seal") in red in space above.

# **PROJECT:**

ADDITION AND RENOVATION DR. AND MRS LOUIS EICHEL 22 SAN RAPHAEL DR TOWN OF PITTSFORD NY

# CLIENT:

HAMILTON STERN BUILDER

### DRAWING:

ELEVATIONS - PROPOSED

DRAWN:	CHECKED:	
PJM / MGM	PJM	
DATE: JAN	WARY 2021	
SCALE: 1/4	"= '-0"	
JOB NO.: 20	M3941	
SHEET:		
5		





ROOFING: STANDING SEAM METAL ROOFING		
ROOF VENTING: RIDGE VENTS		
FASCIAS: IX & AZEK OR MATCH EXISTING		
FRIEZEBDS: IX 6 AZEK OR MATCH EXISTING		
CORNERBDS: N/A		
CASINGS: MATCH EXISTING		
SIDING: STUCCO TO MATCH EXISTING		
OVERHANGS: 12"		
RAKE OVERHANGS: 8"		
MIN FTG. DEPTH: 4'-0"		
CLG HT:		
IST FLOOR: REFER TO FLOOR PLAN AND SECTIONS		
2ND FLOOR: N/A		
WINDOW R.O. HT.		
IST FLOOR: 6'-10" (MATCH EXISTING)		
2ND FLOOR: N/A		
WINDOW MFR: AS SELECTED - WINDOW GRILLE PATTERN TO MATCH EXISTING (PROVIDE SAFETY GLAZING PER R.308.4)		



121 Sully's Trail Pittsford, NY 14534

(585) 264-1330 (585) 264-1333 Fax

www.MorabitoArchitects.com

# NOTICE:

IT IS A VIOLATION OF LAW FOR ANY PERSON, UNLESS ACTING UNDER THE SUPERVISION OF A LICENSED ARCHITECT TO ALTER ANY ITEM ON THIS DOCUMENT IN ANY WAY.

ANY LICENSEE WHO ALTERS THIS DOCUMENT IS REQUIRED BY LAW TO FIX HIS OR HER SEAL AND THE NOTATION "ALTERED BY" FOLLOWED BY HIS OR HER SIGNATURE AND A SPECIFIC DESCRIPTION OF THE ALTERATIONS.

THESE DRAWINGS ARE COPYRIGHTED AND ARE SUBJECT TO COPYRIGHT PROTECTION AS AN "ARCHITECTURAL WORK" UNDER SEC. 102 OF THE COPYRIGHT ACT, 17 U.S.O. AS AMENDED DECEMBER 1990 AND KNOWN AS ARCHITECTURAL WORKS COPYRIGHT PROTECTION

ACT OF 1990. THE PROTECTION INCLUDES BUT IS NOT LIMITED TO THE OVERALL FORM AS WELL AS THE ARRANGEMENT AND COMPOSITION OF SPACES AND ELEMENTS OF THE DESIGN.

UNDER SUCH PROTECTION, UNAUTHORIZED USE OF THESE DRAWINGS OR WORK REPRESENTED HEREIN, CAN LEGALLY RESULT IN THE CESSATION OF CONSTRUCTION OR BUILDINGS BEING SEIZED AND/OR MONETARY COMPENSATION TO PATRICK J. MORABITO, A.I.A. ARCHITECT P.C. NO FURTHER USE OR DISTRIBUTION IS ALLOWED WITHOUT THE WRITTEN PERMISSION AND CONSENT OF

PATRICK J. MORABITO, A.I.A. ARCHITECT P.C. COPYRIGHT 2005/2021 PATRICK J. MORABITO, A.I.A. ARCHITECT P.C.

REVISED 5/29/21 PJMAIA

This plan is not valid for building permit without original signature and stamp ("wet seal") in red in space above.

PROJECT: ADDITION AND RENOVATION DR. AND MRS LOUIS EICHEL 22 SAN RAPHAEL DR TOWN OF PITTSFORD NY

# CLIENT:

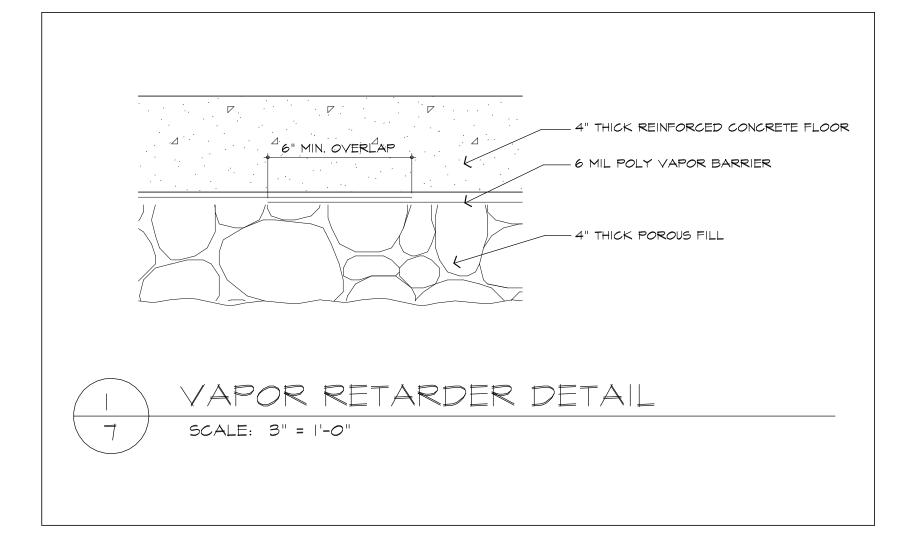
HAMILTON STERN BUILDER

# DRAWING:

ELEVATIONS - PROPOSED

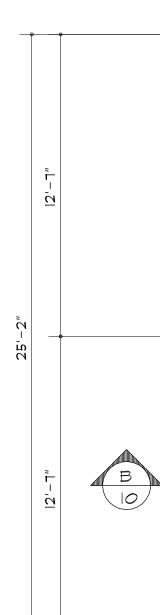
DRAWN:	CHECKED:		
PJM / MGM		PJM	
DATE:	IAL	WARY 2021	
SCALE:	/4"= '- <i>0</i> "		
JOB NO.:	20M3941		
SHEET:			

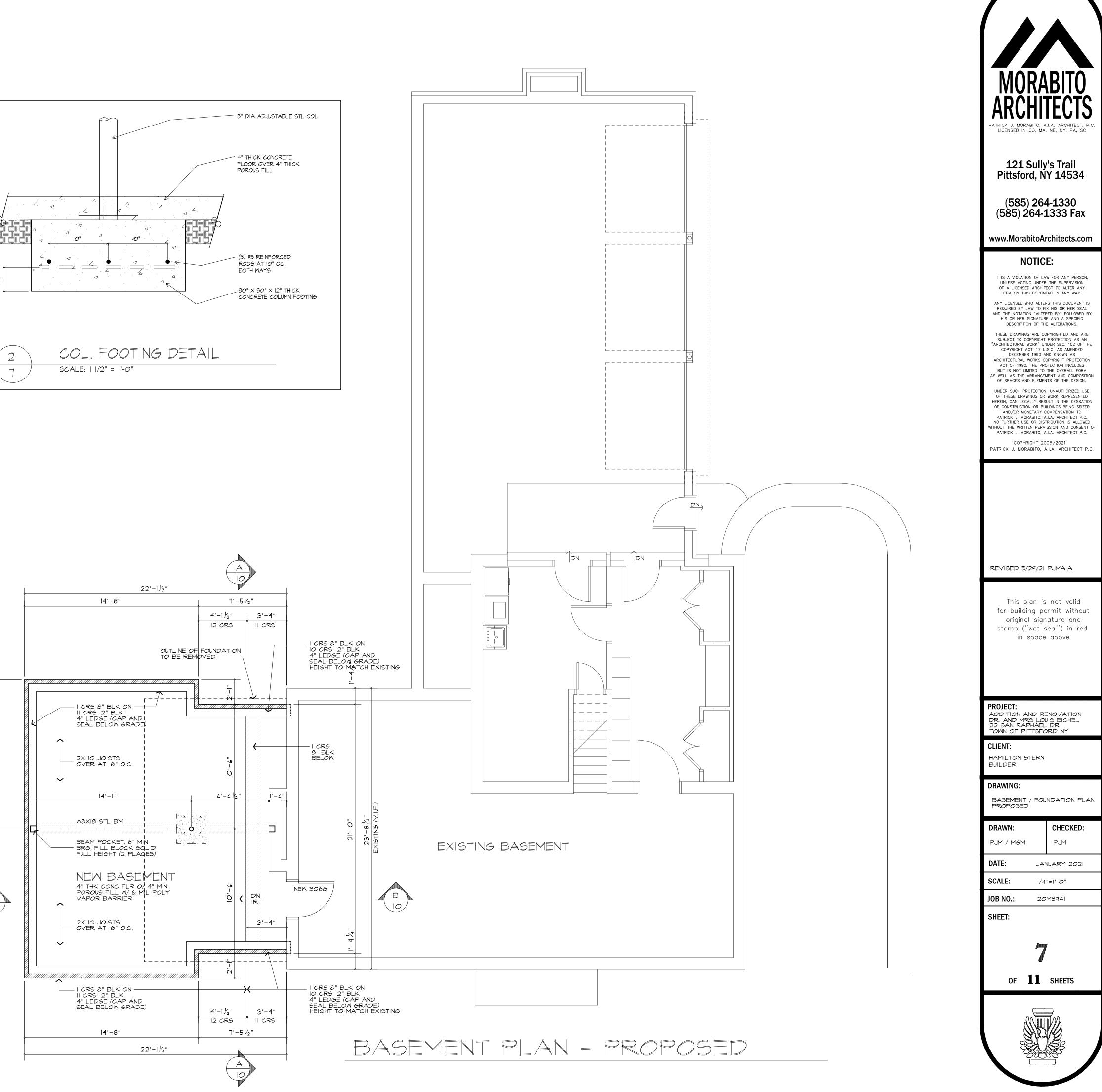






- FOOTINGS TO BE PLACED ON UNDISTURBED SOIL HAVING A MIN. BEARING CAPICITY OF 2000 P.S.F. SIZES: 12" BLK.- 24" WIDE X &" THK. WITH 2-#5 REINF RODS CONTINUOUS
- 2. MIN. CONC. COMPRESSIVE STRENGTH IN 28 DAYS: FOOTINGS: 2500 P.S.I. FLOOR SLABS: 2500 P.S.I. PORCH: 3500 P.S.I. GARAGE: 3500 P.S.I.
- 3. PROVIDE DOUBLE JOISTS UNDER ALL WALLS PARALLEL TO JOIST DIRECTION
- PROVIDE CROSS BRIDGING AT MID SPAN OF FLOOR FRAMING
- 5. ALL STEEL SIZES ARE TO BE STANDARD STRUCTURAL STEEL PER AISC.
- 6. PROVIDE #5 REINFORCING RODS AT 64" O.C. AT ALL AREAS OF UNBALANCED BACK FILL HEIGHT OF 7'-0"

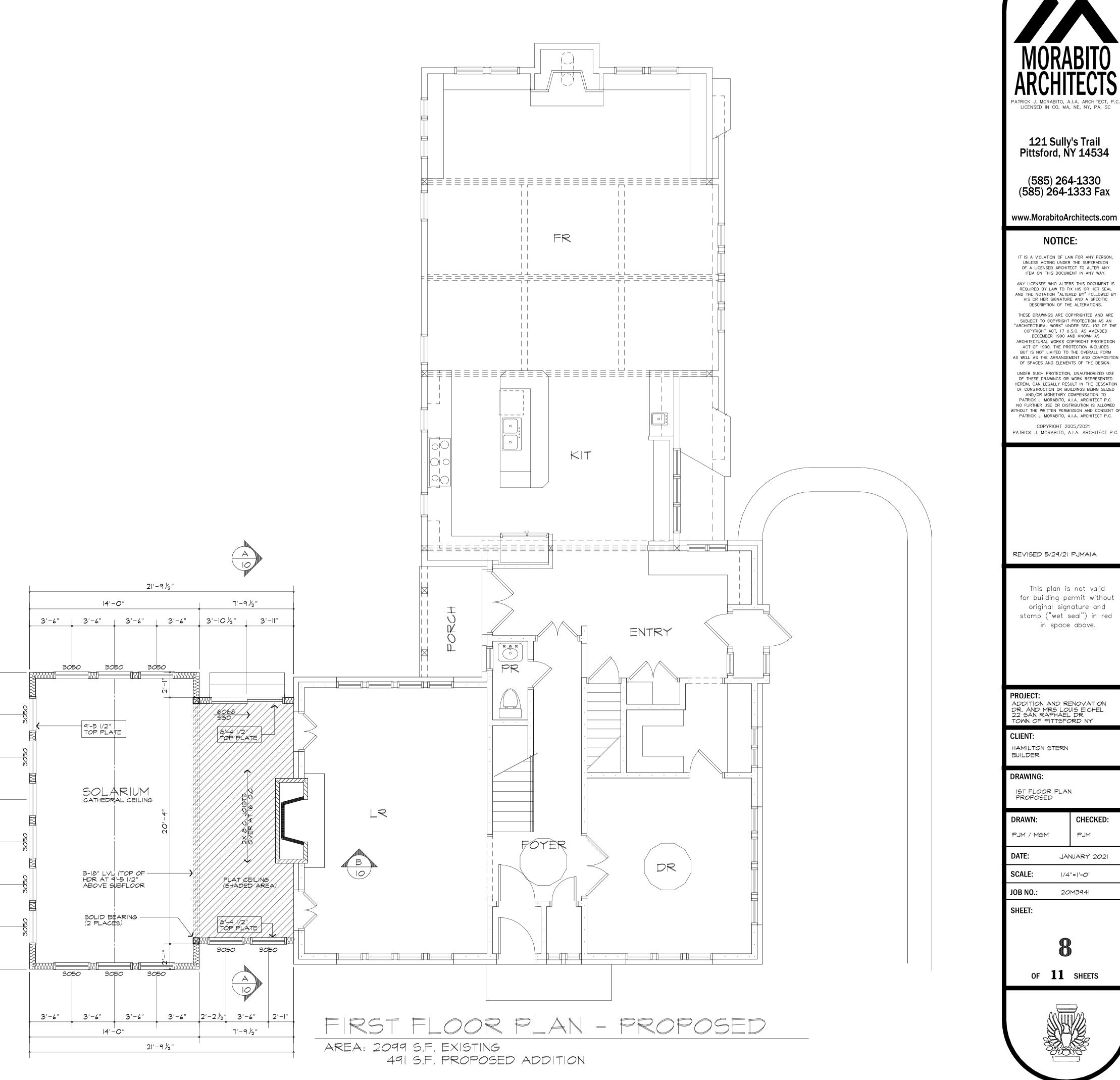






B

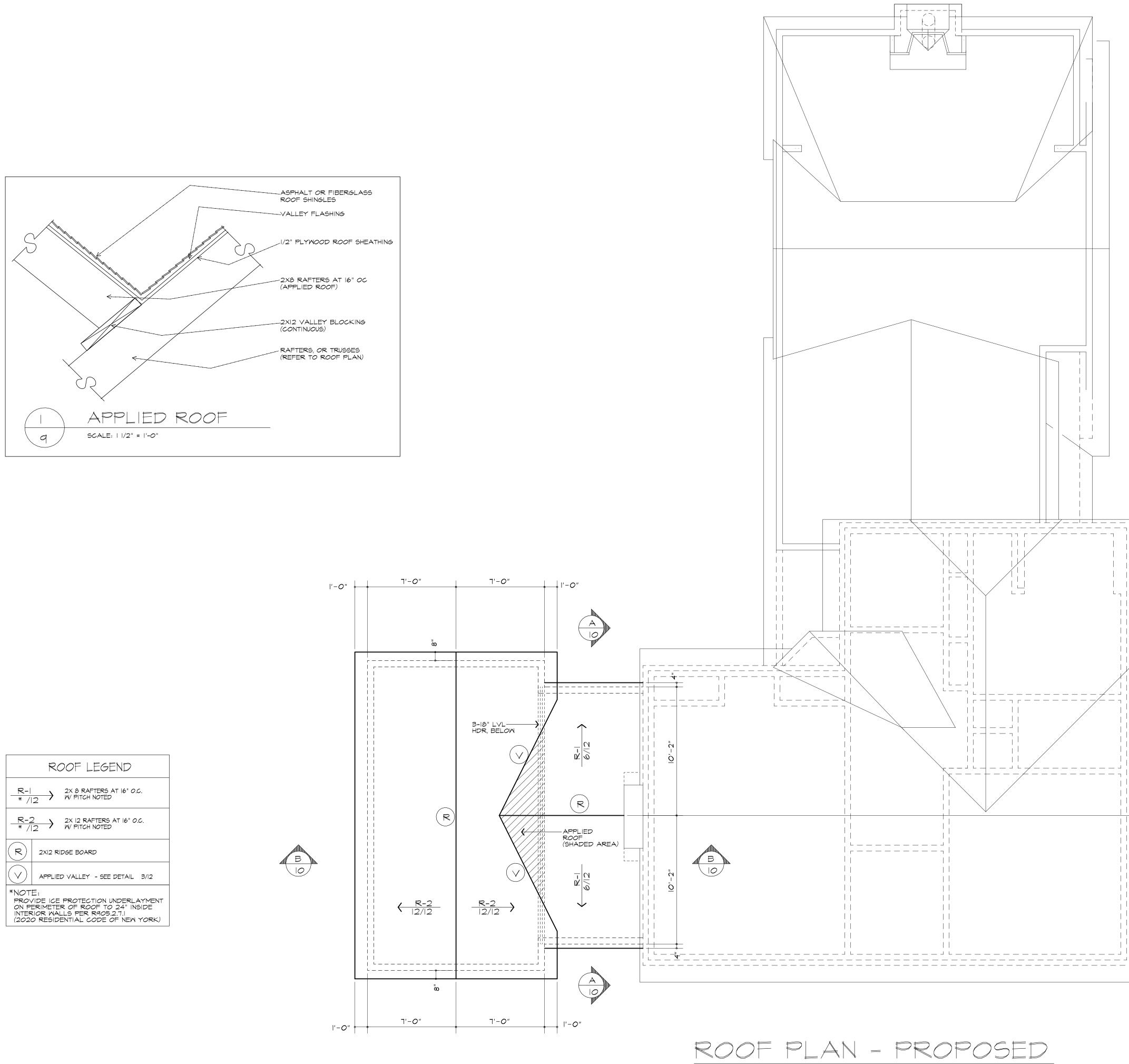
HEADER SCHEDULE UNLESS OTHERWISE NOTED			
OPENING	2X6 WALL		2X4 WALL
UP TO 4'-0"	(3) 2X8		(2) 2×8
5'-0"	5'-0" (3) 2X8		(2) 2X8
6'-0"	(3) 2XIO		(2) 2XIO
7'-0"	(3) 2XIO		(2) 2XI2
8'-0"	(3) 2XI2		(2) 2XI2
NOTE: PROVIDE (2) I/2" PLY. WD. GUSSETS -2X6 WALL PROVIDE (1) I/2" PLY. WD. GUSSETS -2X4 WALL GLUE AND NAIL ALL HEADERS			
WALL LEGEND			
(XXXXXXX) 2X6 STUDS AT 16" OC W/ INSULATION		(3) STUDS GLUE AND NAIL WITH SOLID BEARING BELOW - OMIT TOP PLTS PROVIDE DOUBLE JACK	
XXXXX 2X6 STUDS AT 16" OC (NO INSULATION)			
2X4 STUDS @ 16"O.C.		STUDS AT OPENINGS LARGER THAN 4'0"	
EXISTING WALL TO REMAIN			
PROVIDE SIMPSON OR EQUAL METAL HANGERS AT ALL HDR CONNECTIONS OF WOOD FRAMING			

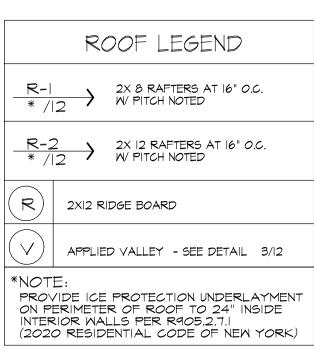


CHECKED:

PJM

8









121 Sully's Trail Pittsford, NY 14534

(585) 264-1330 (585) 264-1333 Fax

www.MorabitoArchitects.com

# NOTICE:

IT IS A VIOLATION OF LAW FOR ANY PERSON, UNLESS ACTING UNDER THE SUPERVISION OF A LICENSED ARCHITECT TO ALTER ANY ITEM ON THIS DOCUMENT IN ANY WAY.

ANY LICENSEE WHO ALTERS THIS DOCUMENT IS REQUIRED BY LAW TO FIX HIS OR HER SEAL AND THE NOTATION "ALTERED BY" FOLLOWED BY HIS OR HER SIGNATURE AND A SPECIFIC DESCRIPTION OF THE ALTERATIONS.

THESE DRAWINGS ARE COPYRIGHTED AND ARE SUBJECT TO COPYRIGHT PROTECTION AS AN "ARCHITECTURAL WORK" UNDER SEC. 102 OF THE COPYRIGHT ACT, 17 U.S.O. AS AMENDED DECEMBER 1990 AND KNOWN AS ARCHITECTURAL WORKS COPYRIGHT PROTECTION ACT OF 1990. THE PROTECTION INCLUDES BUT IS NOT LIMITED TO THE OVERALL FORM

AS WELL AS THE ARRANGEMENT AND COMPOSITION OF SPACES AND ELEMENTS OF THE DESIGN.

UNDER SUCH PROTECTION, UNAUTHORIZED USE OF THESE DRAWINGS OR WORK REPRESENTED HEREIN, CAN LEGALLY RESULT IN THE CESSATION OF CONSTRUCTION OR BUILDINGS BEING SEIZED AND/OR MONETARY COMPENSATION TO PATRICK J. MORABITO, A.I.A. ARCHITECT P.C. NO FURTHER USE OR DISTRIBUTION IS ALLOWED WITHOUT THE WRITTEN PERMISSION AND CONSENT OF

PATRICK J. MORABITO, A.I.A. ARCHITECT P.C. COPYRIGHT 2005/2021 PATRICK J. MORABITO, A.I.A. ARCHITECT P.C.

REVISED 5/29/21 PJMAIA

This plan is not valid for building permit without original signature and stamp ("wet seal") in red in space above.

PROJECT:

ADDITION AND RENOVATION DR. AND MRS LOUIS EICHEL 22 SAN RAPHAEL DR TOWN OF PITTSFORD NY

CLIENT:

HAMILTON STERN BUILDER

# DRAWING:

ROOF PLAN - PROPOSED

DRAWN: PJM / MGM		CHECKED: PJM	
DATE:	JANUARY 2021		
SCALE:	/4"= '-0"		
JOB NO.:	20M3941		
SHEET:			
	9	)	

2XI2 RIDGE — 

2X |2 RAFTERS AT |6" O.C. -WITH R-49 SPRAY FOAM INSULATION (R-7 PER INCH)

2X6 STUDS AT 16" O.C. W/ R-21 HIGH DENSITY INSUL

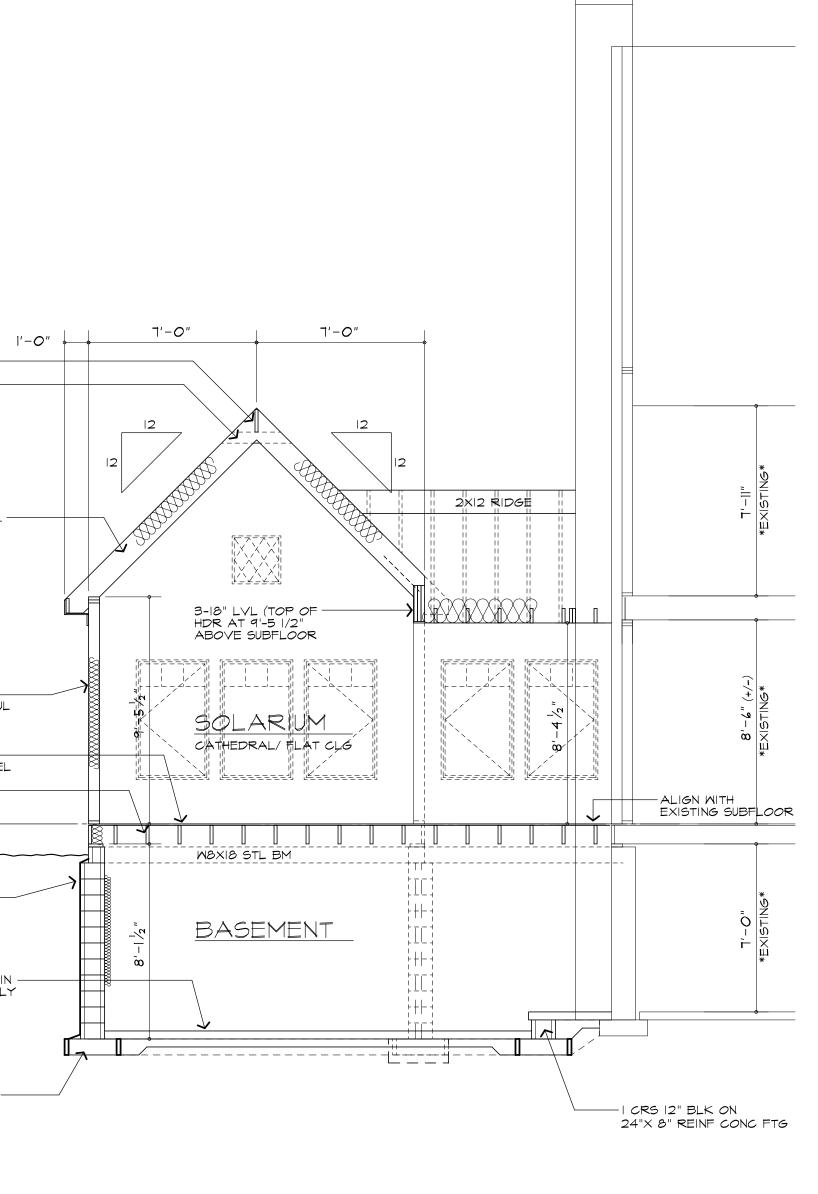
3/4" ADVANTECH SUBFLR, — MATCH EXISTING FLR LEVEL 

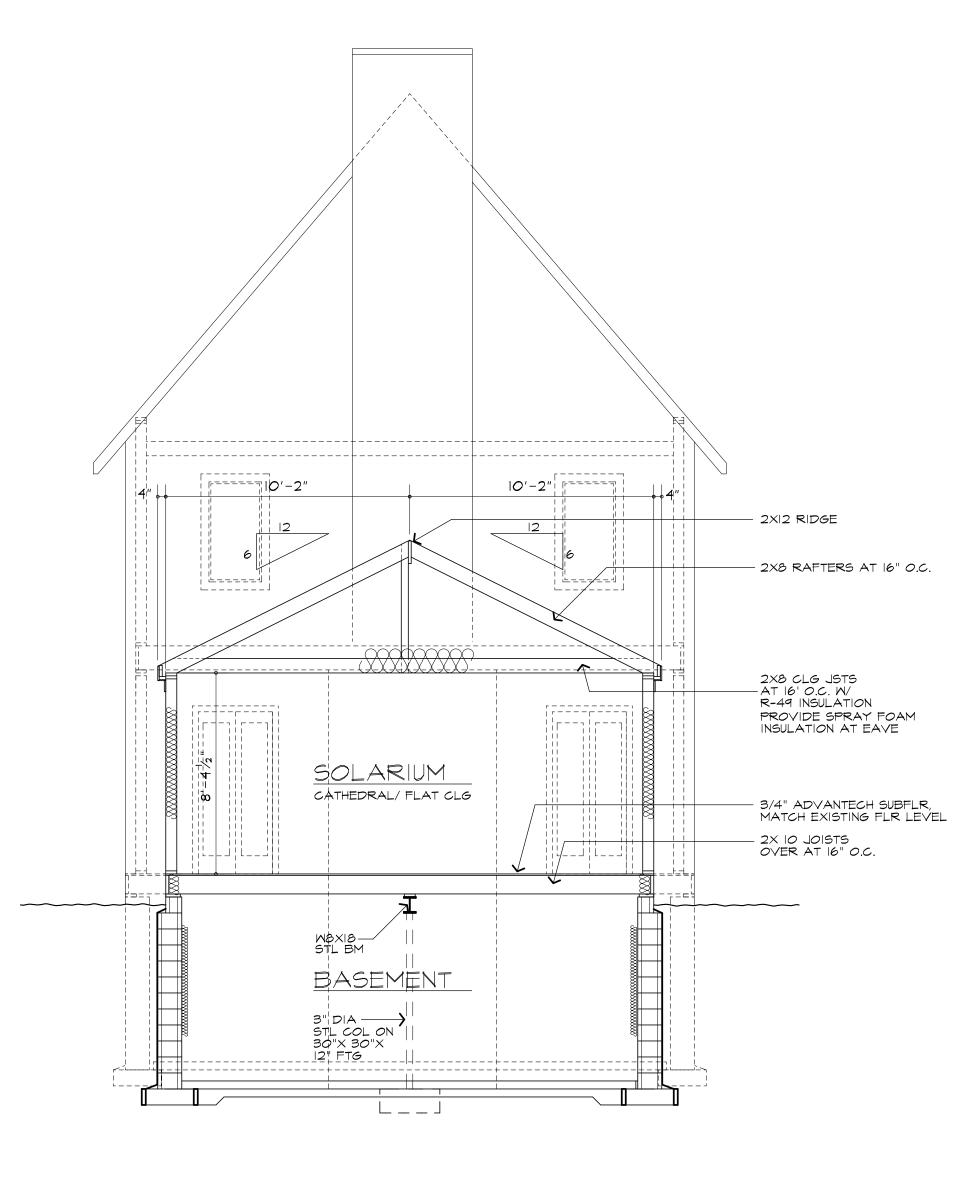
\_\_\_\_\_

I CRS &" BLK ON -----II CRS I2" BLK 4" LEDGE (CAP AND SEAL BELOW GRADE)

4" THK CONC FLR 0/ 4" MIN -POROUS FILL W/ 6 MIL POLY VAPOR BARRIER

24"X 8" REINF CONC FTG -





BUILDING SECTION

BUILDING SECTION 



121 Sully's Trail Pittsford, NY 14534

(585) 264-1330 (585) 264-1333 Fax

www.MorabitoArchitects.com

# NOTICE:

IT IS A VIOLATION OF LAW FOR ANY PERSON, UNLESS ACTING UNDER THE SUPERVISION OF A LICENSED ARCHITECT TO ALTER ANY ITEM ON THIS DOCUMENT IN ANY WAY.

ANY LICENSEE WHO ALTERS THIS DOCUMENT IS REQUIRED BY LAW TO FIX HIS OR HER SEAL AND THE NOTATION "ALTERED BY" FOLLOWED BY HIS OR HER SIGNATURE AND A SPECIFIC DESCRIPTION OF THE ALTERATIONS.

THESE DRAWINGS ARE COPYRIGHTED AND ARE AND ARE COPYRIGHTED AND ARE SUBJECT TO COPYRIGHT PROTECTION AS AN "ARCHITECTURAL WORK" UNDER SEC. 102 OF THE COPYRIGHT ACT, 17 U.S.O. AS AMENDED DECEMBER 1990 AND KNOWN AS ARCHITECTURAL WORKS COPYRIGHT PROTECTION

ACT OF 1990. THE PROTECTION INCLUDES BUT IS NOT LIMITED TO THE OVERALL FORM AS WELL AS THE ARRANGEMENT AND COMPOSITION OF SPACES AND ELEMENTS OF THE DESIGN.

UNDER SUCH PROTECTION, UNAUTHORIZED USE OF THESE DRAWINGS OR WORK REPRESENTED HEREIN, CAN LEGALLY RESULT IN THE CESSATION OF CONSTRUCTION OR BUILDINGS BEING SEIZED AND/OR MONETARY COMPENSATION TO PATRICK J. MORABITO, A.I.A. ARCHITECT P.C. NO FURTHER USE OR DISTRIBUTION IS ALLOWED WITHOUT THE WRITTEN PERMISSION AND CONSENT OF PATRICK J. MORABITO, A.I.A. ARCHITECT P.C.

PATRICK J. MORABITO, A.I.A. ARCHITECT P.C. COPYRIGHT 2005/2021 PATRICK J. MORABITO, A.I.A. ARCHITECT P.C.

REVISED 5/29/21 PJMAIA

This plan is not valid for building permit without original signature and stamp ("wet seal") in red in space above.


PROJECT: ADDITION AND RENOVATION DR. AND MRS LOUIS EICHEL 22 SAN RAPHAEL DR TOWN OF PITTSFORD NY

# CLIENT:

HAMILTON STERN BUILDER

# DRAWING:

BUILDING SECTIONS PROPOSED



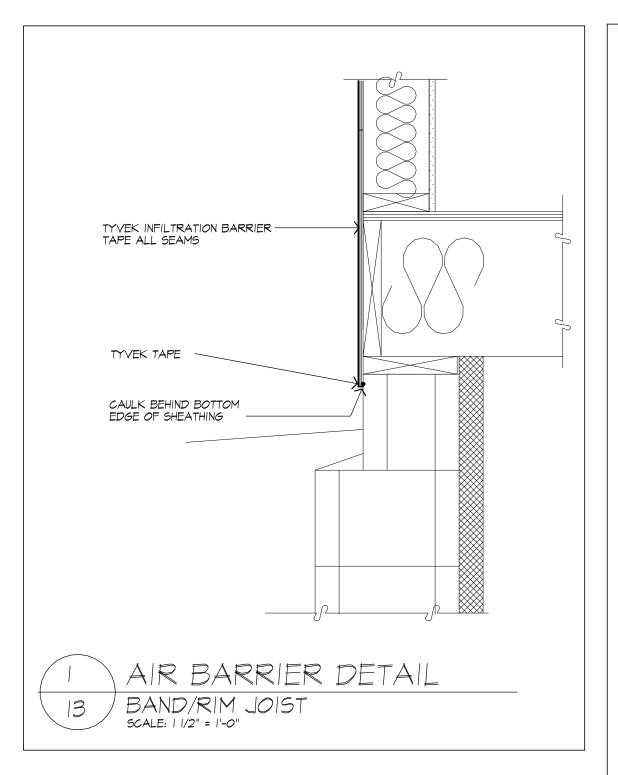
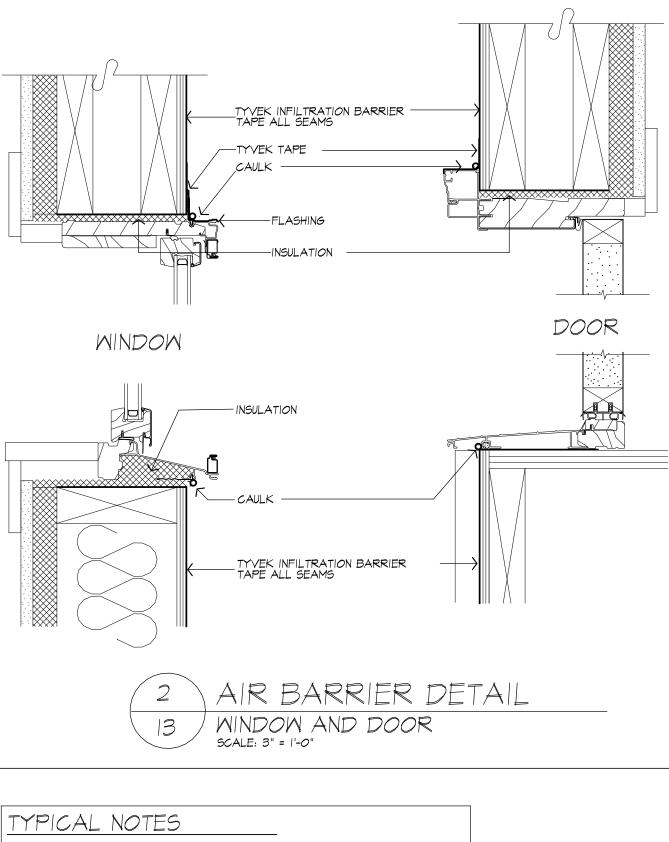


TABLE NIIO2.4.1.1 AIR BARRIER AND INSULATION INSTALLATION

COMPONENT	CRITERIA
GENERAL	A CONTINUOUS AIR BARRIER SHALL BE INSTALLED IN THE BUILDING ENVELOPE BREAKS OR JOINTS IN THE AIR BARRIER ARE SEALED
	AIR PERMEABLE INSULATION SHALL NOT BE USED AS A SEALING MATERIAL
	THE EXTERIOR THERMAL ENVELOPE CONTAINS A CONTINUOUS AIR BARRIER
CEILING/ATTIC	AIR BARRIER IN ANY DROPPED CEILING OR SOFFIT IS SUBSTANTIALLY ALIGNED WITH INSULATION AND ANY GAPS ARE SEALED
WALLS	CORNERS AND HEADERS ARE INSULATED (R-3 PER INCH MIN, JUNCTION OF FOUNDATION AND SILL PLATE IS SEALED
WINDOWS AND DOORS	SPACE BETWEEN WINDOW AND DOOR JAMBS AND FRAMING IS SEALED
RIM JOISTS	RIM JOISTS ARE INSULATED AND INCLUDE AN AIR BARRIER
FLOORS - INCLUDING ABOVE GARAGE AND CANTILEVERED FLOORS	INSULATION IS INSTALLED TO MAINTAIN PERMANENT CONTACT WITH UNDERSIDE OF SUBFLOOR DECKING
	AIR BARRIER IS INSTALLED AT ANY EXPOSED EDGE OF
CRAWL-SPACE WALLS	INSULATION IS PERMANENTLY ATTACHED TO WALLS
	EXPOSED EARTH IN UNVENTED CRAWL SPACES IS COVERED WITH CLASS I VAPOR RETARDER WITH OVERLAPPING JOINTS TAPED
SHAFTS PENETRATIONS	DUCT SHAFTS, UTILITY PENETRATIONS, KNEE WALLS AND FLUE SHAFTS OPENING TO EXTERIOR OR UNCONDITIONED SPACE ARE SEALED
NARROW CAVITIES	BATTS IN NARROW CAVITIES ARE CUT TO FIT, OR NARROW CAVITIES ARE FILLED BY SPRAYED/BLOWN INSULATION
GARAGE SEPARATION	AIR SEALING IS PROVIDED BETWEEN GARAGE AND CONDITIONED SPACES
RECESSED LIGHTING	RECESSED LIGHT FIXTURES ARE AIR TIGHT, IC RATED, AND SEALED TO DRYWALL. EXCEPTION; FIXTURES IN CONDITIONED SPACE
PLUMBING AND WIRING	INSULATION IS PLACED BETWEEN OUTSIDE AND PIPES
	BATT INSULATION IS CUT TO FIT AROUND WIRING AND PLUMBING, OR SPRAYED/BLOWN INSULATION EXTENDS BEHIND PIPING AND WIRING
SHOWER OR TUB ON EXTERIOR WALL	SHOWERS AND TUBS ON EXTERIOR WALLS HAVE INSULATION AND AN AIR BARRIER SEPARATING THEM FROM THE EXTERIOR WALL
ELECTRICAL OR PHONE BOX ON EXTERIOR WALLS	AIR BARRIER EXTENDS BEHIND BOXES OR AIR SEALED-TYPE BOXES ARE INSTALLED
HVAC REGISTER BOOTS	HVAC REGISTER BOOTS THAT PENETRATE BUILDING ENVELOPE ARE SEALED TO SUBFLOOR OR DRYWALL



.) DOOR MANUFACTURER: ANDERSEN OR EQUAL ) WINDOW AND DOOR AIR INFILTRATION ANDERSEN WINDOWS: OR EQUAL DOUBLE HUNG 0.30 CFM CASEMENT, AWNING, FIXED 0.05 CFM

DOORS: 0.30 CFM OR LESS SLIDING 0.10 CFM IN-SWING HINGED 0.15 CFM 3.) GAS FIREPLACE(S): N/A

CODE.

4.) JOINTS IN DUCT SYSTEM SEALED WITH MASTIC, TAPE OR GASKETING.

5.) CLASS II VAPOR RETARDER ON INTERIOR OF CEILINGS AND FRAMED WALLS: CLOSED CELL SPRAY FOAM

5.) MECHANICAL SYSTEM PIPING CAPABLE OF CARRYING FLUIDS ABOVE 105F OR BELOW 55F SHALL BE INSULATED TO A MINIMUM OF R-3. 1.) BUILDING CAVITIES SHALL NOT BE USED FOR SUPPLY DUCTS.

8.) DAMPERS INSTALLED ON ALL OUTDOOR INTAKE AND EXHAUST OPENINGS. 9.) THE AIR HANDLER AND ALL DUCTS SHALL BE LOCATED WITHIN THE

CONDITIONED SPACE. IF ANY DUCTWORK IS LOCATED COMPLETELY OUTSIDE OF THE CONDITIONED SPACE THE DUCT TIGHTNESS SHALL BE VERIFIED PER SECTION 403.2.2 OF THE 2020 ENERGY CONSERVATION

10.) ANY SUPPLY DUCTS IN THE ATTICS SHALL BE INSULATED TO A MINIMUM OF R-8. ALL OTHER DUCTS LOCATED COMPLETELY OUTSIDE OF THE BUILDING THERMAL ENVELOPE SHALL BE INSULATED TO A MINIMUM OF R-6. ) THERE ARE NOT TO BE WATER SUPPLY LINES IN THE EXTERIOR WALLS

SMOKE & CARBON MONOXIDE ALARM LOCATIONS R313.1.1 LOCATION. SMOKE ALARMS SHALL BE INSTALLED IN THE FOLLOWING LOCATIONS:1. IN EACH SLEEPING ROOM. 2. OUTSIDE EACH SEPARATE SLEEPING AREA IN THE IMMEDIATE

VICINITY OF THE BEDROOMS. 3. ON EACH ADDITIONAL STORY OF THE DWELLING, INCLUDING BASEMENTS BUT NOT STORY OF THE DWELLING, INCLUDING BASEMENTS BUT NOT INCLUDING CRAWL SPACES AND UNINHABITABLE ATTICS. IN DWELLINGS OR DWELLING UNITS WITH SPLIT LEVELS AND WITHOUT AN INTERVENING DOOR BETWEEN THE ADJACENT LEVELS, A SMOKE ALARM INSTALLED ON THE UPPER LEVEL SHALL SUFFICE FOR THE ADJACENT LOWER LEVEL PROVIDED THAT THE LOWER LEVEL IS LESS THAN ONE FULL STORY BELOW THE UPPER LEVEL. WHEN MORE THAN ONE SMOKE ALARM IS REQUIRED TO BE INSTALLED WITHIN AN INDIVIDUAL DWELLING UNIT THE ALARM

INSTALLED WITHIN AN INDIVIDUAL DWELLING UNIT THE ALARM DEVICES SHALL BE INTERCONNECTED IN SUCH A MANNER THAT THE ACTUATION OF ONE ALARM WILL ACTIVATE ALL OF THE ALARMS IN THE INDIVIDUAL UNIT.

R3I3.4.2 REQUIRED LOCATIONS. CARBON MONOXIDE ALARMS SHALL BE PROVIDED IN THE FOLLOWING LOCATIONS: I. WITHIN EACH DWELLING UNIT ON EACH STORY CONTAINING A SLEEPING AREA, WITHIN IS FEET OF THE SLEEPING AREA. MORE THAN ONE CARBON MUTHIN 15 FEET OF THE SELLFING AREA. MORE THAN ONE CARBON MONOXIDE ALARM SHALL BE PROVIDED WHERE NECESSARY TO ASSURE THAT NO SLEEPING AREA ON A STORY IS MORE THAN 15 FEET AWAY FROM A CARBON MONOXIDE ALARM. 2. ON ANY STORY OF A DWELLING UNIT THAT CONTAINS A CARBON MONOXIDE SOURCE.

2 6 2X8 CLG JSTS -----AT 16' O.C. W/ R-49 INSULATION PROVIDE SPRAY FOAM INSULATION AT EAVE 1/2" GYP. BD. ON WALLS AND CEILINGS -3/4" ADVANTECH SUBFLOOR GLUED & NAILED 2X IO FLOOR JOISTS AT 16" O.C.-2 X & P. T. SILL O/ SEALER — ANCHORED @ 6'-0" O.C. MAX. W/ I/2" DIA. ANCHOR BOLTS R-15 PERIMETER INSULATION -

EXPANSION JOINT -

FULL HEIGHT OF WALL

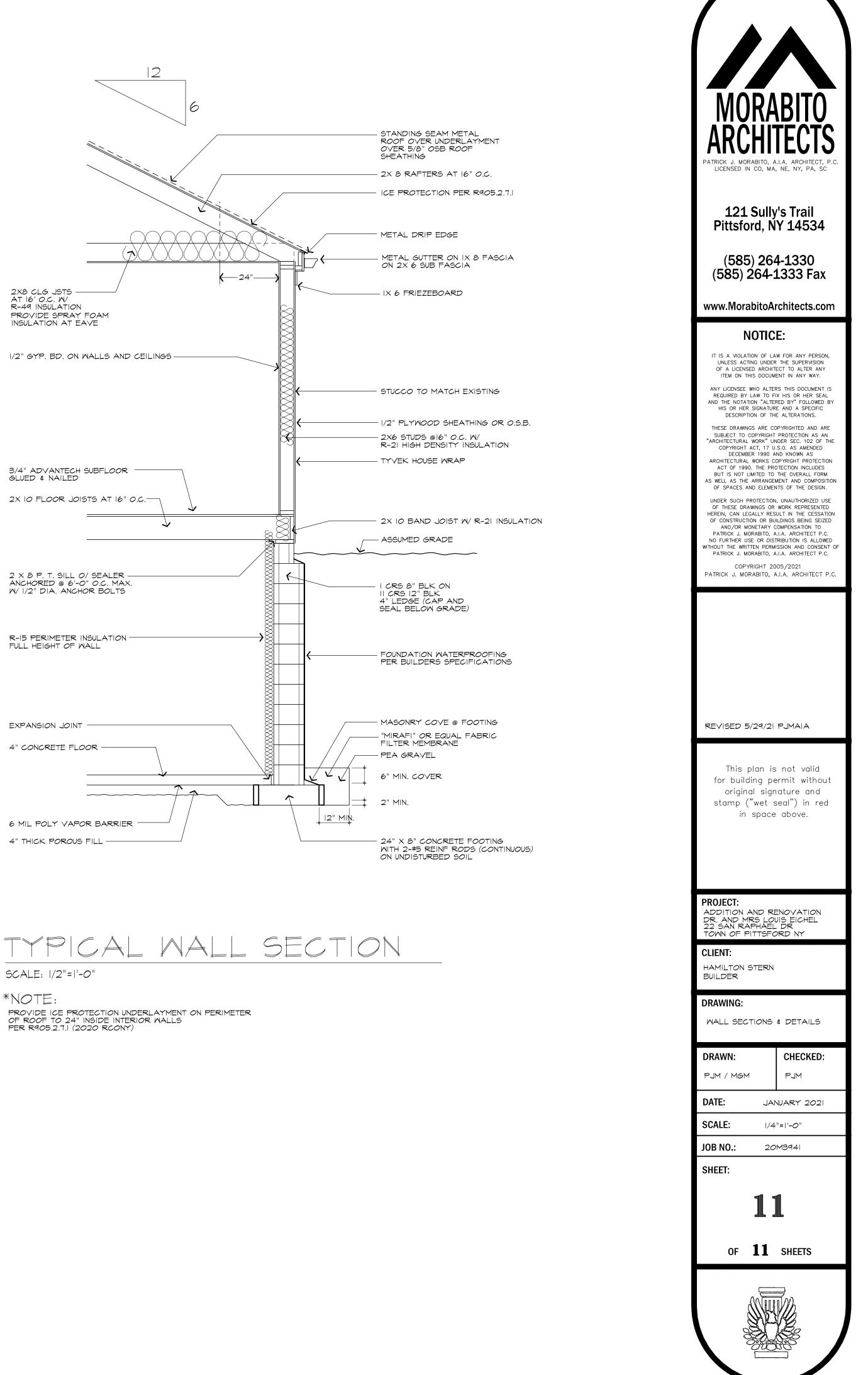
4" CONCRETE FLOOR -----

6 MIL POLY VAPOR BARRIER -

4" THICK POROUS FILL -

SCALE: |/2"=|'-0"


\*NOTE: PROVIDE ICE PROTECTION UNDERLAYMENT ON PERIMETER OF ROOF TO 24" INSIDE INTERIOR WALLS PER R905.2.7.1 (2020 RCONY)











# **Town of Pittsford**

Department of Public Works 11 South Main Street Pittsford, New York 14534

Permit # B21-000123

Phone: 585-248-6250 FAX: 585-248-6262

# DESIGN REVIEW AND HISTORIC PRESERVATION BOARD REFERRAL OF APPLICATION

Property Address: 33 Split Rock Road PITTSFORD, NY 14534 Tax ID Number: 164.13-1-36 Zoning District: RN Residential Neighborhood Owner: Dorsey, David E Applicant: Rick's Renovations

### **Application Type:**

- Residential Design Review §185-205 (B)
- Commercial Design Review §185-205 (B)
- Signage
- §185-205 (C)
- Certificate of Appropriateness §185-197
- Landmark Designation
- §185-195 (2)
- Informal Review

- Build to Line Adjustment §185-17 (B) (2)
- Building Height Above 30 Feet §185-17 (M)
- Corner Lot Orientation
- §185-17 (K) (3)
- Flag Lot Building Line Location §185-17 (L) (1) (c)
- Undeveloped Flag Lot Requirements
- §185-17 (L) (2)

**Project Description:** Applicant is requesting design review for the second story addition. The approximately 550 square foot addition will be located above the existing garage and will be utilized as a studio.


Meeting Date: June 24, 2021



# **RN** Residential Neighborhood Zoning

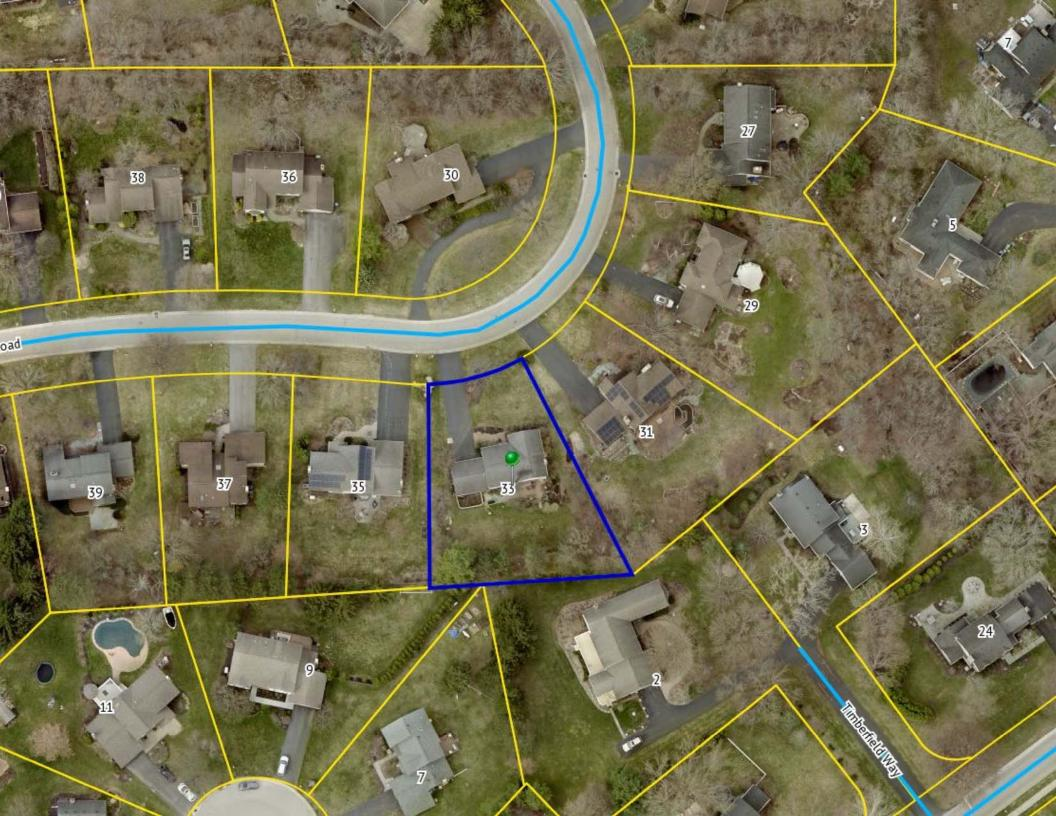


Printed June 17, 2021




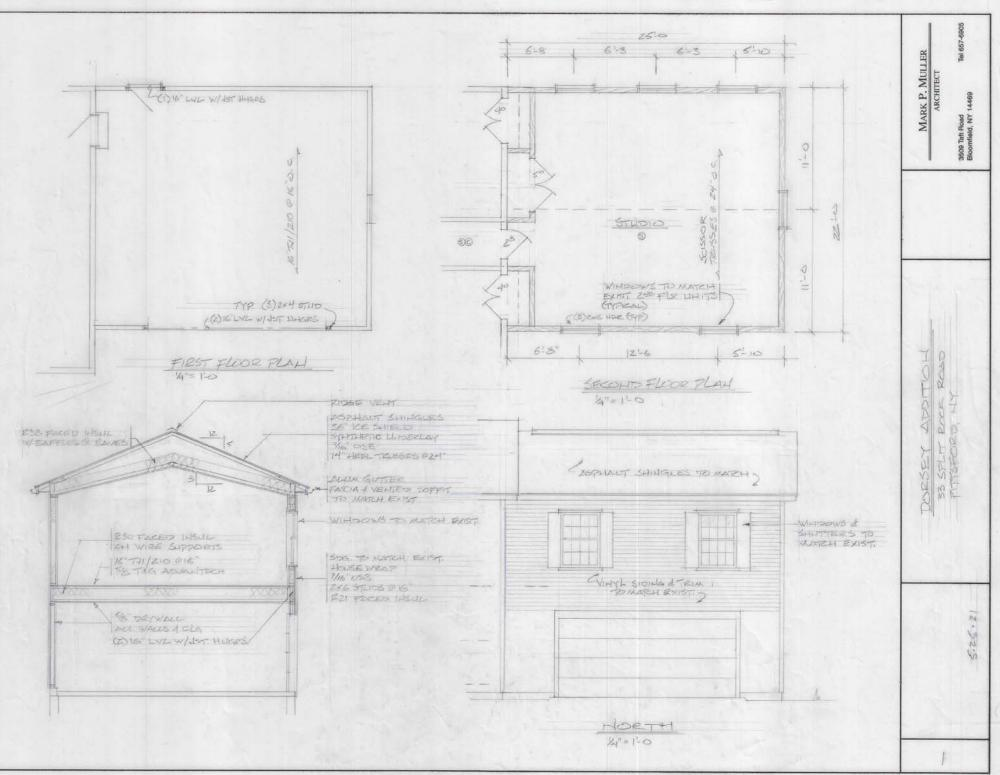
Town of Pittsford GIS

The information depicted on this map is representational and should be used for general reference purposes only. No warranties, expressed or implied, are provided for the data or its use or interpretation.



STANDARD COCATION MAP Broth Gabrielli NAME Split Rock Road TOWN STREET \_ ~ N. Y. SUBDIVISION Timberfield Estates (5cc+4) 14 LOT NO. REFERENCE DATA, LIBER \_223 OF MAPS, PAGE \_5.3 ; LIBER OF DEEDS, PAGE . R STORY DWELLING: GARAGE (NOT) ATTACHED. SHOWING DISTANCE AS SHOWN FROM Front and both sides PROPERTY LINE ACTUALLY MEASURED. ALL BUILDINGS ON PREMISES AND ANY APPARENT ENCROAPHMENT BY OR ON PREMISES ARE SHOWN. MAIN FRONT WALL IS (IS NOT) ON APPARENT UNIFORM SET-BACK LINE. MONUMENTS USED: t black birner Hub 20.50 10 wide 150. 0 B ac 69.8 80. 22.2 6 200 story 5 4 18,80 House 00-47-34 69.3 12.1 ADDITICOL 5 53.21 -5 85°-42-39W HUB I Bruce Facer, Certify that this map was made July 31, 1984 from notes of an Instrument survey made by me on July 30, 1984. Map Certified to. (1) Gabrielli Brothers Corp. OF NE Scale 1" -- 30 Remarks: This information is for . Dated: July 31, 1984. SIGNED: Laure Jan 15-28722 15 Glen Circle-Fentickd, N.4. 
















Department of Public Works 11 South Main Street Pittsford, New York 14534

Permit # B21-000128

Phone: 585-248-6250 FAX: 585-248-6262

## DESIGN REVIEW AND HISTORIC PRESERVATION BOARD REFERRAL OF APPLICATION

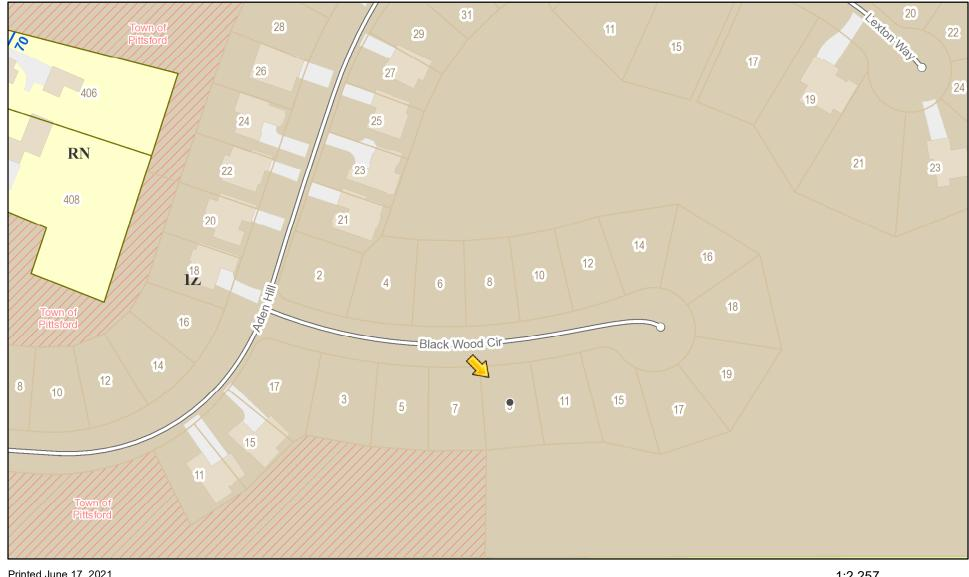
Property Address: 9 Black Wood Circle PITTSFORD, NY 14534 Tax ID Number: 178.03-5-39 Zoning District: IZ Incentive Zoning Owner: Wilshire Hill LLC Applicant: Wilshire Hill LLC

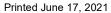
### **Application Type:**


- Residential Design Review §185-205 (B)
- Commercial Design Review
- §185-205 (B) Signage
- §185-205 (C)
- Certificate of Appropriateness §185-197
- Landmark Designation
- §185-195 (2)
- Informal Review

- Build to Line Adjustment §185-17 (B) (2)
- Building Height Above 30 Feet §185-17 (M)
- Corner Lot Orientation
- §185-17 (K) (3)
- Flag Lot Building Line Location §185-17 (L) (1) (c)
- Undeveloped Flag Lot Requirements
- §185-17 (L) (2)

**Project Description:** Applicant is requesting design review for the construction of a one story single family home. The home will be approximately 2013 square feet and will be located in the Wilshire Hills Subdivision.



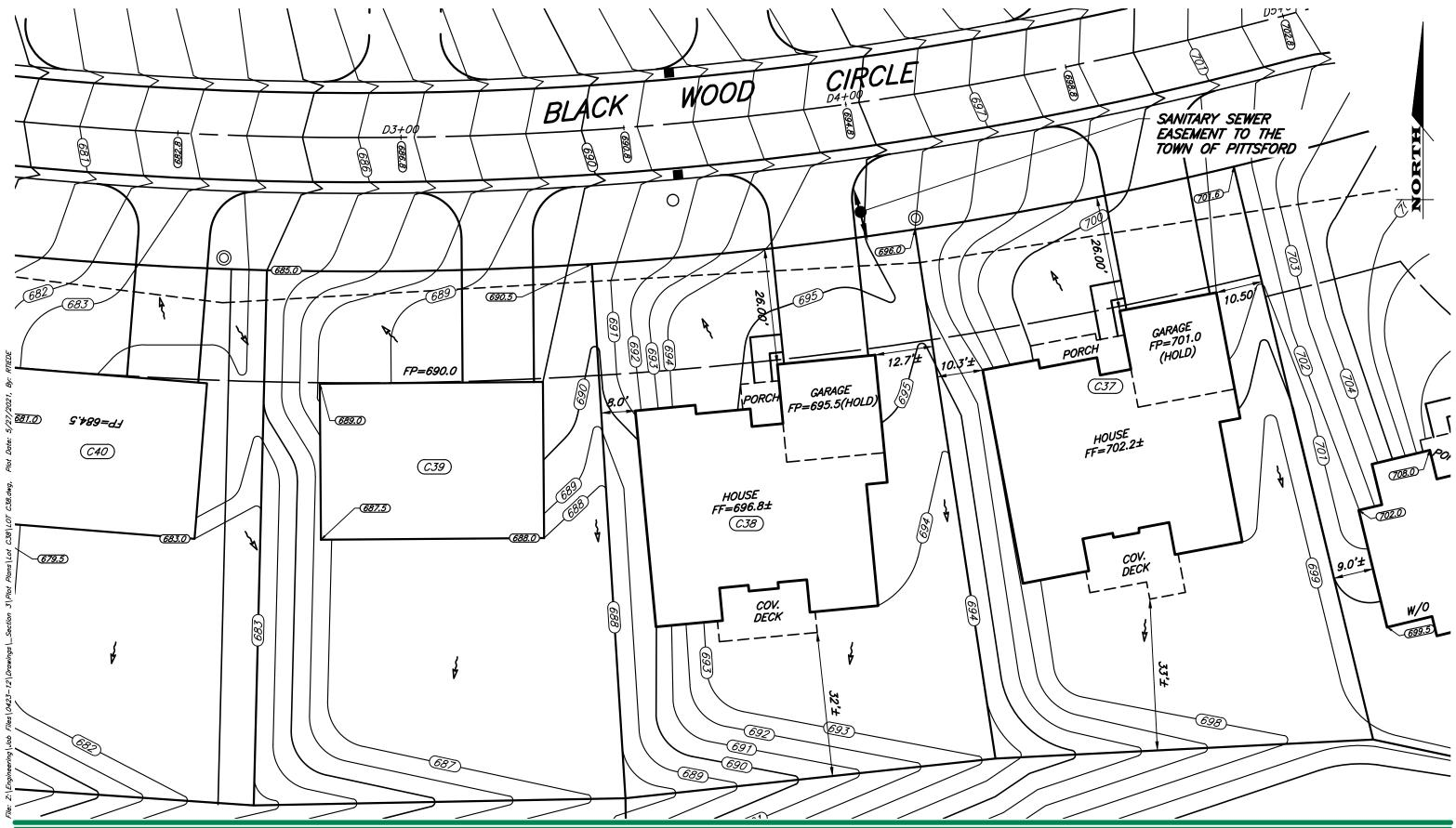




Town of Pittsford GIS

The information depicted on this map is representational and should be used for general reference purposes only. No warranties, expressed or implied, are provided for the data or its use or interpretation.





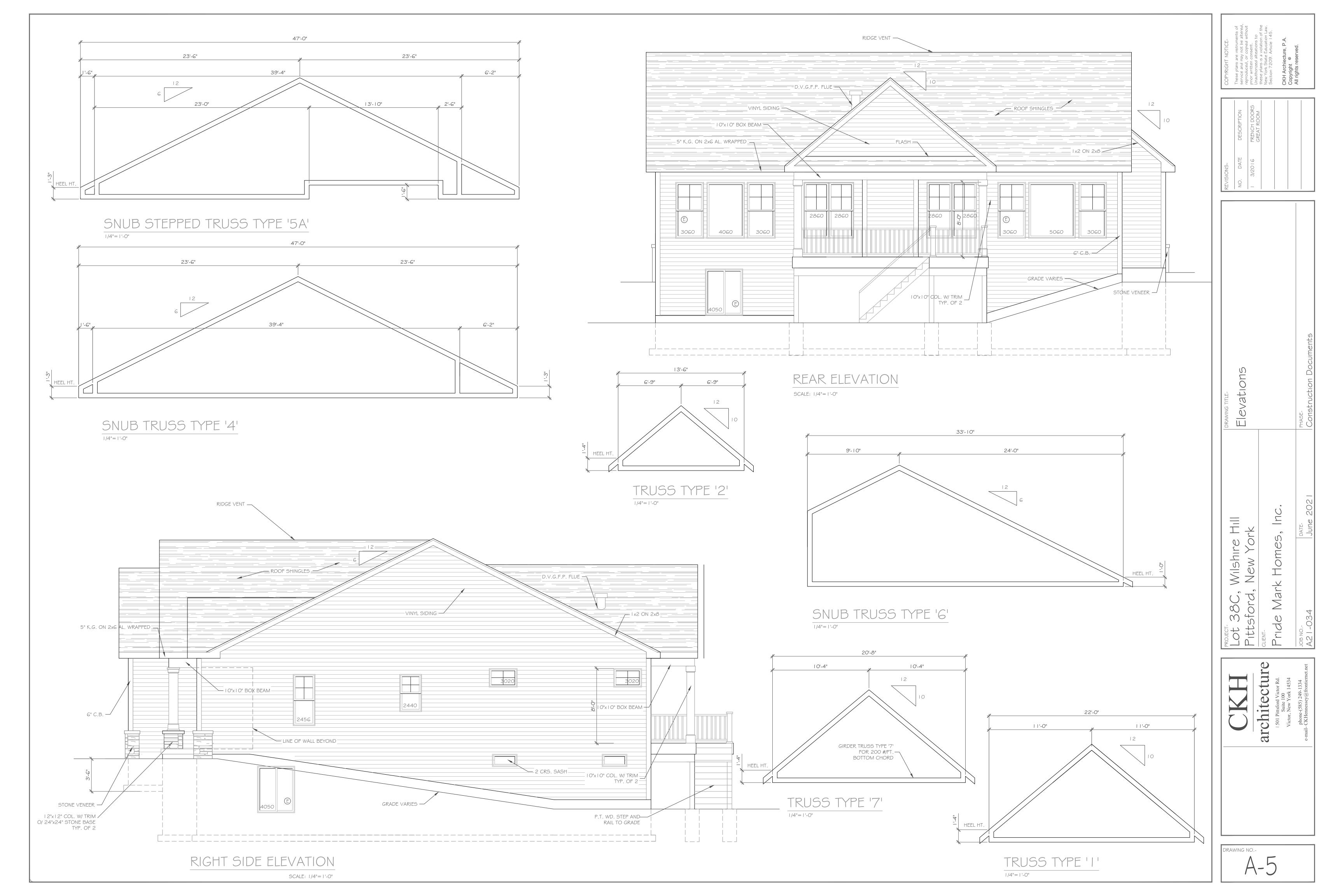
×			SETBACK	REQUIRED	PROVIDED
MARATHON	JOB NO:	0423-17			
ENGINEERING ROCHISTIR LOCATION 39 CASCADE DRIVE	SCALE:	1" = 20'	FRONT	25'	26.0'
ROCHESTER, NY 14614 5 8 5 - 4 5 8 - 7 7 7 0	DRAWN:	RJT	SIDE	7.5'	8.0'
<u>ITHACA LOCATION</u> 840 HANSHAW RD, STE 12 ITHACA, NY 14850	DESIGNED:	RJT	REAR	10'	32' ±
6 0 7 - 2 4 1 - 2 9 1 7 www.marathoneng.com	DATE:	5/27/21			

٩

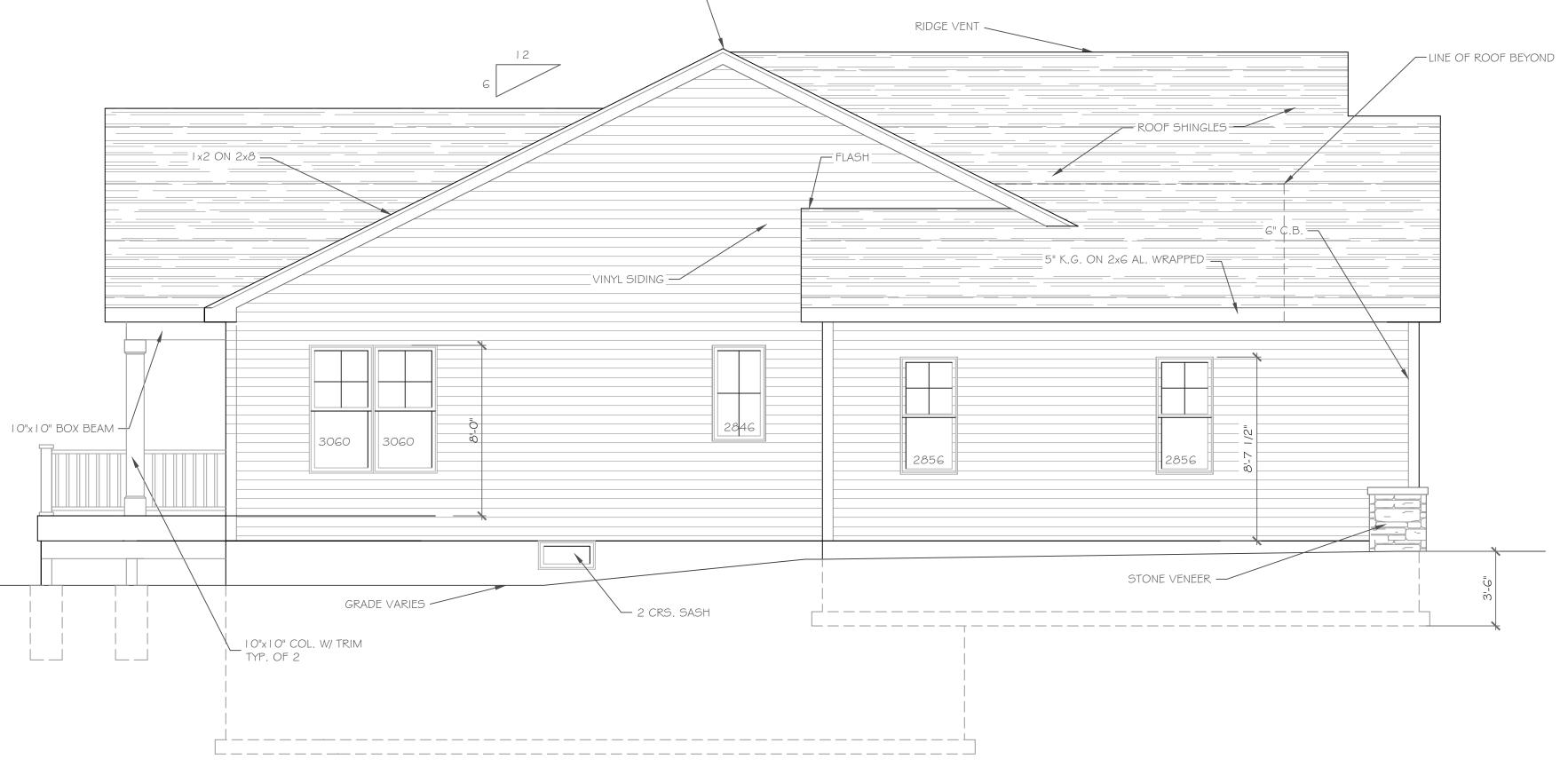
TITLE:

## **PLOT PLAN - LOT C38**

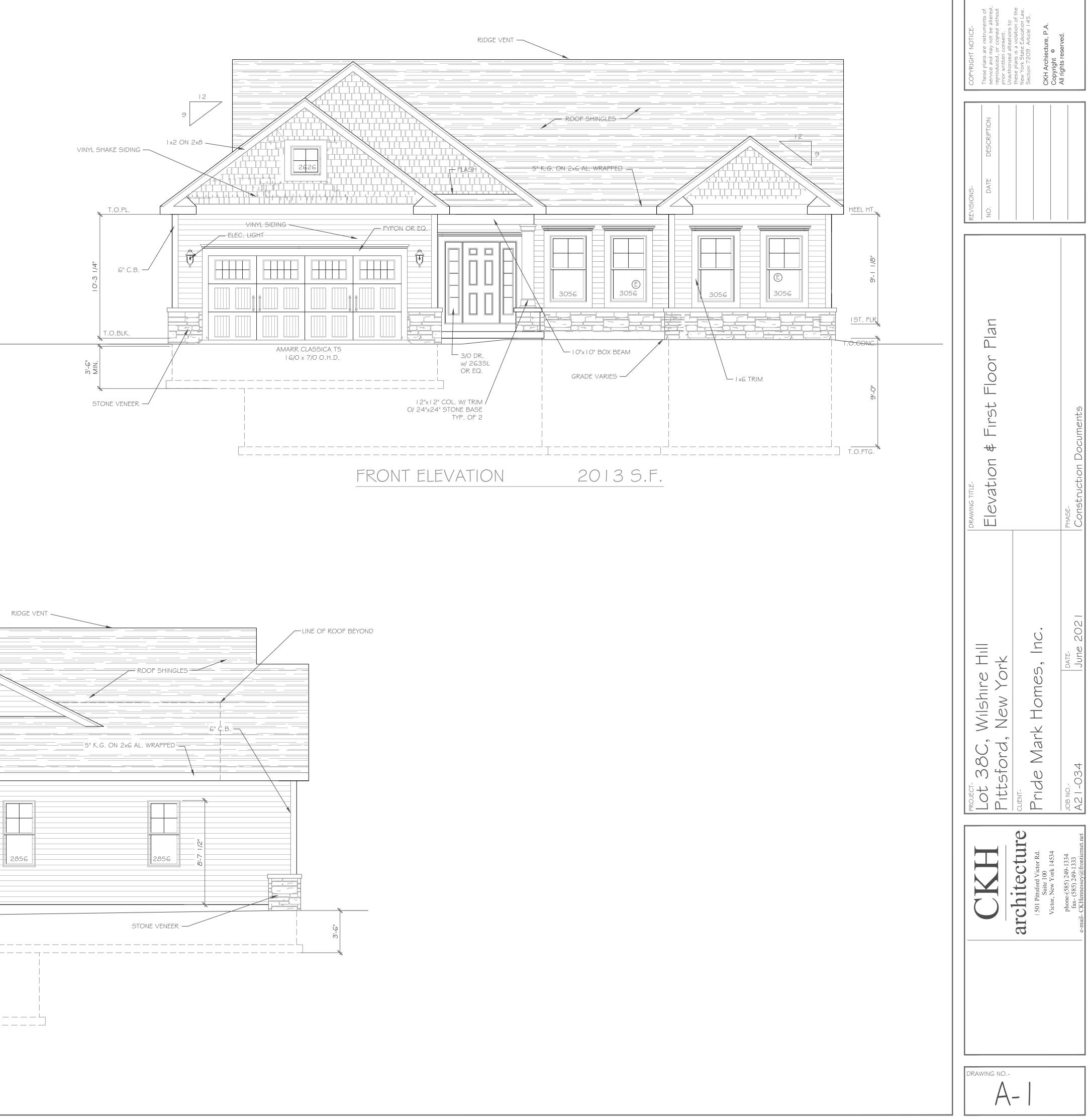
## **WILSHIRE HILL - SECTION 3**

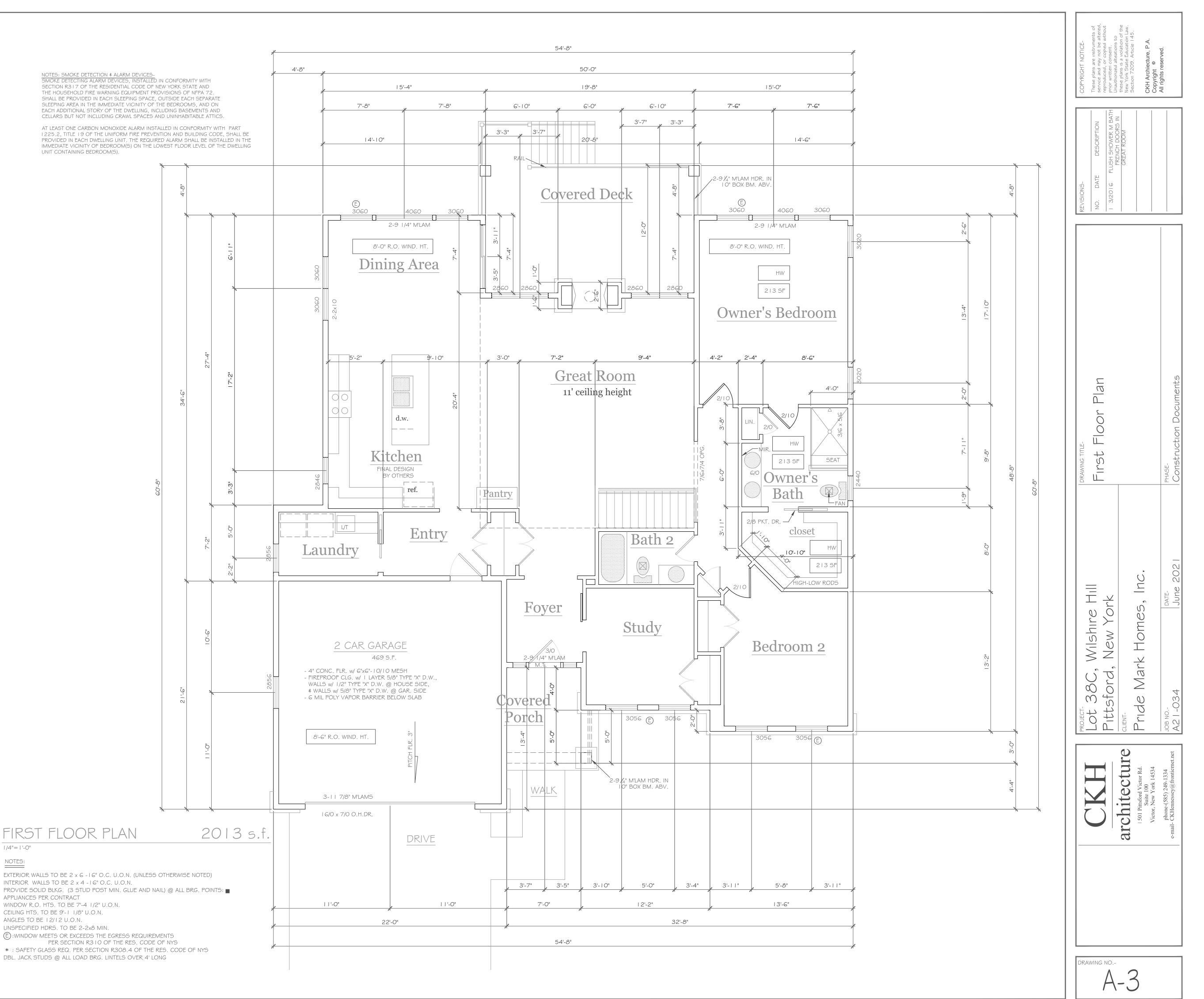






RIDGE VENT 🗕





# FIRST FLOOR PLAN

NOTES:

|/4"=|'-0"

EXTERIOR WALLS TO BE 2 x 6 - I 6" O.C. U.O.N. (UNLESS OTHERWISE NOTED) INTERIOR WALLS TO BE 2 x 4 - I 6" O.C. U.O.N.

APPLIANCES PER CONTRACT

WINDOW R.O. HTS. TO BE 7'-4 1/2" U.O.N.

CEILING HTS. TO BE 9'-1 1/8" U.O.N.

ANGLES TO BE 12/12 U.O.N.

UNSPECIFIED HDRS. TO BE 2-2x8 MIN.


 $(\widehat{E})$ :WINDOW MEETS OR EXCEEDS THE EGRESS REQUIREMENTS

\* : SAFETY GLASS REQ. PER SECTION R308.4 OF THE RES. CODE OF NYS DBL. JACK STUDS @ ALL LOAD BRG. LINTELS OVER 4' LONG









Department of Public Works 11 South Main Street Pittsford, New York 14534

Permit # B21-000129

Phone: 585-248-6250 FAX: 585-248-6262

## DESIGN REVIEW AND HISTORIC PRESERVATION BOARD REFERRAL OF APPLICATION

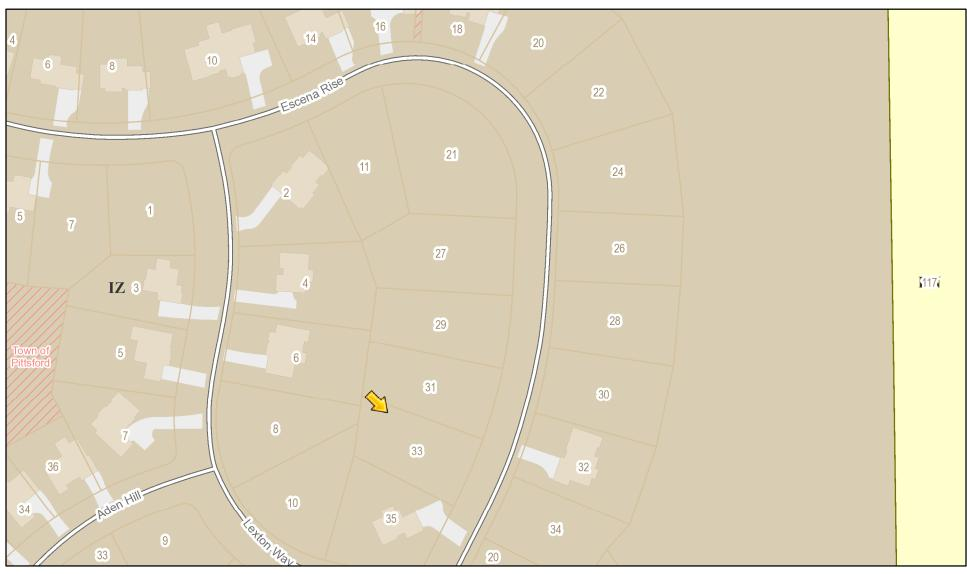
Property Address: 33 Escena Rise PITTSFORD, NY 14534 Tax ID Number: 178.03-5-21 Zoning District: IZ Incentive Zoning Owner: Wilshire Hill LLC Applicant: Wilshire Hill LLC

### Application Type:


- Residential Design Review §185-205 (B)
- Commercial Design Review
- §185-205 (B) Signage
- §185-205 (C)
- Certificate of Áppropriateness §185-197
- Landmark Designation
- §185-195 (2)
- Informal Review

- Build to Line Adjustment §185-17 (B) (2)
- Building Height Above 30 Feet §185-17 (M)
- Corner Lot Orientation
- §185-17 (K) (3)
- Flag Lot Building Line Location §185-17 (L) (1) (c)
- Undeveloped Flag Lot Requirements §185-17 (L) (2)

**Project Description:** Applicant is requesting design review for the construction of a one story single family home. The home will be approximately 2327 square feet and located in the Wilshire Hills Subdivision.



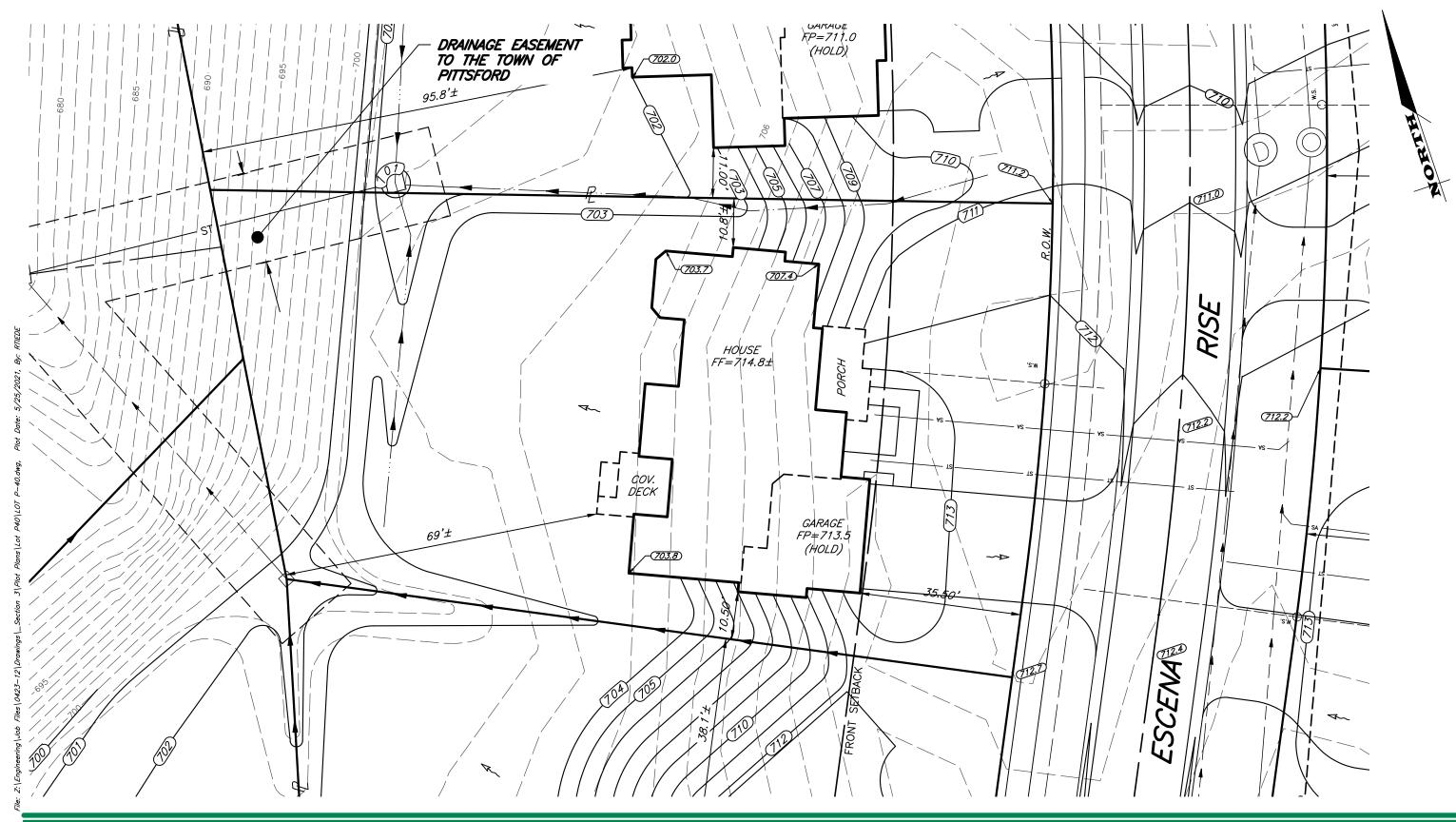
Printed June 17, 2021



Town of Pittsford GIS

The information depicted on this map is representational and should be used for general reference purposes only. No warranties, expressed or implied, are provided for the data or its use or interpretation.







JOB NO:	0423-17
SCALE:	1" = 20'
DRAWN:	RJT
DESIGNED:	RJT
DATE:	5/25/2021

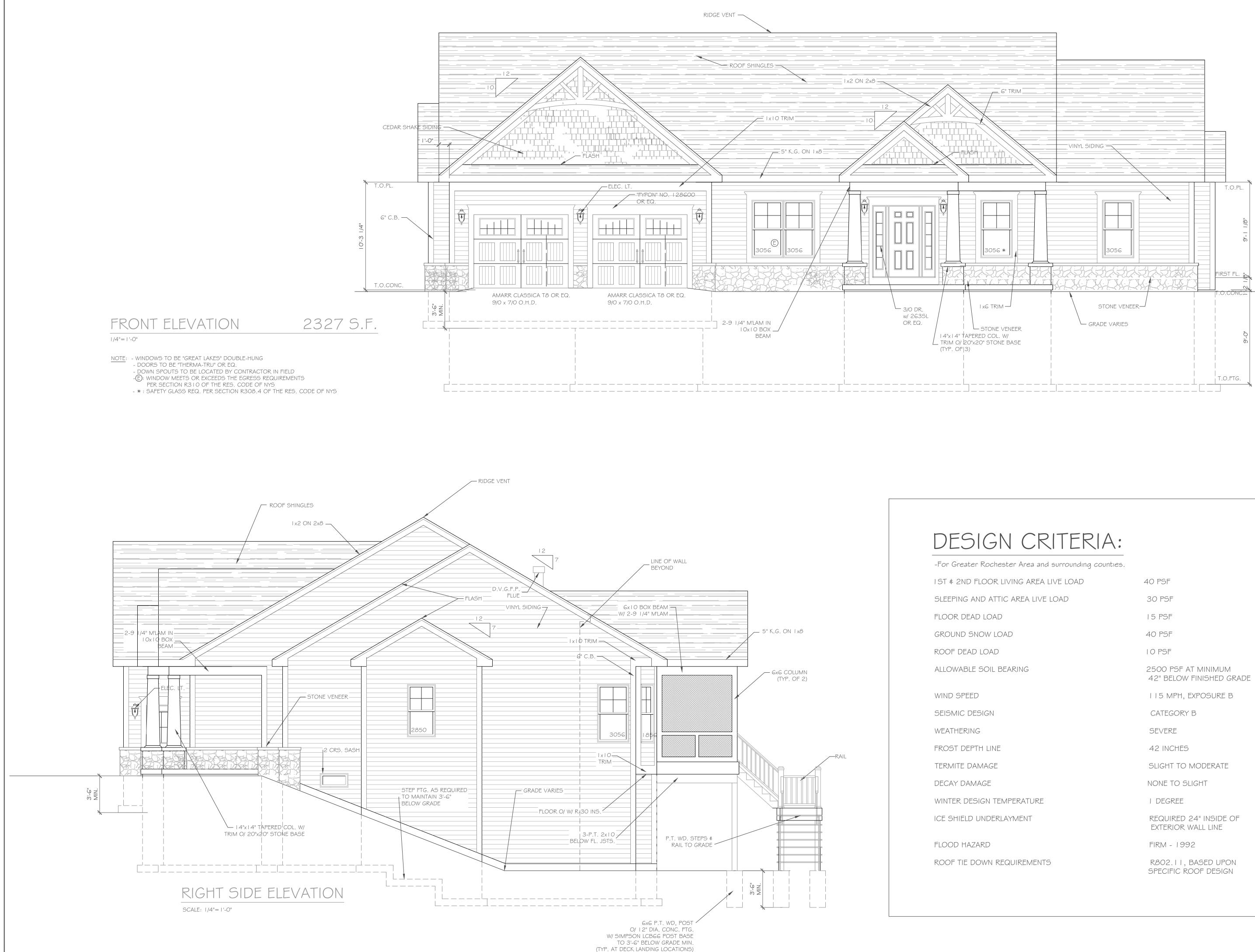
SETBACK	REQUIRED	PROVIDED
FRONT	35'	35.50'
SIDE	10'	10.50'
REAR	20'	69' ±

TITLE:

## **PLOT PLAN - LOT P40**

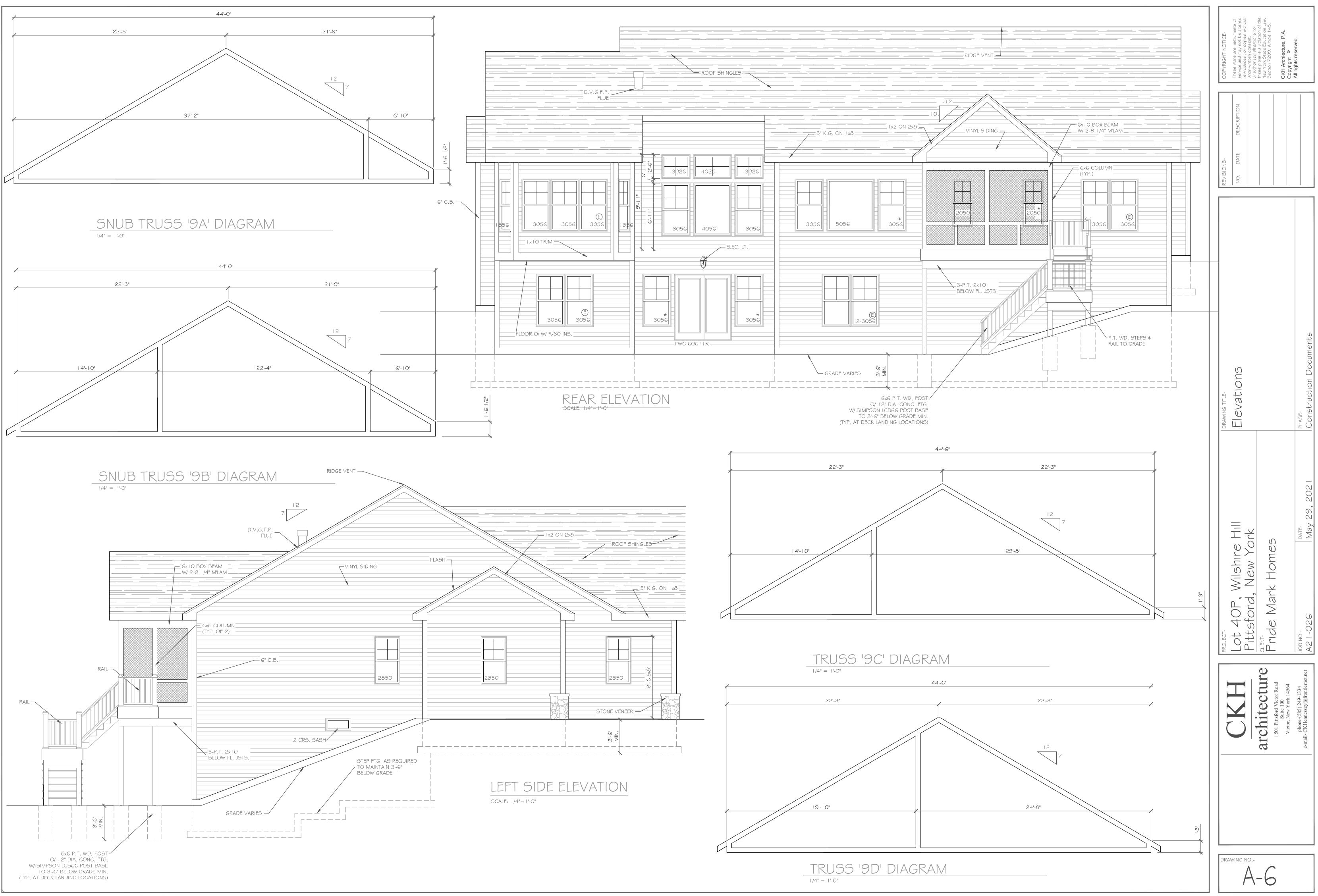
## **WILSHIRE HILL - SECTION 3A**

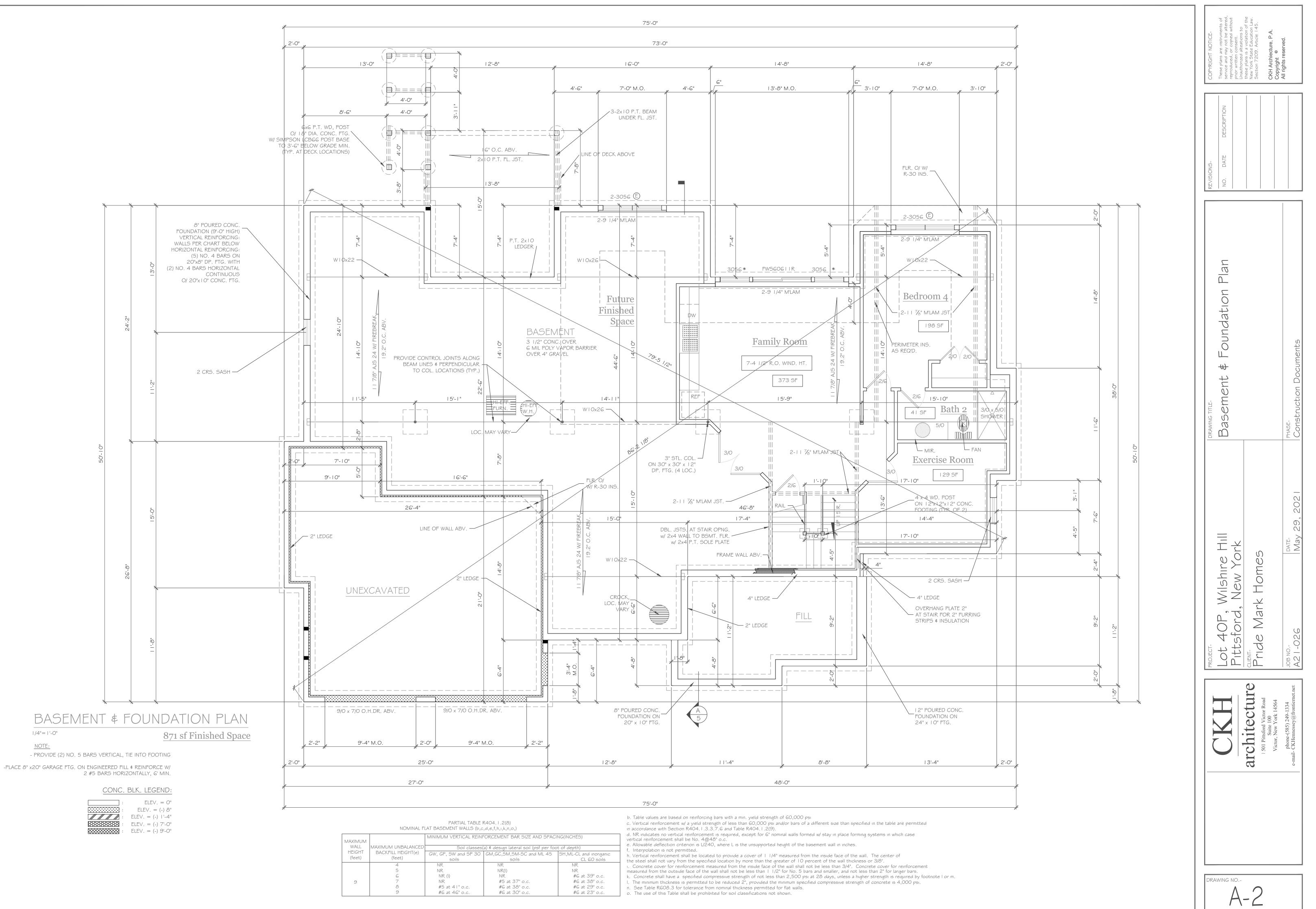
TOWN OF PITTSFORD MONROE COUNTY NEW YORK



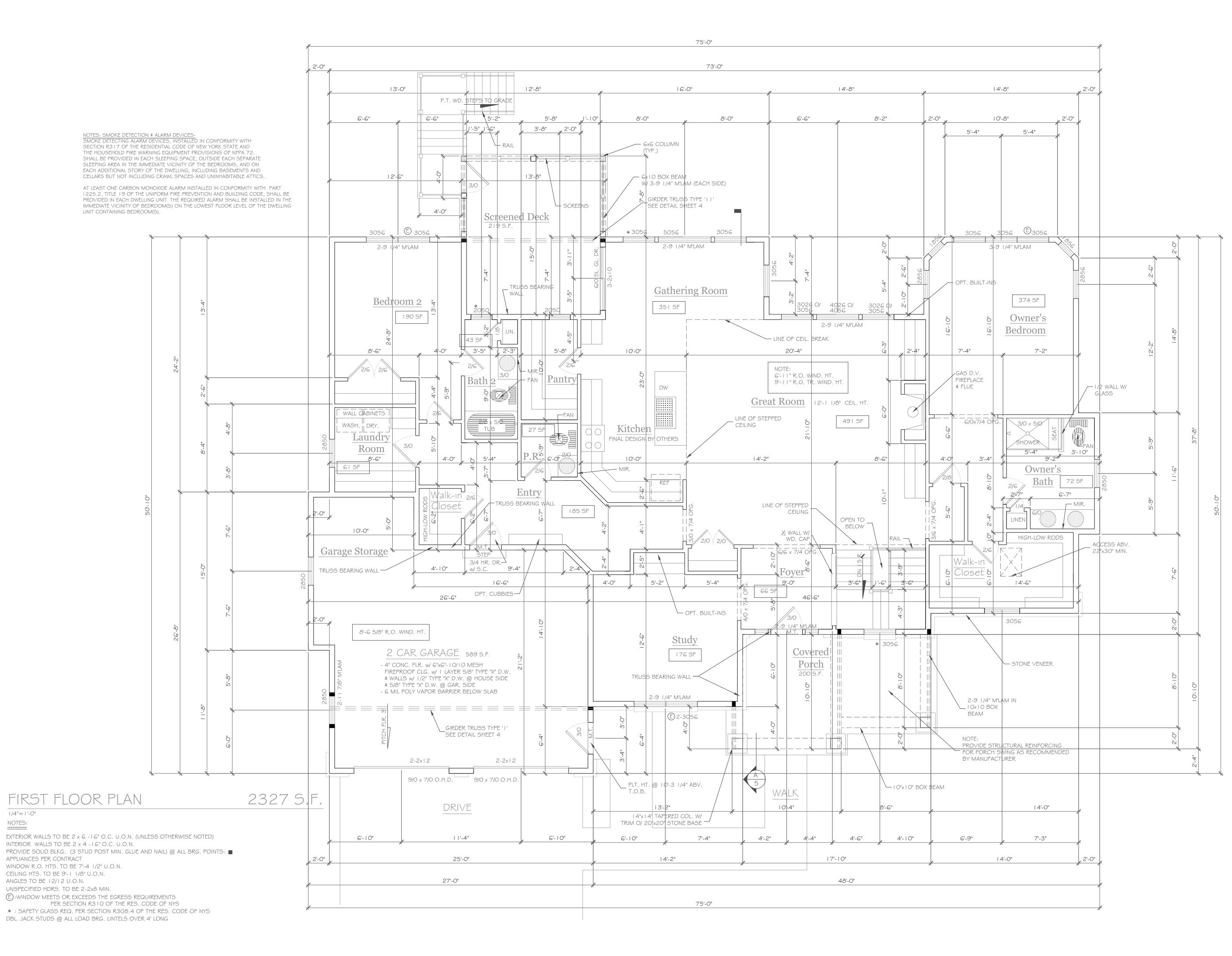
Area and surrounding counties.	
IG AREA LIVE LOAD	40 PSF
REA LIVE LOAD	30 PSF
	15 PSF
	40 PSF
	IO PSF
ING	2500 PSF AT MINIMUM 42" BELOW FINISHED GR
	I I 5 MPH, EXPOSURE B
	CATEGORY B
	SEVERE
	42 INCHES
	SLIGHT TO MODERATE
	NONE TO SLIGHT
RATURE	I DEGREE
1ENT	REQUIRED 24" INSIDE O EXTERIOR WALL LINE
	FIRM - 1992
REMENTS	R802.11, BASED UPON SPECIFIC ROOF DESIGN


Protect- Lot 40P, Wilshine Hill Pittsford, New York Pride Mark Homes A21-026 May 29, 2021 Construction Documents
HII k May 29, 202 I
Prite March Plate March Plate March Plate March





	LAT DASEIMENT WALLS (D,C	,0,0,1,11,1,1,1,1,0,)	
	MINIMUM VERTICAL REINF	ORCEMENT BAR SIZE AND SPACI	NG(INCHES)
ICED			
		a) ‡ design lateral soil (psf per foo	
(e)	GW, GP, SW and SP 30	GM,GC,SM,SM-SC and ML 45	SH,ML-CL and inorganic
	soils	solls	CL 60 soils
	NR	NR	NR
	NR	NR(I)	NR
	NR (I)	NR	#6 at 39" o.c.
	NR	#5 at 37" o.c.	#6 at 38" o.c.
	#5 at 41" o.c.	#6 at 38" o.c.	#6 at 29" o.c.
	#6 at 46" o.c.	#6 at 30" <i>o.c.</i>	#6 at 23" o.c.














Department of Public Works 11 South Main Street Pittsford, New York 14534

Permit # B21-000132

Phone: 585-248-6250 FAX: 585-248-6262

## DESIGN REVIEW AND HISTORIC PRESERVATION BOARD REFERRAL OF APPLICATION

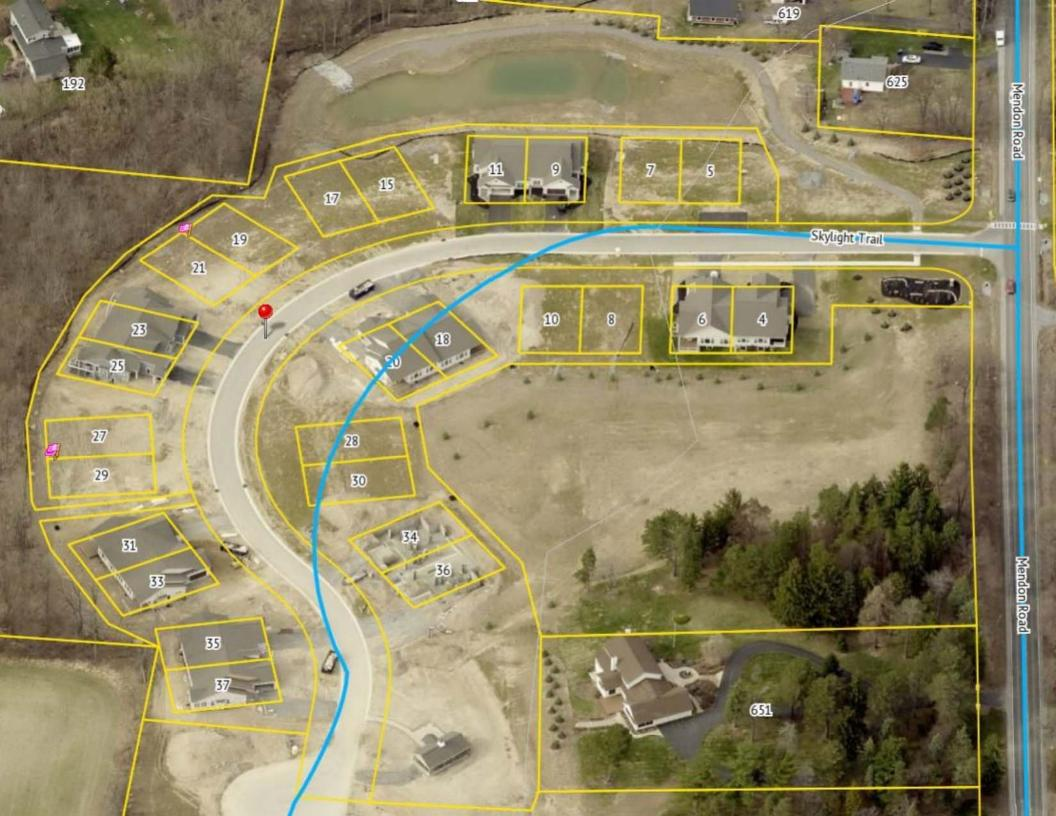
Property Address: 19 & 21 Skylight Trail PITTSFORD, NY 14534 Tax ID Number: 192.06-1-20 Zoning District: RN Residential Neighborhood / RRAA Rural Residential Owner: S & J Morrell, Inc Applicant: S & J Morrell, Inc

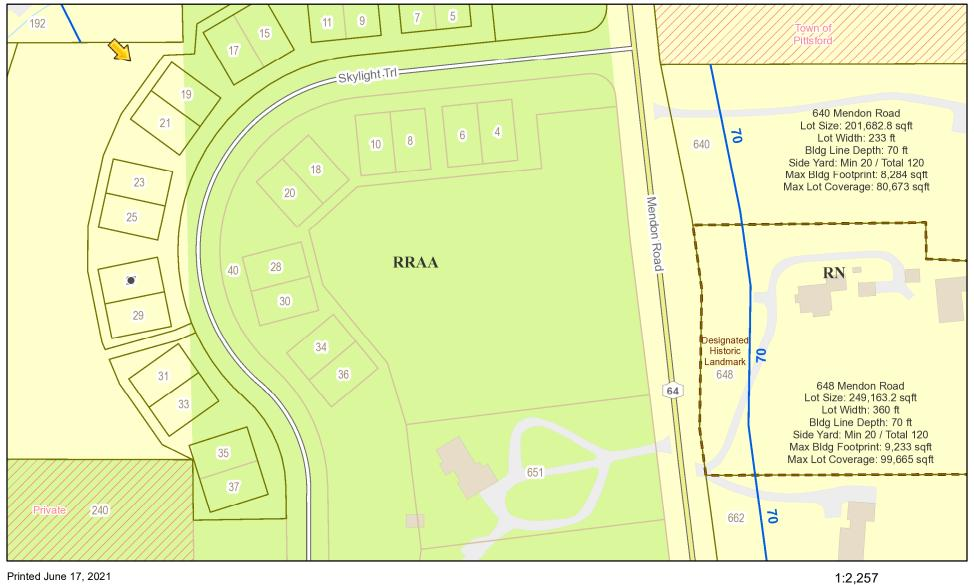
### **Application Type:**

- Residential Design Review §185-205 (B)
- Commercial Design Review §185-205 (B)
- Signage
- §185-205 (C)
- Certificate of Áppropriateness §185-197
- Landmark Designation
- §185-195 (2)
- Informal Review

- Build to Line Adjustment §185-17 (B) (2)
- Building Height Above 30 Feet
- §185-17 (M) Corner Lot Orientation
- §185-17 (K) (3)
- Flag Lot Building Line Location §185-17 (L) (1) (c)
- Undeveloped Flag Lot Requirements
- §185-17 (L) (2)

**Project Description:** Applicant is requesting design review for the proposed construction of a new town home dwelling. The proposed building will consist of 2 attached single family dwellings sharing a common wall. Lot 42 (19 Skylight Trail) will be approximately 1852 sq. ft. and Lot 41 (21 Skylight Trail) will be 2000 sq. ft. The town homes will be located in the new Alpine Ridge Subdivision.





Printed June 17, 2021

The information depicted on this map is representational and should be used for general reference purposes only. No warranties, expressed or implied, are provided for the data or its use or interpretation.

190

50

380 ft

100 m

0

0

95

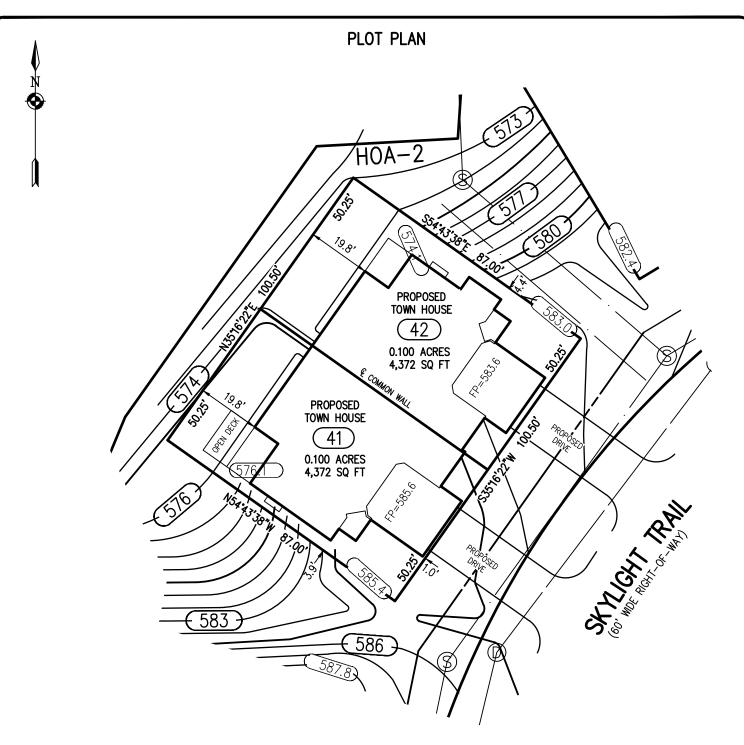
25

Town of Pittsford GIS



Side Load Garage		Cobblestone (CS)	Light Mist (LM)	Navajo Beige (NB)	Khaki Brown (KB)	Boothbay Blue (BB)
v s	Color					
<b>X</b> = Stone Siding	Denotes Buildign Step					
	Carago Door					

Garage Door Dark Oak (DO) Walnut (EW) Mahogany (MA) Dark Oak (DO) Mahogany (MA)



### REFERENCES:

- 1. ABSTRACT OF TITLE WAS NOT PROVIDED FOR THE COMPLETION OF THIS PLAN.
- 2. A PLAN ENTITLED "ALPINE RIDGE SUBDIVISION, SECTION 1, BEING A RE-SUBDIVISION OF THE KEVIN RYAN SUBDIVISION, AS FILED 4/15/2019 IN M.C.C.O. AS LIBER 358 OF MAPS, PAGE 41," FILED AT THE MONROE COUNTY CLERK'S OFFICE IN LIBER 359 OF DEEDS, PAGE 12.

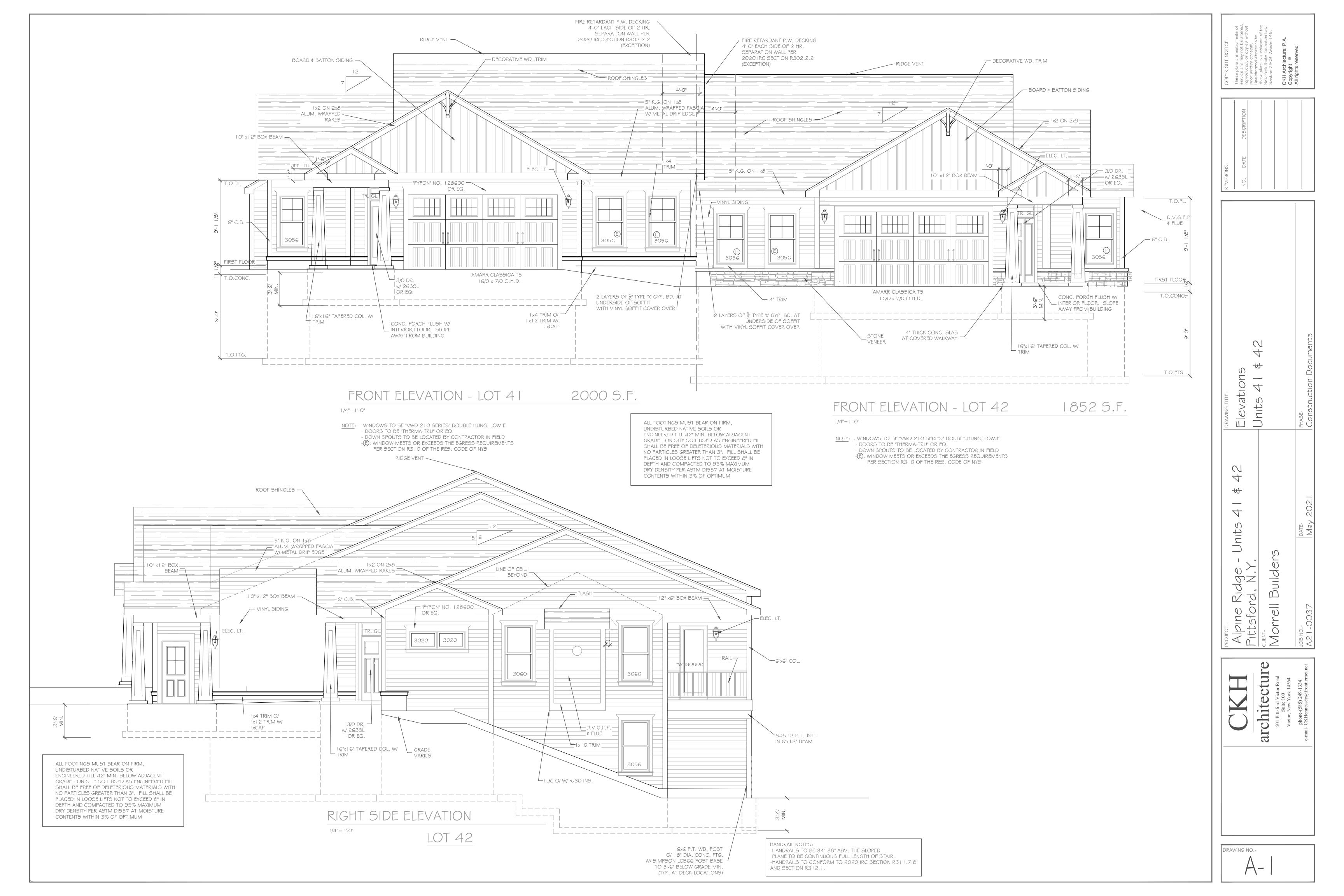
### NOTES:

- 1. PARCEL SUBJECT TO DECLARATION OF CONDITIONS, COVENANTS AND RESTRICTIONS PER LIBER 12353 OF DEEDS, PAGE 575.
- 2. THE BEARING BASE SHOWN HEREON WAS TAKEN FROM REFERENCE 1.

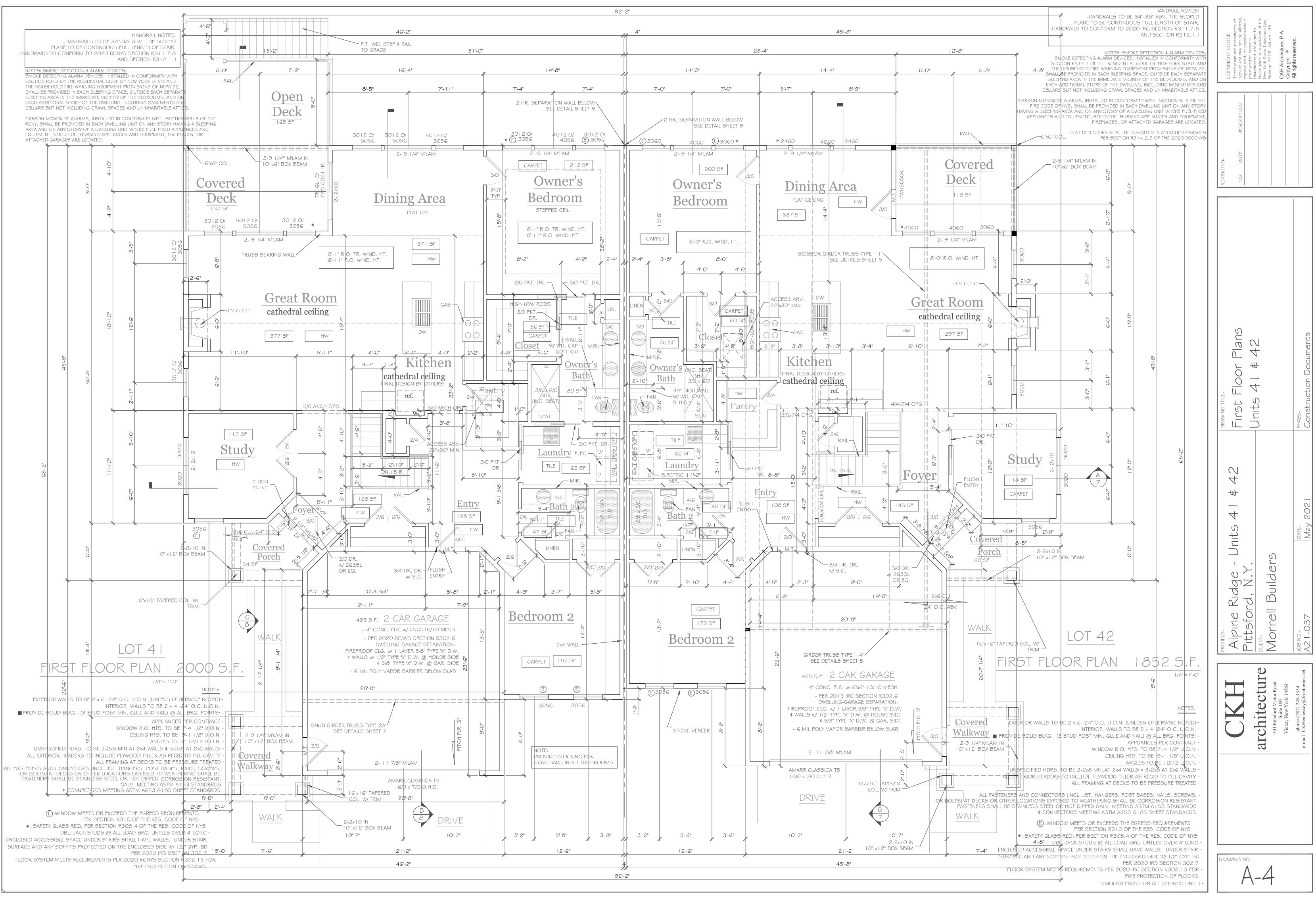
3. SETBACK REQUIREMENTS: FRONT 0' (LOT) 25' (R.O.W.) SIDE 0' REAR 0'

4. GRADING SHOW HEREON WAS TAKEN FROM A PLAN ENTITLED "FINAL SECTION 1 PLANS FOR ALPINE RIDGE SUBDIVISION, GRADING PLAN (SHEET 1 OF 2), PREPARED BY MARATHON ENGINEERING, HAVING JOB NUMBER 0891-17, DRAWING NUMBER C4.0 AND LAST REVISED JUNE 27, 2019.

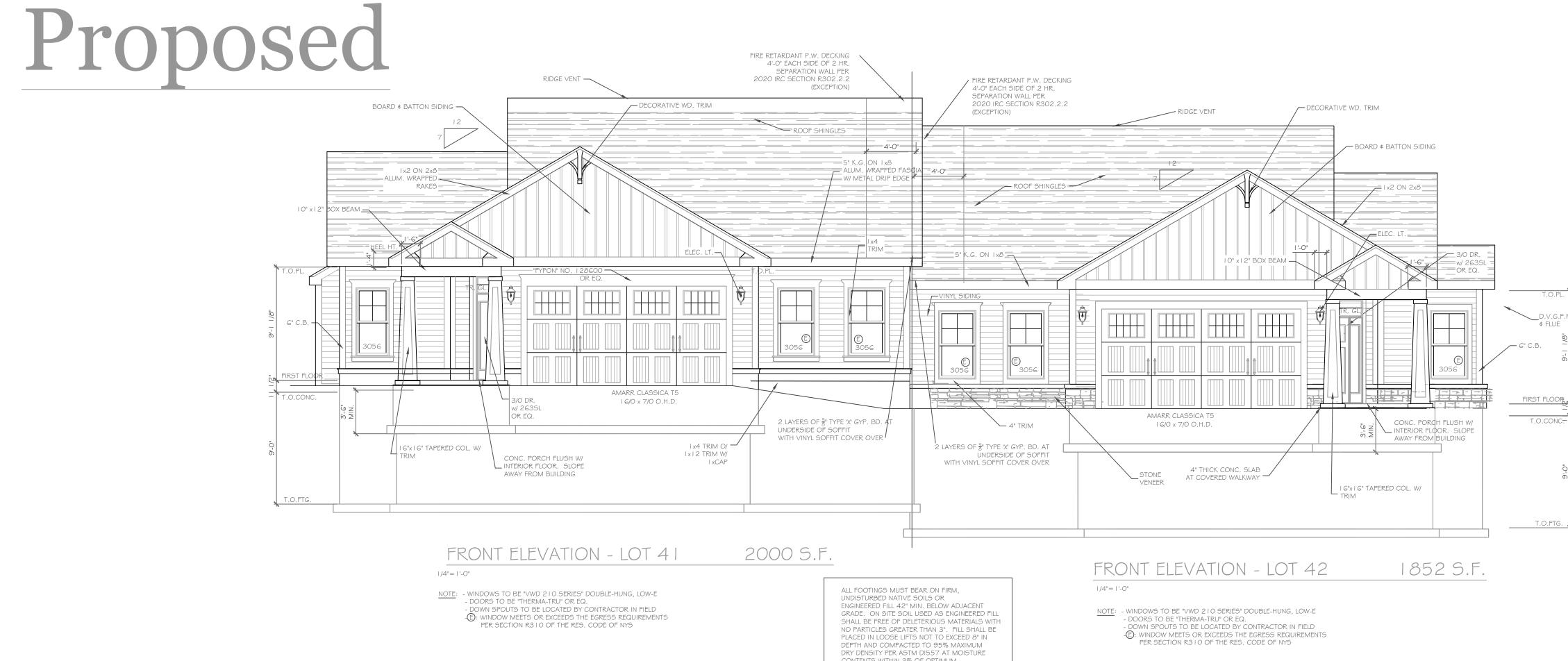
LENDING INSTITUTION LISTED HEREON, AND TO TH THIS MAP AND THE INFORMATION SHOWN HEREON OR TO ANY FUTURE OWNER, TITLE COMPANY, GO' OR SIMILAR INSTRUMENT. COPIES OF THIS SURVEY MAP NOT BEARING THE	HE ASSIGNEES OF THE LENDING INSTITUTION. CEI N IS NOT TO BE USED WITH AN "AFFIDAVIT OF NU VERNMENTAL AGENCY, ATTORNEY, OR LENDING IN	S PREPARED, AND ON HIS BEHALF TO THE TITLE COM STRECATIONS ARE NOT TRANSFERABLE TO ADDITIONAL D CHANGE." BME ASSOCIATES ASSUMES NO LIABILIT STITUTION IN THE EVENT THAT THIS MAP IS USED WIT BOSSED SEAL SHALL NOT BE CONSIDERED TO BE A V. 9, OF THE NEW YORK STATE EDUCATION LAW."	INSTITUTIONS OR SUBSEQUENT OWNERS." Y TO THE PARTIES NOTED HEREON TH AN "AFFIDAVIT OF NO CHANGE,"	OF NEW
BME ASSO	TOWN	& 42 ALPINE RIDGE SUBI		*(*****
INGINERS * SORVETORS * LANDS 10 LIFT BRIDGE LANE EAST FAIRPORT, NEW YORK 14450 PHONE 585-377-7360	COPYRIGHT © 2021 BME Associates	DRAWN BY: CMM DATE: 6-01-21	SCALE: 1"=30' DWG NO: 2688-13	LAND SURV.



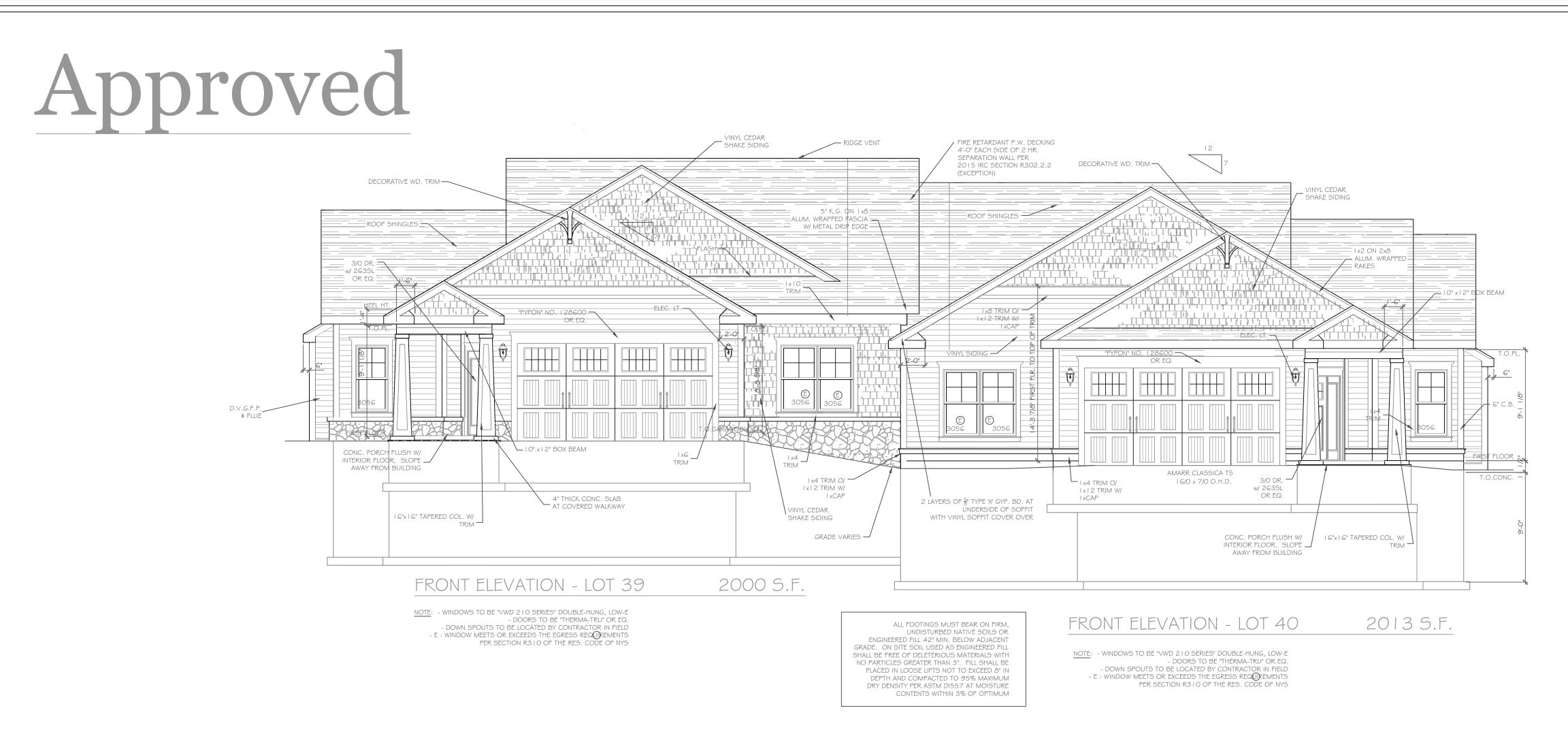


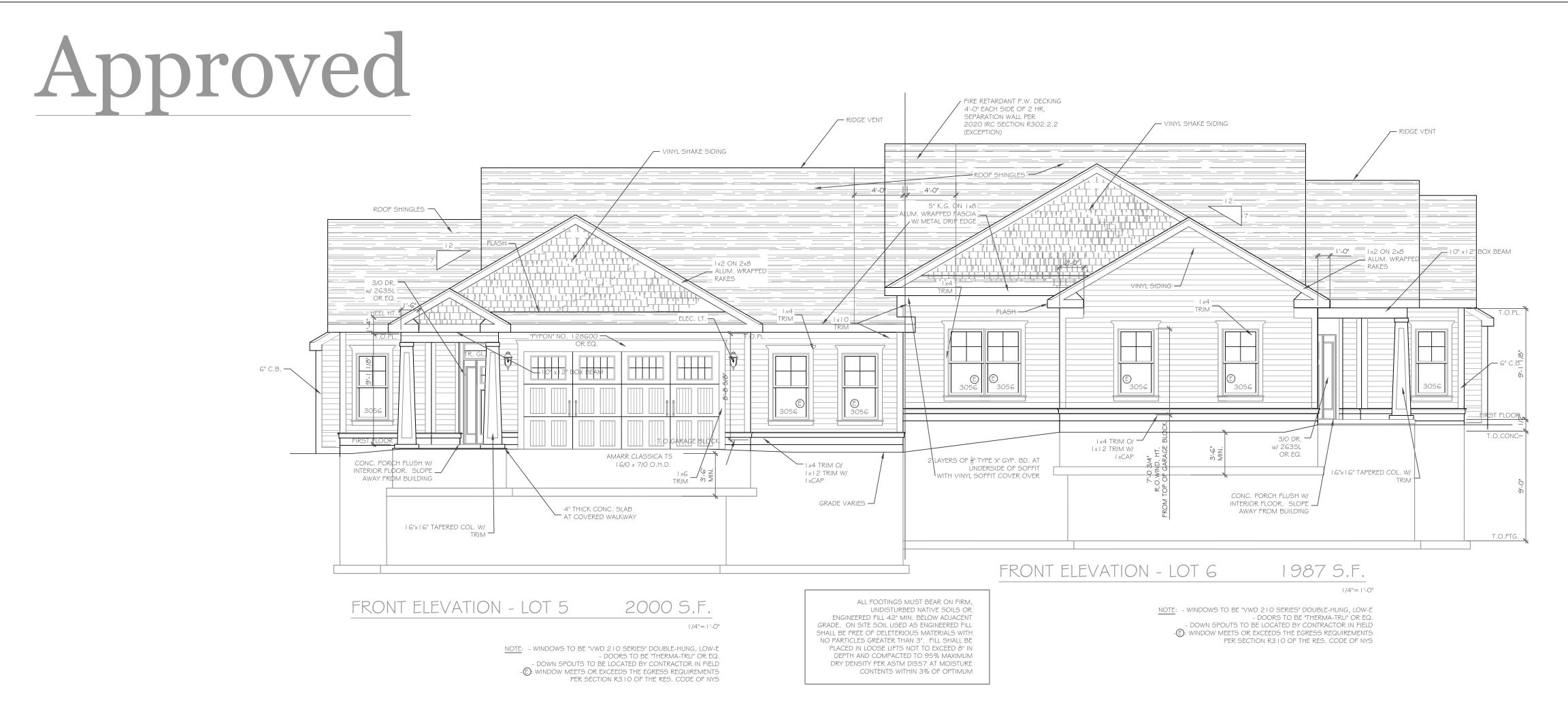







### CONTENTS WITHIN 3% OF OPTIMUM







Department of Public Works 11 South Main Street Pittsford, New York 14534

Permit # B21-000130

Phone: 585-248-6250 FAX: 585-248-6262

## DESIGN REVIEW AND HISTORIC PRESERVATION BOARD REFERRAL OF APPLICATION

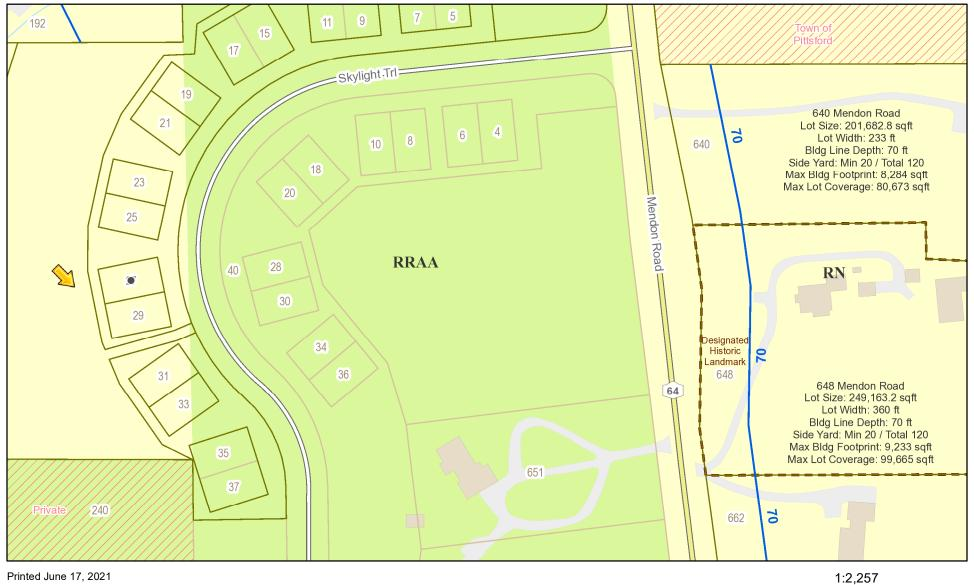
Property Address: 27 & 29 Skylight Trail PITTSFORD, NY 14534 Tax ID Number: 192.06-1-16 Zoning District: RN Residential Neighborhood Owner: S & J Morrell, Inc Applicant: S & J Morrell, Inc

### **Application Type:**

- Residential Design Review §185-205 (B)
- Commercial Design Review
- §185-205 (B)
   Signage
- §185-205 (C)
- Certificate of Áppropriateness §185-197
- Landmark Designation
- §185-195 (2)
- Informal Review

- Build to Line Adjustment §185-17 (B) (2)
- Building Height Above 30 Feet §185-17 (M)
- Corner Lot Orientation
- §185-17 (K) (3)
- Flag Lot Building Line Location §185-17 (L) (1) (c)
- Undeveloped Flag Lot Requirements
- §185-17 (L) (2)

**Project Description:** Applicant is requesting design review for the proposed construction of a new town home dwelling. The proposed building will consist of 2 attached single family dwellings sharing a common wall. Lot 38 (27 Skylight Trail) will be approximately 1987 sq. ft. and Lot 37 (29 Skylight Trail) will be 2000 sq. ft. The town homes will be located in the new Alpine Ridge Subdivision.



Printed June 17, 2021

The information depicted on this map is representational and should be used for general reference purposes only. No warranties, expressed or implied, are provided for the data or its use or interpretation.

190

50

380 ft

100 m

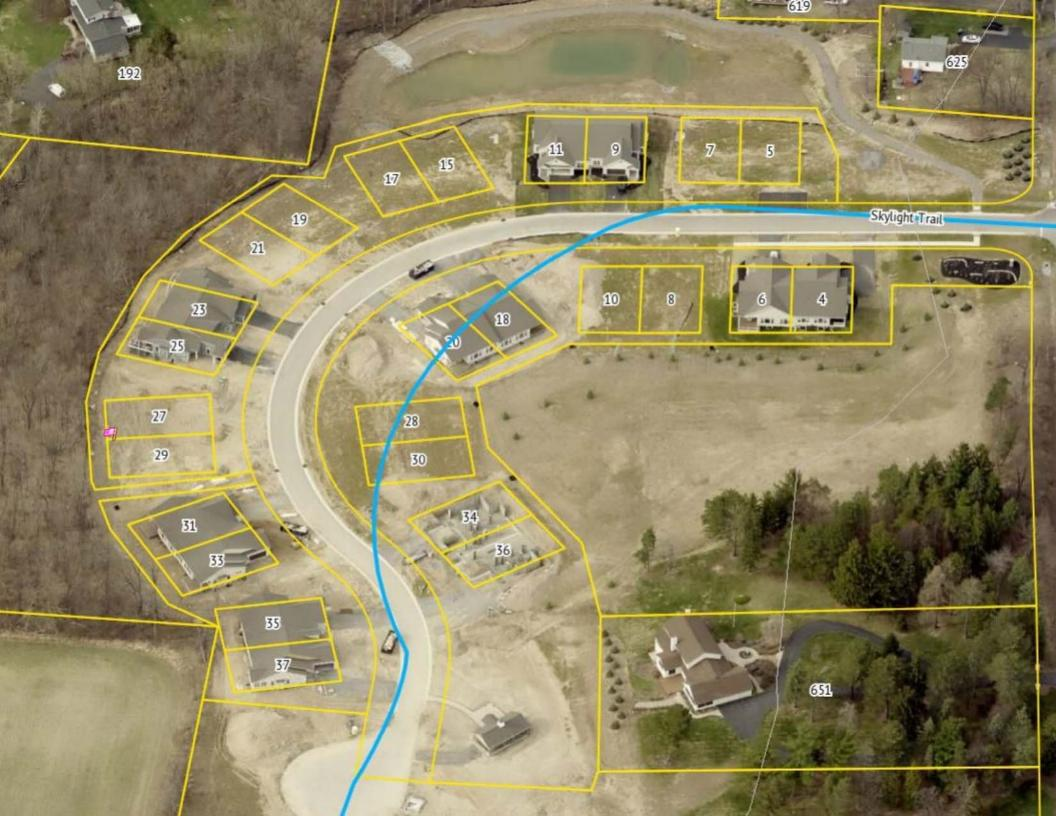
0

0

95

25

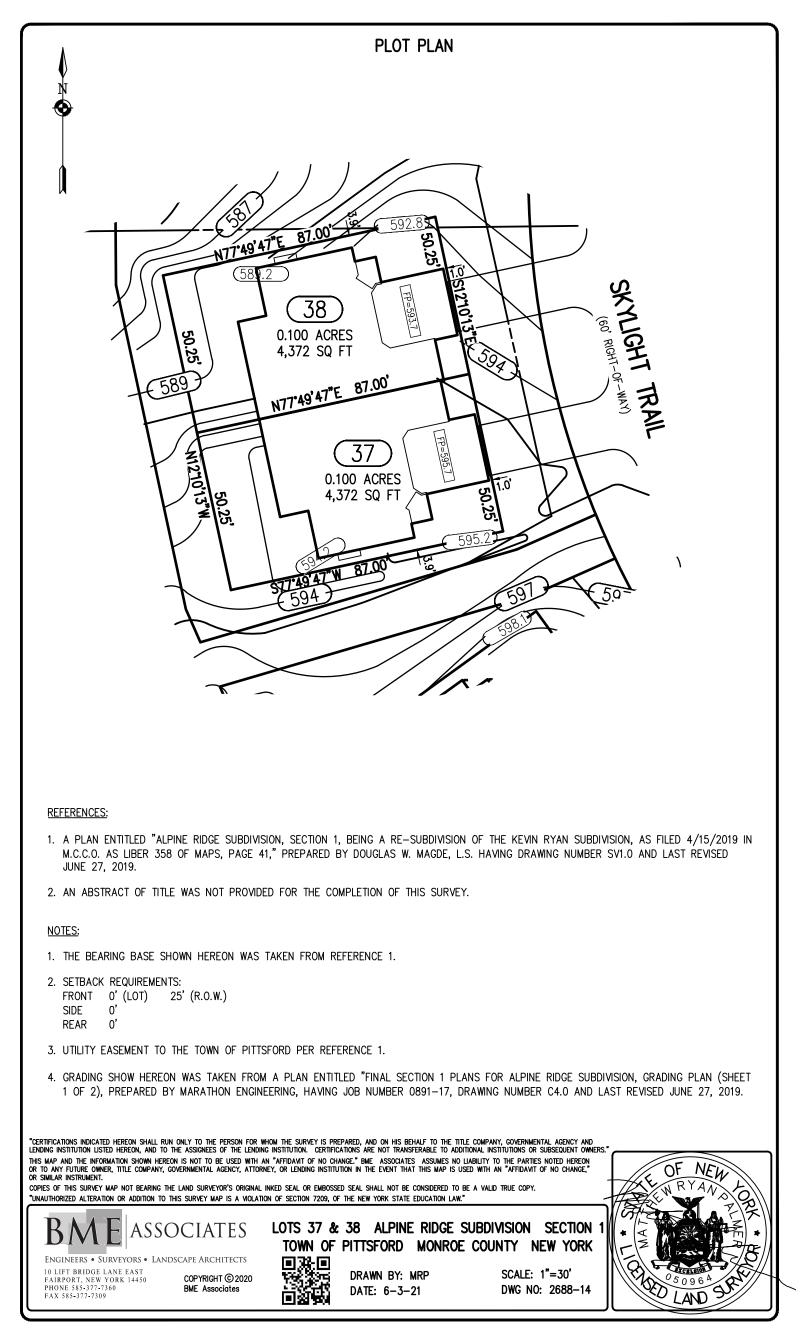
Town of Pittsford GIS

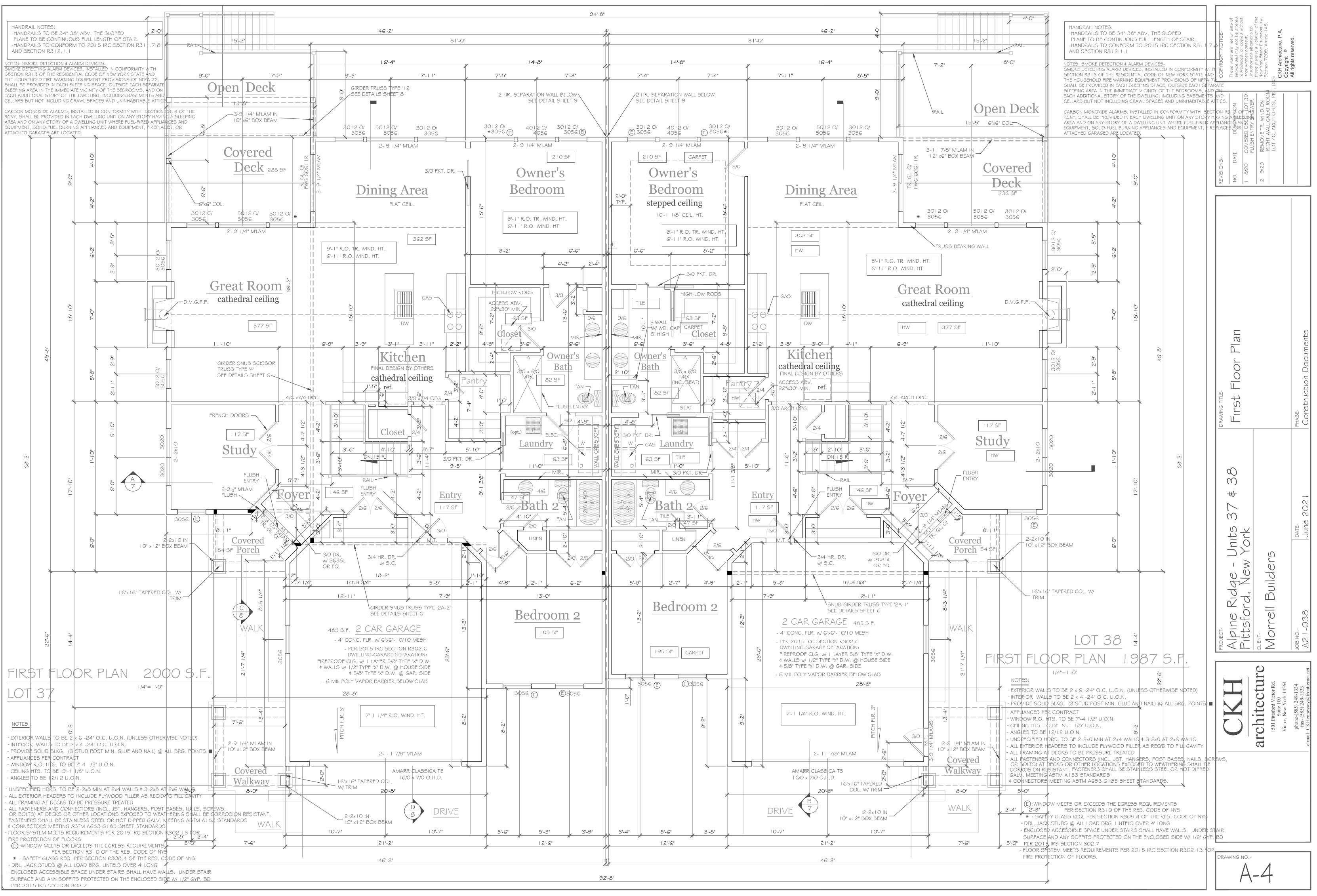


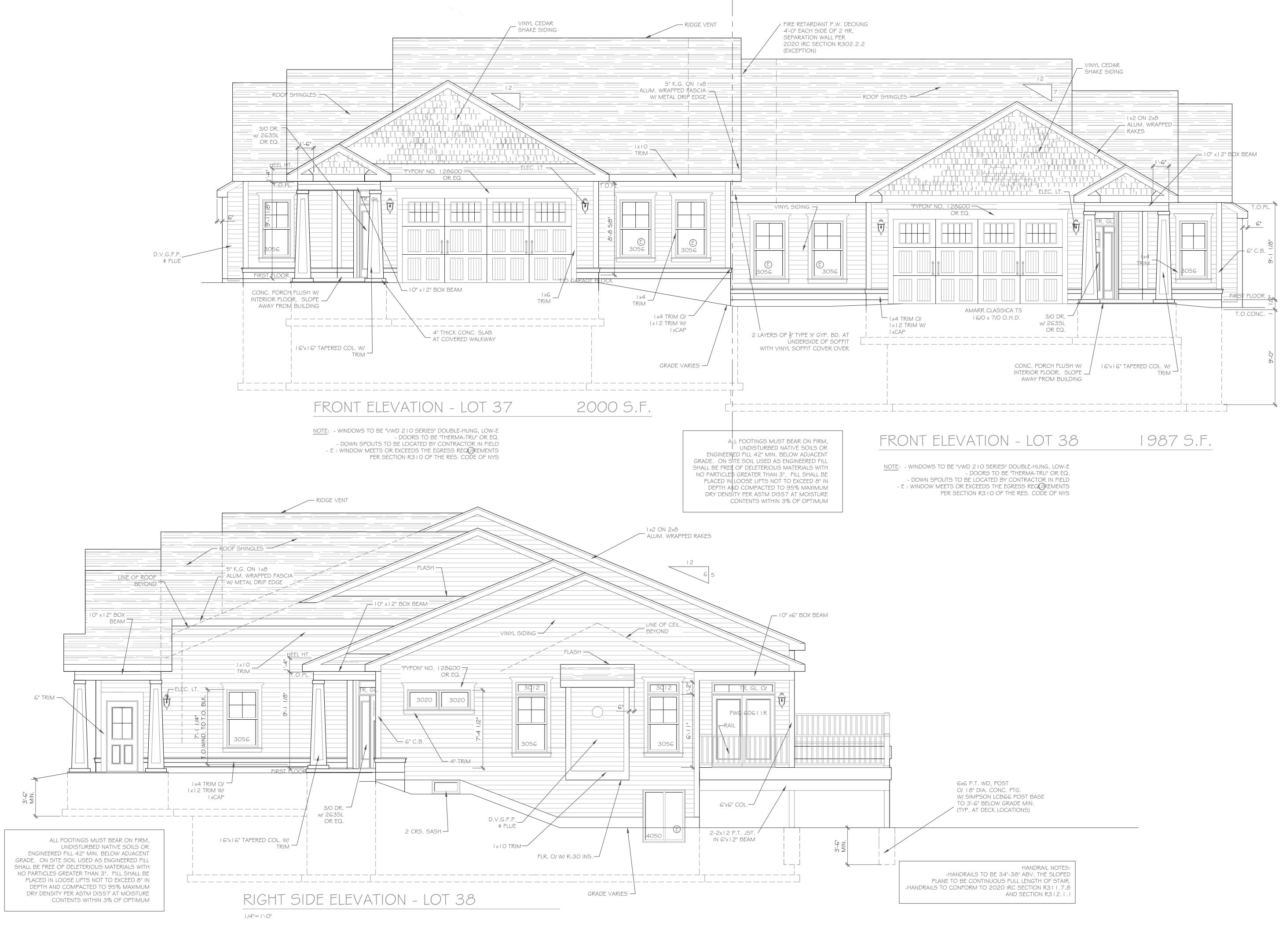


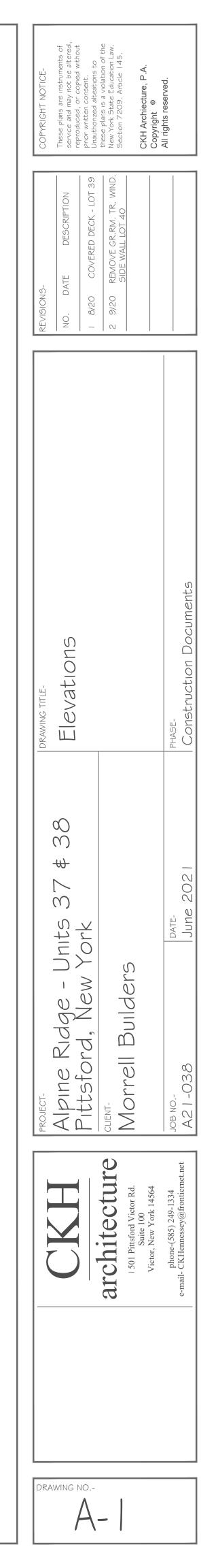
😠 = Side Load Garage		Cobblestone (CS)	Light Mist (LM)	Navajo Beige (NB)	Khaki Brown (KB)	Boothbay Blue (BB)
v s	Color					
<b>X</b> = Stone Siding	Denotes Buildign Step					
	Carago Door					

Garage Door Dark Oak (DO) Walnut (EW) Mahogany (MA) Dark Oak (DO) Mahogany (MA)

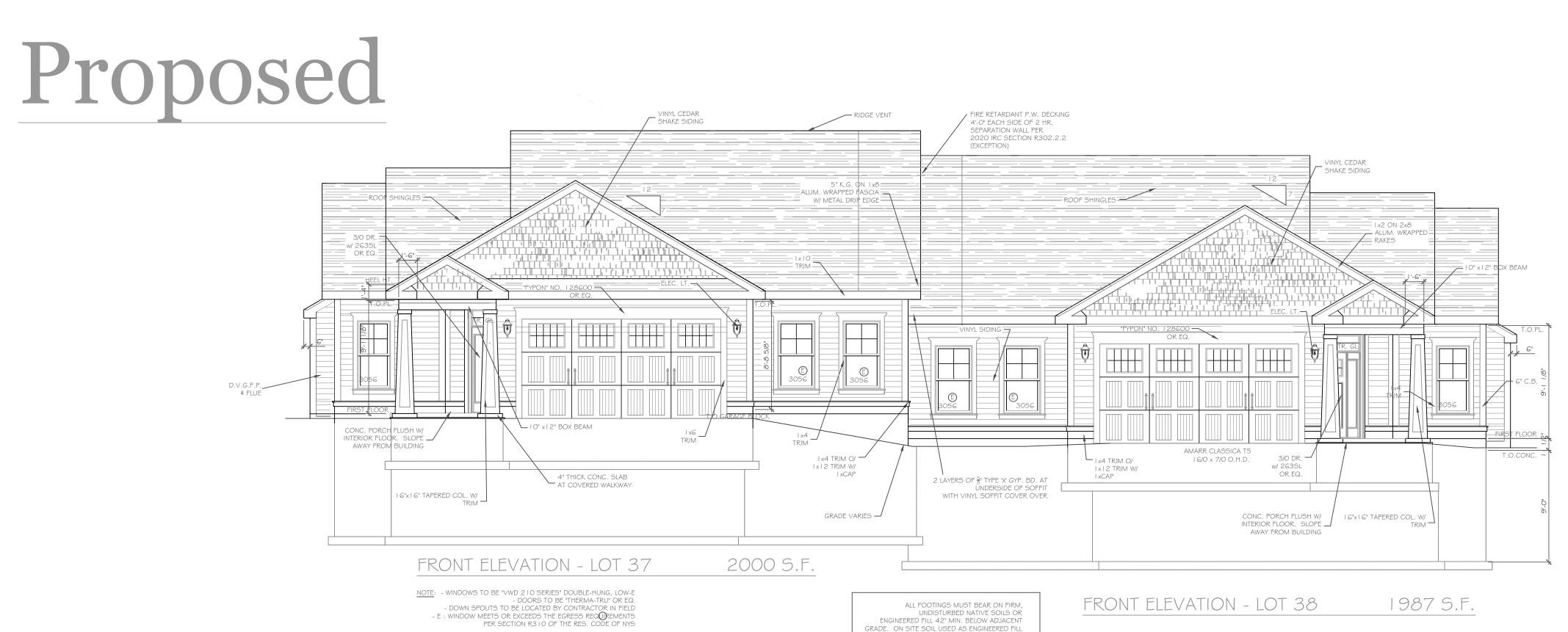








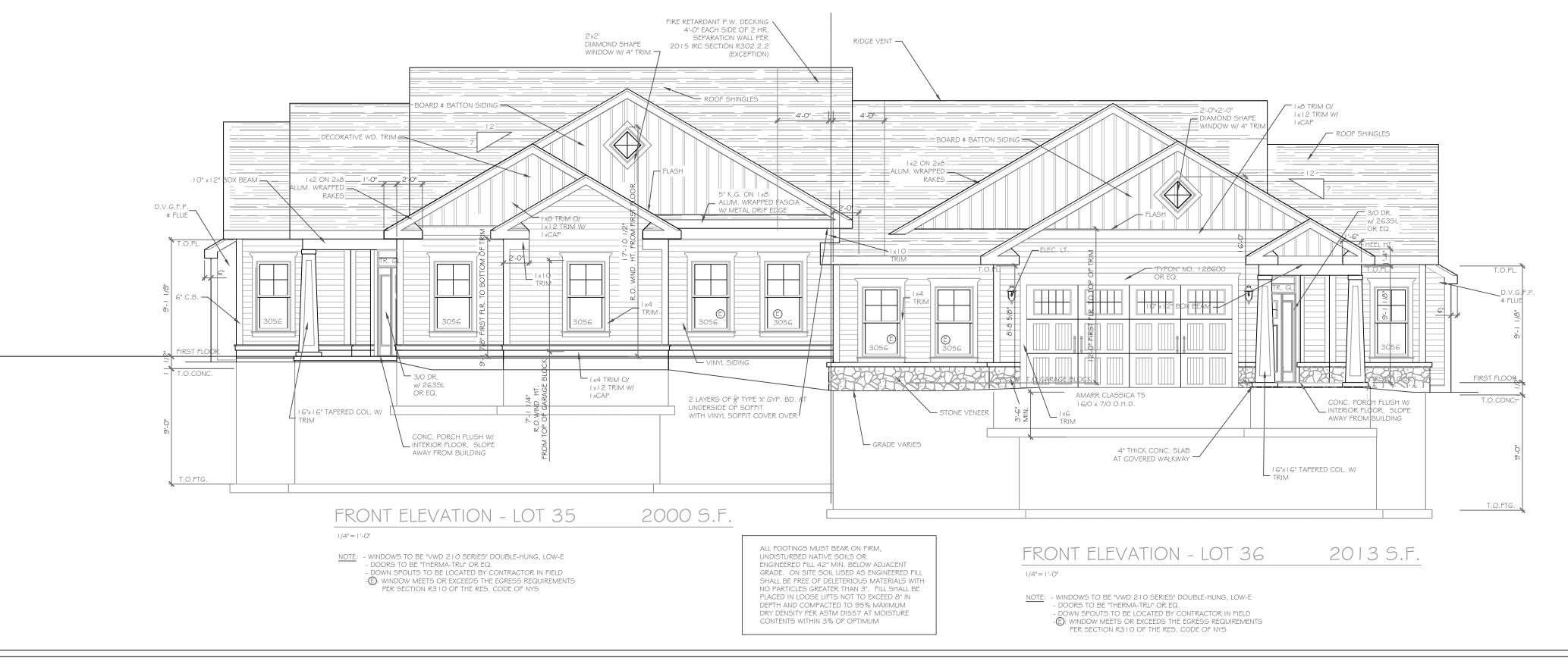




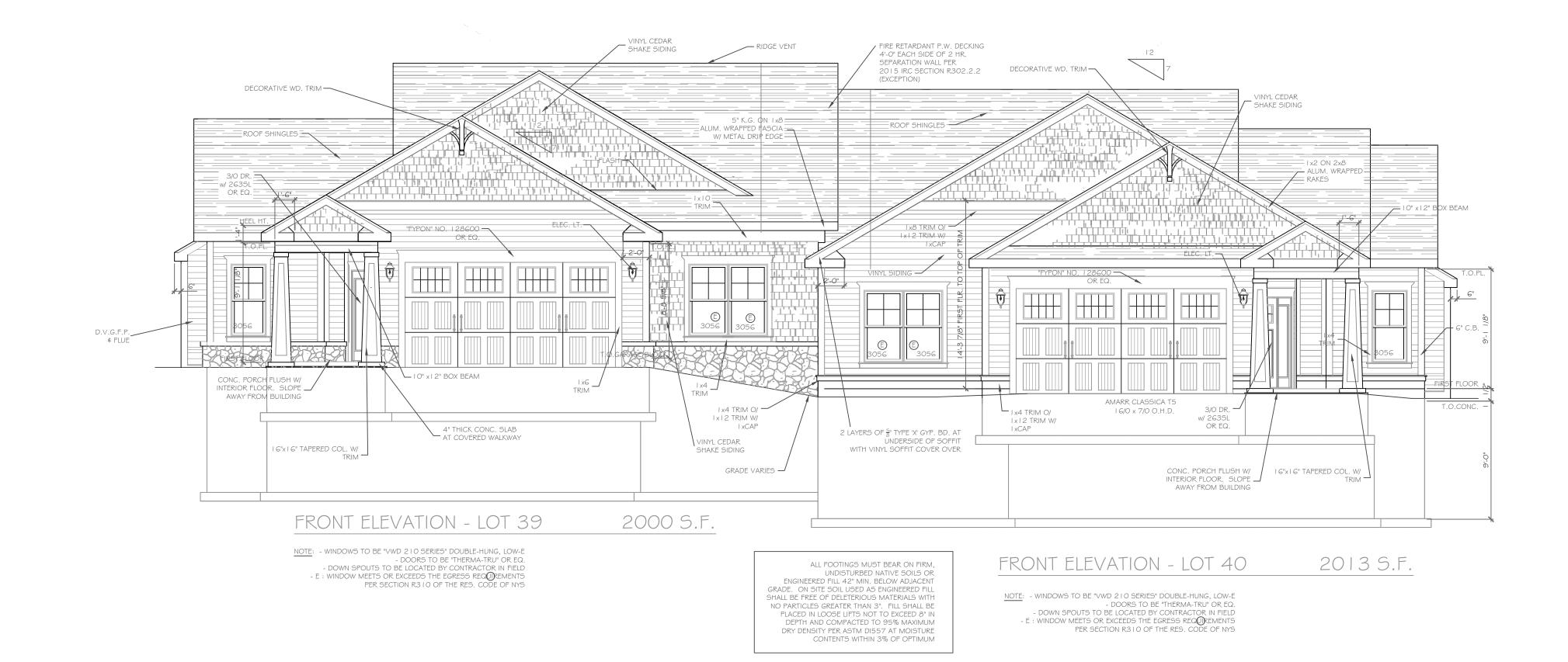
NOTE: - WINDOWS TO BE "VWD 2 I O SERIES" DOUBLE-HUNG, LOW-E - DOORS TO BE "THERMA-TRU" OR EQ. - DOWN SPOUTS TO BE LOCATED BY CONTRACTOR IN FIELD - E : WINDOW MEETS OR EXCEEDS THE EGRESS REQUEMENTS PER SECTION R3 I O OF THE RES. CODE OF NYS


SHALL BE FREE OF DELETERIOUS MATERIALS WITH NO PARTICLES GREATER THAN 3". FILL SHALL BE PLACED IN LOOSE LIFTS NOT TO EXCEED 8" IN DEPTH AND COMPACTED TO 95% MAXIMUM DRY DENSITY PER ASTM DI557 AT MOISTURE CONTENTS WITHIN 3% OF OPTIMUM

# Approved



# Approved





# **Town of Pittsford**

Department of Public Works 11 South Main Street Pittsford, New York 14534

Permit # C21-000032

Phone: 585-248-6250 FAX: 585-248-6262

# DESIGN REVIEW AND HISTORIC PRESERVATION BOARD REFERRAL OF APPLICATION

Property Address: 519 Allens Creek Road ROCHESTER, NY 14618 Tax ID Number: 137.20-2-5 Zoning District: SRAA Suburban Residential Owner: Allendale Columbia School Applicant: The Pike Co.

## **Application Type:**

- Residential Design Review §185-205 (B)
- Commercial Design Review §185-205 (B)
- Signage
- §185-205 (C)
- Certificate of Appropriateness §185-197
- Landmark Designation
- §185-195 (2)
- Informal Review

- Build to Line Adjustment §185-17 (B) (2)
- Building Height Above 30 Feet §185-17 (M)
- Corner Lot Orientation
- §185-17 (K) (3)
- Flag Lot Building Line Location §185-17 (L) (1) (c)
- Undeveloped Flag Lot Requirements §185-17 (L) (2)

**Project Description:** Applicant is requesting design review for the addition to Allendale Columbia School. The addition will be approximately 2080 square feet and will be utilized as a class room and childcare room.

Meeting Date: June 24, 2021



May 26, 2021

Mr. Doug Derue Director of Planning, Zoning and Development Town of Pittsford 11 South Main St. Pittsford, NY 14534

RE: Addition to Allendale Columbia School

Dear Doug:

Enclosed please find information related to our application to the Design Review & Historic Preservation Board for the proposed addition to Allendale Columbia School. We are requesting to be on the agenda for June 10, 2021.

We are enclosing the following:

- DRHP application
- Initial Building Permit Application
- Aerial photo of the site indicating the location of the addition
- Site and Grading plan
- Architectural drawing showing the floor plan, elevations, a rendering and photos of the existing context
- An image of the proposed brick to be used

We trust this information will help the board in developing their understanding of the intent of the project and out goal to provide a building that blends seamlessly with the existing architectural context.


Very truly yours,

MAR.

Trevor M. Harrison, AIA

Enclosure(s)

Copy: Pike, David Dworkin, BME



# DESIGN REVIEW & HISTORIC PRESERVATION BOARD APPLICATION

11 S. Main Street – Pittsford, NY 14534 – 248-6260

Property Owner:	Allendale Columbia	
Name(s) of Prop	erty Owner(s): David Dworkin	
	nt: Trevor Harrison - HBT Architects	
Telephone Number	244 2575	586-0490
	(Owner)	(Applicant)
Email Address:	tharrison@hbtarchitects.com	

# PLEASE CHECK ONE

**REQUEST FOR APPROVAL** (Please provide a brief description of the project.)

**REQUEST FOR INFORMAL REVIEW** (Please provide a brief description of the project.)

Request for design review of a one story, 2080 sf classroom and childcare addition to Allendale Columbia School,

### **APPLICANT MUST PROVIDE:**

- Building Permit Application
- One set of architectural drawings in PDF form (Elevations, Floor Plans, and Sections)
- Plot Map/Tape Map showing location of addition

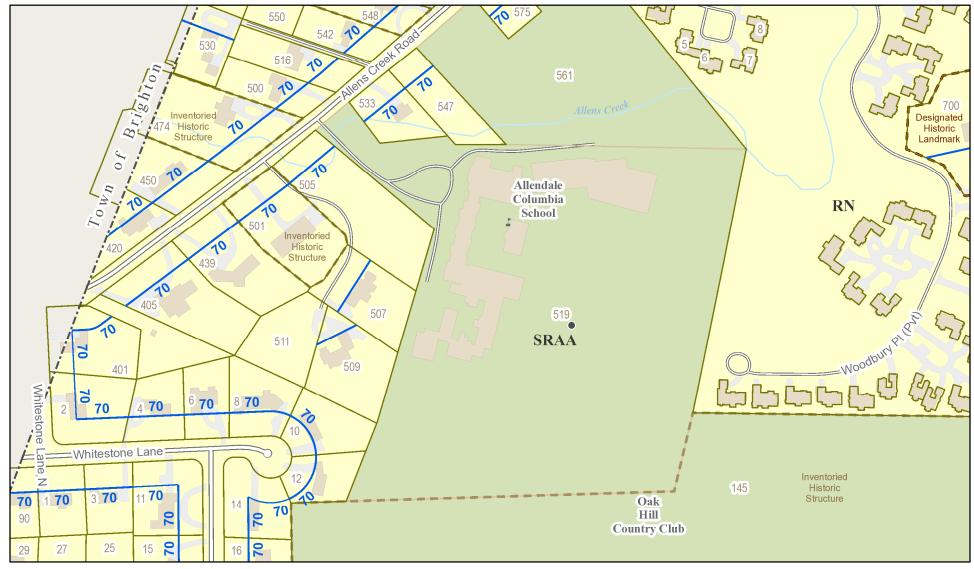
\*These documents must be submitted by the deadline or the application will be held from the agenda and placed on the following Design and Review meeting.\*

### **RECOMMENDED:**


- Pictures showing the location of the construction
- Samples of materials that will be used in construction

For Official Use Only				
Received By Re	eceived Date	Meeting Date		

# **RN** Residential Neighborhood Zoning



Printed June 17, 2021

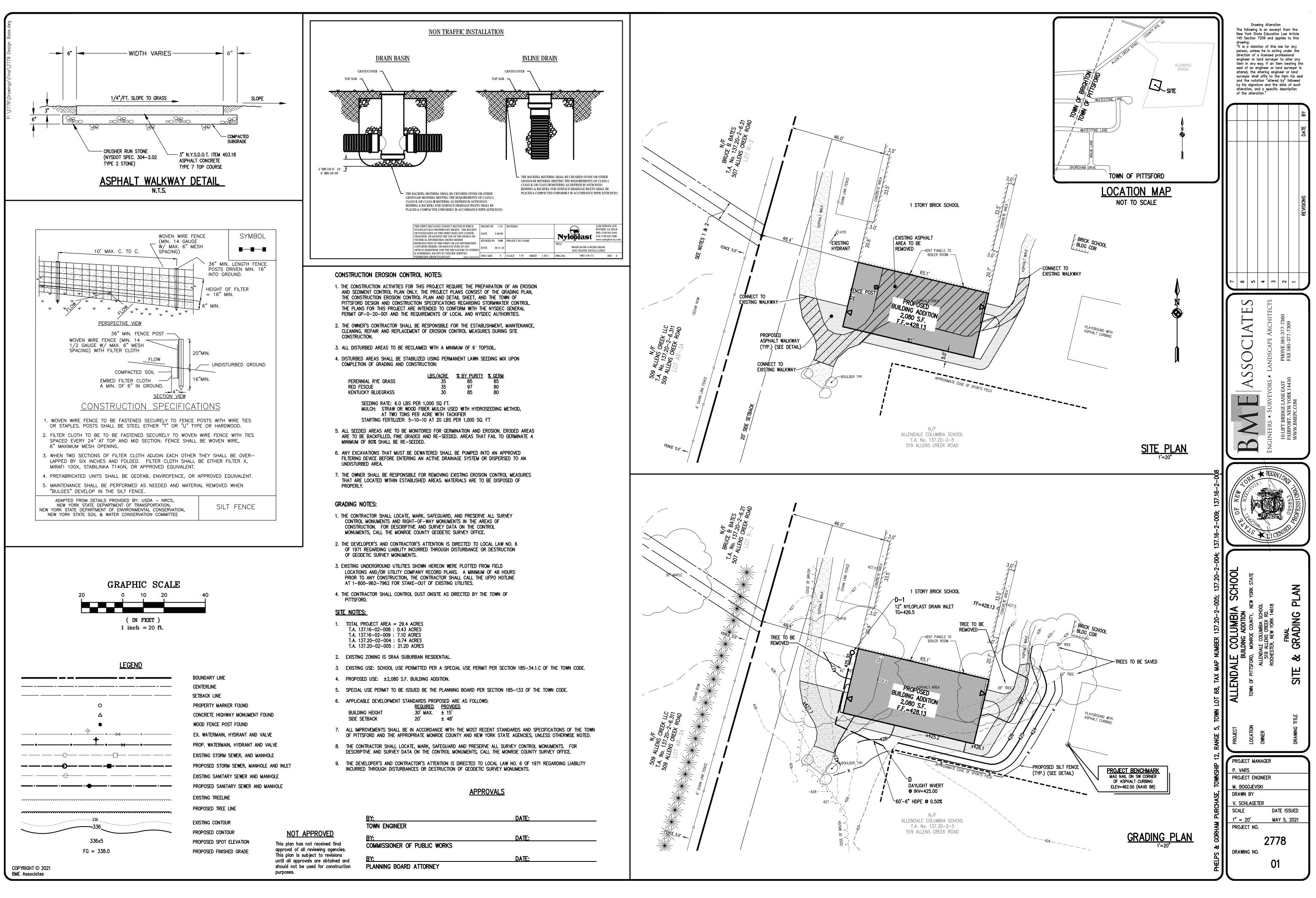


Town of Pittsford GIS

The information depicted on this map is representational and should be used for general reference purposes only. No warranties, expressed or implied, are provided for the data or its use or interpretation.



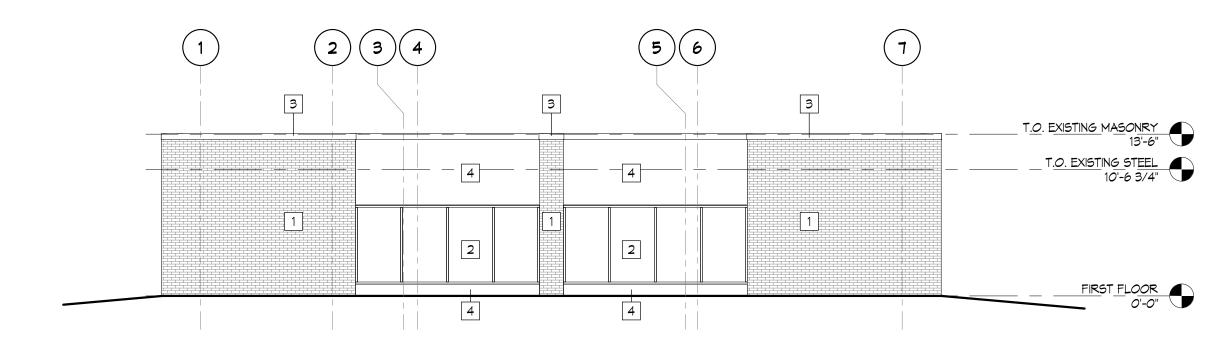




	DATE:	
	DATE:	
WORKS		
	DATE:	
Υ		

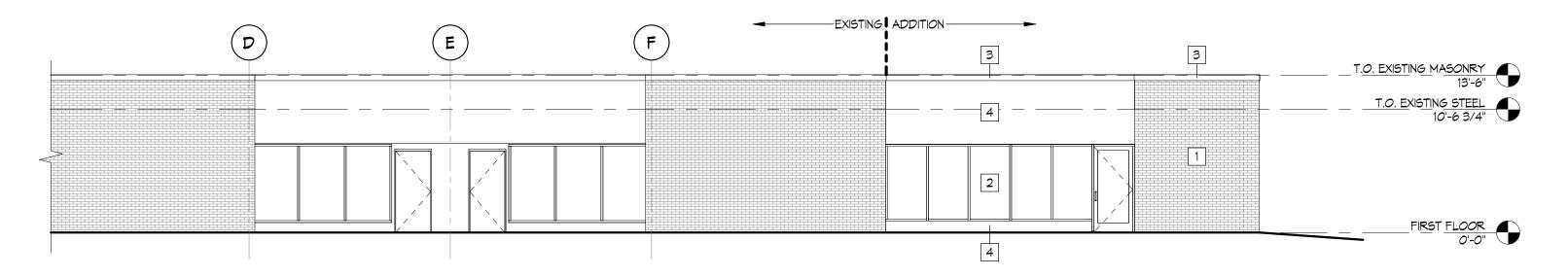


EXISTING VIEW FROM ENTRY GATE



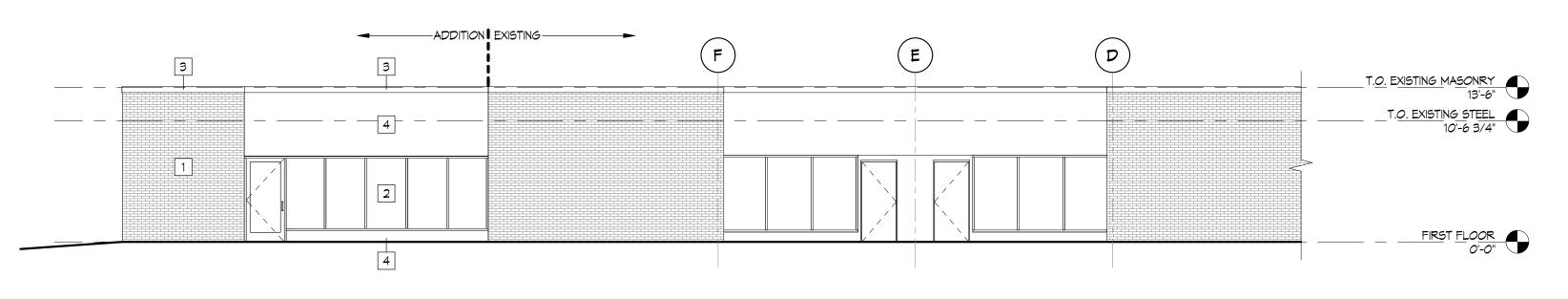
# **EAST ELEVATION**

1/8" = 1'-0"



# **SOUTH ELEVATION**

1/8" = 1'-0"



# **NORTH ELEVATION** 1/8" = 1'-0"

hbt ARCHITECTS

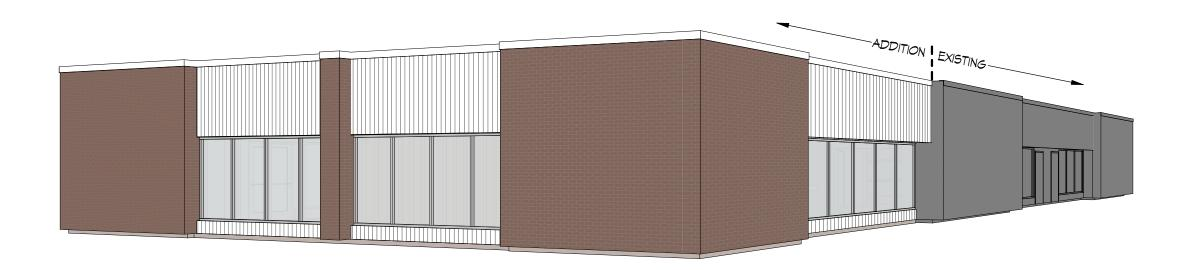
CONCEPT DESIGN 06/01/2021



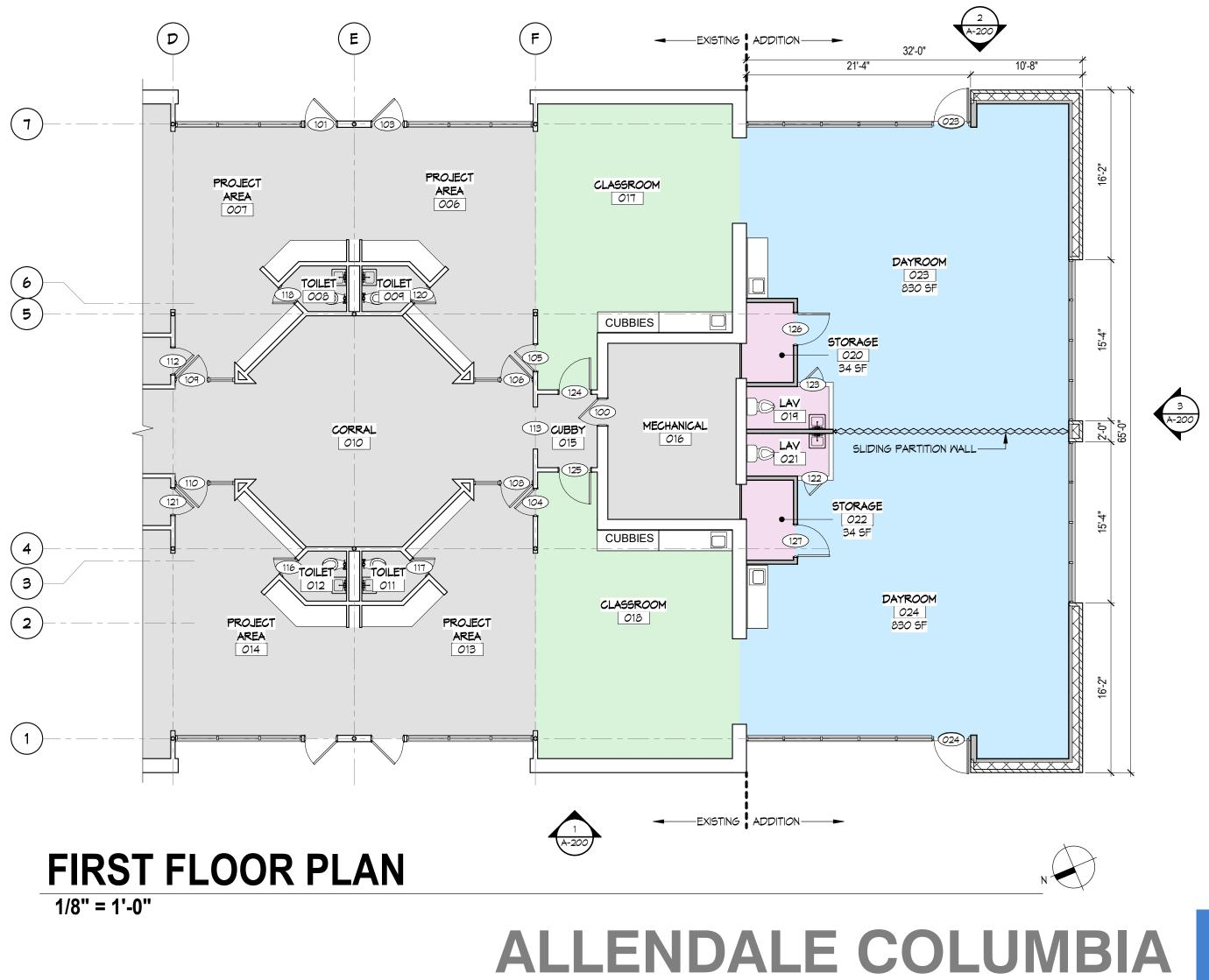
EXISTING VIEW FROM SOUTH WEST CORNER

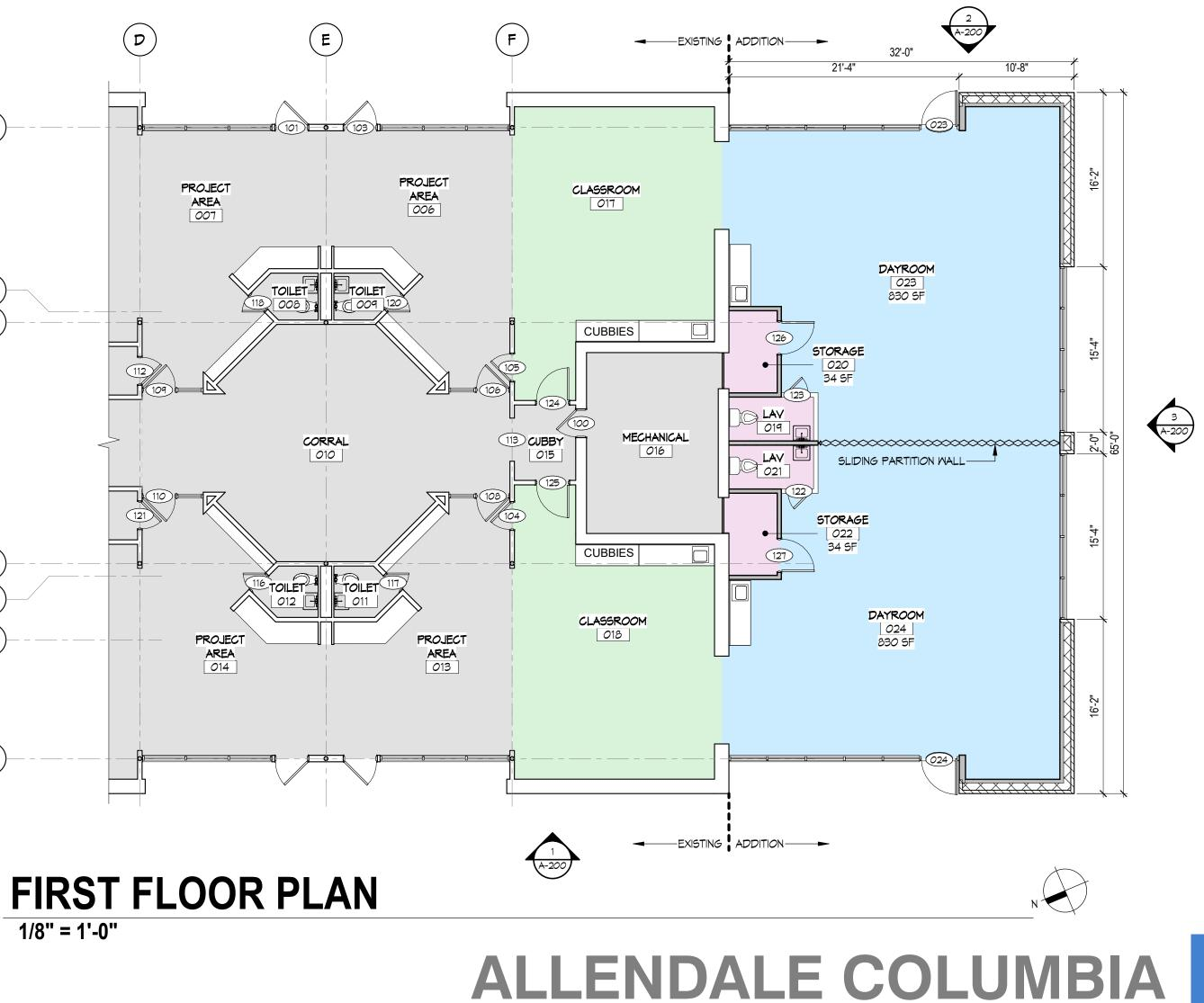



- 1 4" MODULAR BRICK VENEER TO MATCH EXISTING
- 2 MILLED FINISH ALUMINUM STOREFRONT SYSTEM WITH 1" INSULATED GLASS.
- 3 ALUMINUM COPING TO MATCH EXISTING
- 4 VINYL SIDING TO MATCH EXISTING



# **VIEW FROM SOCCER PITCH**









EXISTING VIEW FROM SOCCER PITCH

PIKE CONSTRUCTION





# **Town of Pittsford**

Department of Public Works 11 South Main Street Pittsford, New York 14534

Permit # S21-000007

Phone: 585-248-6250 FAX: 585-248-6262

### FAX: 585-248-6262 DESIGN REVIEW AND HISTORIC PRESERVATION BOARD REFERRAL OF APPLICATION

Property Address: 806 Linden Avenue ROCHESTER, NY 14625 Tax ID Number: 138.15-1-11.12 Zoning District: LI Light Industrial Owner: Pavia Woodlawn, LLC Applicant: Skylight Signs

## **Application Type:**

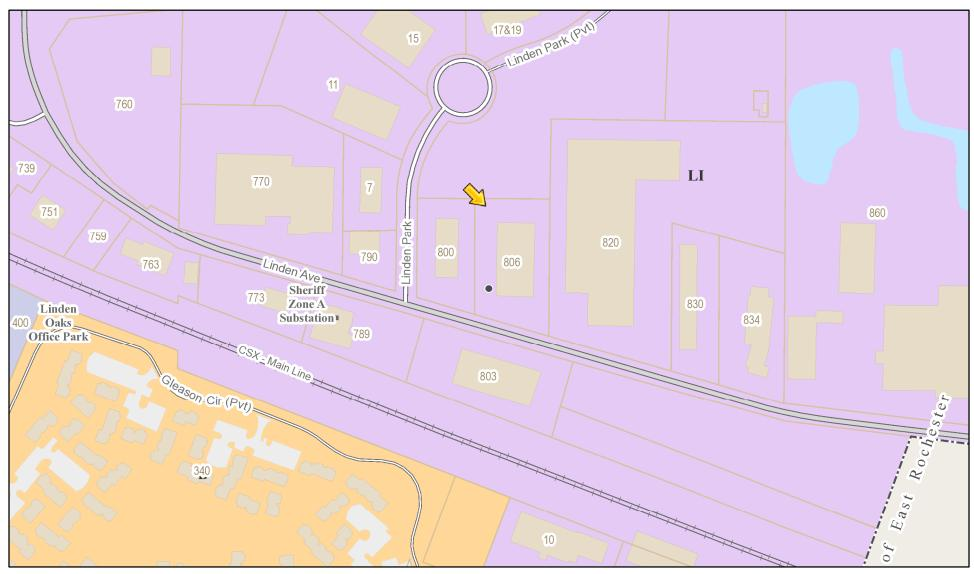
- Residential Design Review §185-205 (B)
- Commercial Design Review §185-205 (B)
- Signage
- §185-205 (C)
- Certificate of Appropriateness §185-197
- Landmark Designation
- §185-195 (2)
- Informal Review

- Build to Line Adjustment §185-17 (B) (2)
- Building Height Above 30 Feet §185-17 (M)
- Corner Lot Orientation
- §185-17 (K) (3)
- Flag Lot Building Line Location §185-17 (L) (1) (c)
- Undeveloped Flag Lot Requirements §185-17 (L) (2)


**Project Description:** Applicant has requested design review for the addition of two business identification signs. The building sign will be approximately 99 square feet and the sign at the road will be 8 square feet. Both signs meet zoning and will identify the business "John Betlem Heating & Cooling Inc."

Meeting Date: June 24, 2021

# **RN** Residential Neighborhood Zoning



Printed June 17, 2021




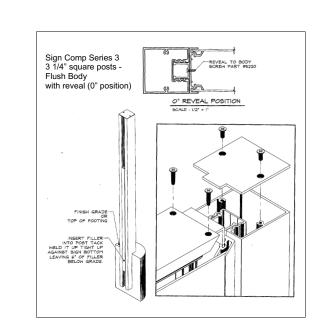
Town of Pittsford GIS

The information depicted on this map is representational and should be used for general reference purposes only. No warranties, expressed or implied, are provided for the data or its use or interpretation.









Type of sign/s Building Sign Date 6/07/21 Customer Name John Betlem Address 806 Linden Ave. Sign Location This original, conceptual, and or shop drawing has been created by SKYLIGHT SIGNS INC. It is submitted for use within the above stated organization ONLY and/or other parties necessary to make signage decisions. This drawing is not to be shown, e-mailed or transmitted in anyway to anyone outside of your organization, nor is it to used, reproduced or exhibited in any way, without expressed written consent. This custom artwork is for representational purposes only. Colors will not exactly match the paint or materials to be used. ALL ELECTRICAL SIGNS **REQUIRE 120V ELECTRIC.** UNLESS OTHERWISE STATED **skylight** signs inc. 60 Industrial Park Circle Rochester NY 14624

Color: shown: Intense blue Pantone 300

# Description:

(1) Sign Comp Series 3 Extruded Aluminum, Bleed body post & panel sign.

Sign posts, panels & frame to be painted finish. Copy to be vinyl applied and digital print Colors: White posts, White Panel. I have reviewed this drawing and accept it as shown. Any changes made to this drawing at any time will affect the contract price. Any and all changes to this drawing must be accompanied by written explanation and approved by both parties prior to production.

Phone 585 594-2500

Fax 585 594-2525

Customer Signature:

Date:

Landlord Signature:

Date: